State of Connecticut Official Ballot

Andover, Connecticut


State Election

November 6, 2012

Congressional District 2 Senatorial District 4 Assembly District 55

Be sure to read the instructions on the reverse side of this ballot, it will help you in voting.

N						
OFFICE	1	2	3	4	5	6
PARTY	Presidential Electors for	United States Senator	Representative in Congress	State Senator	State Representative	Registrar of Voters
¥ REPUBLICAN	1 A	2A	3A	4 A	5 A	6A
	Romney and Ryan	Linda E. McMahon	Paul M. Formica	Cheri Ann Pelletier	Pamela Z. Sawyer	Catherine A. Palazzi
DEMOCRATIC		○ 2B	○ 3B	☐ 4B	─ 5B	6B
	Obama and Biden	Christopher S. Murphy	Joe Courtney	Steve Cassano	Richard Marzi	Catherine Magaldi Lewis
WORKING FAMILIES	1C	2C	3C	4C	5C	6C
		Christopher S. Murphy	Joe Courtney	Steve Cassano		
INDEPENDENT	0 1D	2D	3D	4D	5D	6D
	Anderson and Rodriguez	Linda E. McMahon		Cheri Ann Pelletier		
GREEN	1E	2E	3E	4E	5E	6E
			Colin D. Bennett			
	1F	2F	3F	4F	5F	6F
LIBERTARIAN	Johnson and Gray	Paul Passarelli	Daniel J. Reale			
PETITIONING CANDIDATE	1G	2G	3G	4G	5G	6G Marie R. Burbank
	<u> </u>	2Н	ЗН	○ 4H	<u> </u>	6H



HOW TO USE THIS BALLOT

CAUTION: This ballot may consist of more than one sheet.

I. TO MARK THIS BALLOT. Make a clear, bold mark in each appropriate oval as shown. Use a black or blue pen or pencil.

Vote for candidates individually. Do not mark the party names in any way.


II. TO VOTE FOR CANDIDATES. In most cases, only one mark or writein vote is allowable in each column (that is, for each office).

A. TO VOTE FOR CANDIDATES ON THE BALLOT.

Mark the oval left of the name of each candidate for whom you wish to vote.


Example of Vote for Candidates								
PARTY	OFFICE	1 TITLE of (OFFICE	TITLE	2 of OFFICE			
NAME C	of Party	NAME of CA		NAME of	2A CANDIDATE			
NAME OF PARTY		1B NAME of CANDIDATE		2B NAME of CANDIDATE				

In the case of an office for which you may vote for two or more candidates, you may mark your ballot for the proper number of candidates anywhere in that group even though one may be directly below the other.



B. TO WRITE IN A VOTE for a registered write-in candidate for a particular office, use the write-in row spaces provided for this purpose. The space you use for writing in a person's name as a candidate must be directly below the column headed with the title of the office to which you wish this person elected. It will have the same number as shown in the column-heading for that office. See example in III below.

III. TO VOTE ON THE QUESTIONS. Mark the YES or NO oval left of your choice for each question on which you wish to vote.



ABSENTEE VOTING INSTRUCTIONS ONLY

NOTE: After filling out this ballot (A), fold it and INSERT THE BALLOT IN THE INNER ENVELOPE (B). SEAL THE ENVELOPE. This envelope carries a statement which you must sign and which is subject to the penalties of false statement in absentee balloting provided by state law.

See further instructions on Inner Envelope (B) and in the enclosed "Instructions for Absentee Voting."