## **Healthy Food Certification Participation for School Year 2019-20**

School districts that choose to implement the healthy food option of Healthy Food Certification (HFC) under Section 10-215f of the Connecticut General Statutes must follow the Connecticut Nutrition Standards for all foods sold to students separately from reimbursable school meals. For school year 2019-20, 180 of the 193 eligible districts and schools (93.3 percent) are implementing the healthy food option of HFC. Eligible districts for HFC are public schools that participate in the U.S. Department of Agriculture's (USDA) National School Lunch Program (NSLP). Public schools include public school districts, the Connecticut Technical High School System, charter schools, interdistrict magnet schools, endowed academies, and regional educational service centers.

HFC districts that are new to HFC or have returned to HFC for school year 2019-20 are indicated in **bold**. Schools that participate in the NSLP through an interschool agreement with another school district may choose to implement the healthy food option of HFC if the sponsoring school district implements HFC. These schools are indicated under "Interschool Agreements" on page 3, with the sponsoring district indicated in parentheses.

School districts not listed have either chosen not to implement HFC or are ineligible for HFC. For more information, see the Connecticut State Department of Education's (CSDE) Map of Connecticut School Districts Participating in HFC.

#### **Public School Districts**

		1) 11	C 1 1
1. <i>f</i>	\nsonia	Public	Schools

- 2. Ashford Public Schools
- 3. Avon Public Schools
- 4. Barkhamsted Public Schools
- 5. Berlin Public Schools
- 6. Bethany Public Schools
- 7. Bethel Public Schools
- 8. Bloomfield Public Schools
- 9. Bolton Public Schools
- 10. Bozrah Public Schools
- 11. Branford Public Schools
- 12. Bridgeport Public Schools
- 13. Bristol Public Schools
- 14. Brookfield Public Schools
- 15. Brooklyn Public Schools
- 16. Canterbury Public Schools
- 17. Canton Public Schools
- 18. Chaplin Public Schools
- 19. Cheshire Public Schools
- 20. Chester Public Schools
- 21. Clinton Public Schools

- 22. Colchester Public Schools
- 23. Colebrook Public Schools
- 24. Coventry Public Schools
- 25. Cromwell Public Schools
- 26. Danbury Public Schools
- 27. Deep River Public Schools
- 28. Derby Public Schools
- 29. East Haddam Public Schools
- 30. East Hampton Public Schools
- 31. East Hartford Public Schools
- 32. East Haven Public Schools
- 33. East Lyme Public Schools
- 34. East Windsor Public Schools
- 35. Ellington Public Schools
- 36. Essex Public Schools
- 37. Fairfield Public Schools
- 38. Farmington Public Schools
- 39. Franklin Public Schools
- 40. Glastonbury Public Schools
- 41. Granby Public Schools
- 42. Griswold Public Schools

#### **Public School Districts, continued**

- 43. Groton Public Schools
- 44. Guilford Public Schools
- 45. Hamden Public Schools
- 46. Hartford Public Schools
- 47. Hartland Public Schools
- 48. Hebron Public Schools
- 49. Kent Center School
- 50. Killingly Public Schools
- 51. Lebanon Public Schools
- 52. Ledyard Public Schools
- 53. Lisbon Public Schools
- 54. Litchfield Public Schools
- 55. Manchester Public Schools
- 56. Mansfield Public Schools
- 57. Marlborough Public Schools
- 58. Meriden Public Schools
- 59. Middletown Public Schools
- 60. Milford Public Schools
- 61. Montville Public Schools
- 62. Naugatuck Public Schools
- 63. New Britain Public Schools
- 64. New Hartford Public Schools
- 65. New Haven Public Schools
- 66. Newington Public Schools
- 67. New London Public Schools
- 68. New Milford Public Schools
- 69. Norfolk Public Schools
- 70. North Branford Public Schools
- 71. North Canaan Public Schools
- 72. North Haven Public Schools
- 73. North Stonington Lunch
- 74. Norwalk Public Schools
- 75. Norwich Public Schools
- 76. Old Saybrook Public Schools
- 77. Orange Public Schools
- 78. Oxford Public Schools
- 79. Plainfield Public Schools
- 80. Plainville Community Schools
- 81. Plymouth Public Schools
- 82. Portland Public Schools

- 83. Preston Public Schools
- 84. Putnam Public Schools
- 85. Rocky Hill Public Schools
- 86. Salem Public Schools
- 87. Salisbury Public Schools
- 88. Seymour Public Schools
- 89. Sharon Center School
- 90. Shelton Public Schools
- 91. Simsbury Public Schools
- 92. Southington Public Schools
- 93. South Windsor Public Schools
- 94. Sprague Public Schools
- 95. Stafford Public Schools
- 96. Stamford Public Schools
- 97. Stonington Public Schools
- 98. Stratford Public Schools
- 99. Suffield Public Schools
- 100. Thomaston Public Schools
- 101. Thompson Public Schools
- 102. Tolland Public Schools
- 103. Torrington Public Schools
- 104. Trumbull Public Schools
- 105. Vernon Public Schools
- 106. Voluntown Public Schools
- 107. Wallingford Public Schools
- 108. Waterbury Public Schools
- 109. Waterford Public Schools
- 110. Watertown Public Schools
- 111. Westbrook Public Schools
- 112. West Hartford Public Schools
- 113. West Haven Public Schools
- 114. Wethersfield Public Schools
- 115. Willington Public Schools
- 116. Winchester Public Schools
- 117. Windham Public Schools
- 118. Windsor Public Schools
- 119. Windsor Locks Public Schools
- 120. Wolcott Public Schools
- 121. Woodbridge Public Schools
- 122. Woodstock Public Schools

#### **Public School Districts, continued**

- 123. Regional District #1
- 124. Regional District #4
- 125. Regional District #5
- 126. Regional District #7
- 127. Regional District #8
- 128. Regional District #9
- 129. Regional District #10

- 130. Regional District #13
- 131. Regional District #14
- 132. Regional District #15
- 133. Regional District #16
- 134. Regional District #17
- 135. Regional District #18

# Magnet Schools, Charter Schools, and Regional Education Service Centers (RESCs)

- 136. ACES
- 137. Achievement First Bridgeport Academy, Inc.
- 138. Amistad Academy
- 139. Brass City Charter School
- 140. Capital Preparatory Harbor School, Inc.
- 141. Common Ground High School
- 142. CREC
- 143. EASTCONN
- 144. EdAdvance (formerly Education Connection)

- 145. Elm City College Preparatory School
- 146. Great Oaks Charter School
- 147. Highville Charter School, Inc.
- 148. Integrated Day Charter School
- 149. LEARN
- 150. Park City Prep Charter School, Inc.
- 151. Stamford Academy
- 152. The Bridge Academy

## **Interschool Agreements**

(Sponsoring district is listed in parentheses)

- 153. ACES Thomas Edison Middle Magnet (Meriden Public Schools)
- 154. Achievement First (Hartford Public Schools)
- 155. Andover Elementary School (Coventry Public Schools)
- 156. CES Cooperative Educational Services (Bridgeport Public Schools)
- 157. CES Six to Six Magnet School (Bridgeport Public Schools)
- 158. CES Special Education Center (Bridgeport Public Schools)
- 159. Columbia Horace Porter School (EASTCONN)

- 160. CREC Academy of Aerospace & Engineering (Windsor Public Schools)
- 161. CREC Academy of Science and Innovation (New Britain Public Schools)
- 162. CREC Discovery Academy (Wethersfield Public Schools)
- 163. CREC Glastonbury/East Hartford Magnet School(Glastonbury Public Schools)
- 164. CREC Learning Corridor Montessori Magnet (Hartford Public Schools)
- 165. CREC Museum Academy (Bloomfield Public Schools)

#### Interschool Agreements, continued

(Sponsoring district is listed in parentheses)

- 166. CREC Soundbridge (Wethersfield Public Schools)
- 167. CREC Academy of Aerospace & Engineering (Rocky Hill Public Schools)
- 168. CREC Two Rivers Magnet Middle School (East Hartford Public Schools)
- 169. Explorations Charter School (EdAdvance)
- 170. **Hampton Elementary School** (EASTCONN)
- 171. Jumoke Academy Charter (Hartford Public Schools)
- 172. Odyssey Community School (Manchester Public Schools)

- 173. **Pomfret Community School** (EASTCONN)
- 174. Regional District #6 (EdAdvance)
- 175. Regional District #11 (Chaplin Elementary School)
- 176. Regional District #19: Edwin O.Smith High School(Mansfield Public Schools)
- 177. **Scotland Elementary School** (EASTCONN)
- 178. Side by Side Community Charter (Norwalk Public Schools)
- 179. **Sterling Community School** (EASTCONN)
- 180. The Learning Center at East Hampton High School (East Hampton Public Schools)

#### **Changes in Participating Districts**

Of the 178 districts that chose to implement the healthy food option of HFC in school year 2018-19, 174 (97.8 percent) recertified for school year 2019-20. Two districts did not recertify (New Fairfield Public Schools and Interdistrict School for Arts and Communication) and two schools missed the July 1 submission deadline for HFC schools under interschool agreements (Booker T. Washington (New Haven Public Schools) and Stamford School for Excellence (Stamford Public Schools).

The six districts and schools listed below chose to implement the healthy food option of HFC for the first time in school year 2019-20.

- East Haddam Public Schools
- Explorations Charter School (EdAdvance)
- Great Oaks Charter School
- Odyssey Community School (Manchester Public Schools)
- Regional District #19: Edwin O. Smith High School (Mansfield Public Schools)
- Sharon Center School

The five schools listed below returned to HFC in school year 2019-20.

- Columbia Horace Porter School (EASTCONN)
- Hampton Elementary School (EASTCONN)
- Pomfret Community School (EASTCONN)

- Scotland Elementary School (EASTCONN)
- Sterling Community School (EASTCONN)

### Changes in Statewide HFC Eligibility and Participation

From 2018-19 to 2019-20, the number of districts that were eligible for HFC decreased from 197 to 193 districts, while the number of districts choosing to participate in the healthy food option of HFC increased from 178 to 180 districts (see figure 1).

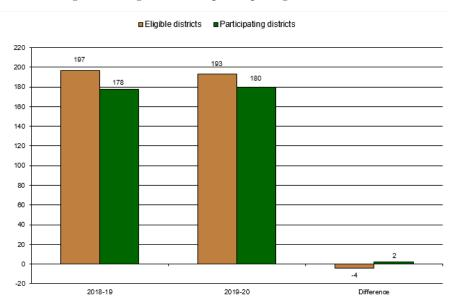


Figure 1. Eligible versus participating HFC districts

HFC participation increased from 90.4 percent in school year 2018-19 to 93.3 percent in school year 2019-20, which is a change of 3.2 percent (see figure 2).

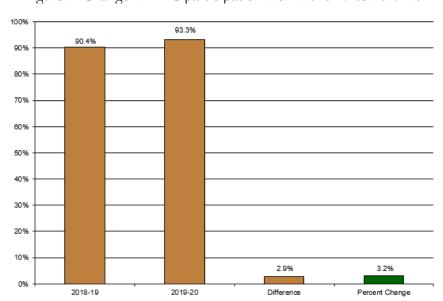


Figure 2. Change in HFC participation from 2018-19 to 2019-20

The HFC participation rate is 93.3 percent for school year 2019-20. This is the highest HFC participation rate since HFC began. Figure 3 shows HFC participation rates since the first year of implementation (school year 2006-07). Figure 4 shows the percentage of change in the HFC participation rates since the first year of implementation.

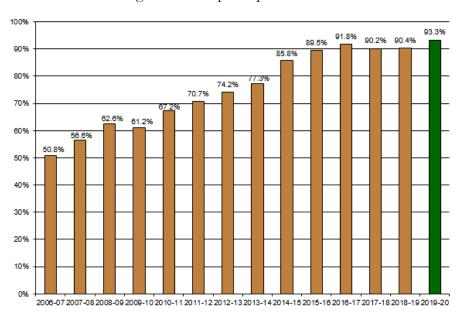
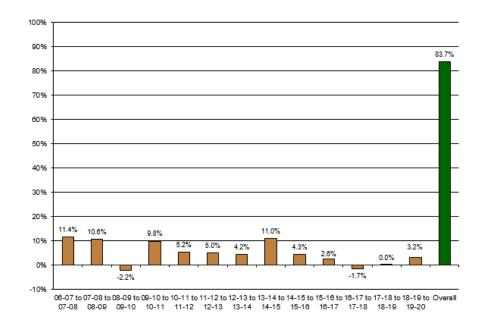


Figure 3. HFC participation to date



#### Resources

Complying with Healthy Food Certification Presentation (CSDE):

https://portal.ct.gov/-/media/SDE/Nutrition/HFC/HFCPresentationComplying.pdf

Connecticut Nutrition Standards (CSDE webpage):

https://portal.ct.gov/SDE/Nutrition/Connecticut-Nutrition-Standards

Data on Participation in HFC for School Year 2019-20 (CSDE):

https://portal.ct.gov/-/media/SDE/Nutrition/HFC/Data/HFCdata.pdf

Healthy Food Certification (CSDE webpage):

https://portal.ct.gov/SDE/Nutrition/Healthy-Food-Certification

List of Acceptable Foods and Beverages (CSDE webpage):

https://portal.ct.gov/SDE/Nutrition/List-of-Acceptable-Foods-and-Beverages

Map of Connecticut School Districts Participating in HFC (CSDE):

https://portal.ct.gov/-/media/SDE/Nutrition/HFC/Data/HFCmap.pdf

Questions and Answers on Connecticut Statutes for School Foods and Beverages (CSDE):

https://portal.ct.gov/-/media/SDE/Nutrition/HFC/CTStatutesQA.pdf

Resources for Healthy Foods and Beverages in Schools (CSDE):

https://portal.ct.gov/-/media/SDE/Nutrition/HFC/ResourcesHealthyFB.pdf



For more information, visit the Connecticut State Department of Education's (CSDE) Healthy Food Certification webpage or contact Susan S. Fiore, M.S., R.D., Nutrition Education Coordinator, at 860-807-2075 or susan.fiore@ct.gov, Connecticut State Department of Education, Bureau of Health/Nutrition, Family Services and Adult Education, 450 Columbus Boulevard, Suite 504, Hartford, CT 06103-1841.

This handout is available at https://portal.ct.gov/-/media/SDE/Nutrition/HFC/Data/HFCschools.pdf.

The Connecticut State Department of Education is committed to a policy of equal opportunity/affirmative action for all qualified persons. The Connecticut Department of Education does not discriminate in any employment practice, education program, or educational activity on the basis of age, ancestry, color, criminal record (in state employment and licensing), gender identity or expression, genetic information, intellectual disability, learning disability, marital status, mental disability (past or present), national origin, physical disability (including blindness), race, religious creed, retaliation for previously opposed discrimination or coercion, sex (pregnancy or sexual harassment), sexual orientation, veteran status or workplace hazards to reproductive systems, unless there is a bona fide occupational qualification excluding persons in any of the aforementioned protected classes.

Inquiries regarding the Connecticut State Department of Education's nondiscrimination policies should be directed to: Levy Gillespie, Equal Employment Opportunity Director/Americans with Disabilities Coordinator (ADA), Connecticut State Department of Education, 450 Columbus Boulevard, Suite 607, Hartford, CT 06103, 860-807-2071, levy.gillespie@ct.gov.