# WINCHESTER PUBLIC SCHOOLS Winchester, Connecticut

# System for Educator Evaluation and Development

May 2015

# WINCHESTER BOARD OF EDUCATION

Susan Hoffnagle, Chairman
Christine Royer, Secretary
Richard Dutton, MD
Brian Shaughnessy
Rista Malanca
MaryEllen Valyo
Theresa Staryzk
Raymond Rabago

# SUPERINTENDENT OF SCHOOLS

Anne Watson

# 2014-2014 TEACHER EVALUATION PLAN COMMITTEE

Name	Title	Organization Represented
Ania Czajkowski, Chair	Director of Pupil Services	Administrator
Lynn Attella	Fourth Grade Teacher President	Hinsdale School Winchester Education Association
Mary Dimauro	Special Education Teacher Vice-President	Pearson School Winchester Education Association
Susan Goodenough	Literacy Coach	Batcheller School
Sandra Defeo	Sixth Grade Teacher	Pearson School
Tamra Weeks	Special Education Teacher	The Gilbert School
Juliana Prignano	Reading Teacher	Pearson School
Debra Grainsky	Principal/Director of Curriculum	Hinsdale School Administrator
Anne Watson	Superintendent of Schools	Winchester Public Schools

# 2014-2015 REVIEW COMMITTEE

Name	Title	Organization Represented
Julie Prignano	Literacy Coach	Pearson School
Heather Riera	Second Grade Teacher	Hinsdale School
Barbara Silverio	Principal	Pearson School
Anne Watson	Superintendant of Schools	Winchester Public Schools

# **TABLE OF CONTENTS**

TEACHER EVALUATION AND DEVELOPMENT MODEL	5
Purpose and Rationale of the Evaluation System	5
Core Design Principles	5
TEACHER EVALUATION SYSTEM	7
Evaluation and Support System Overview	7
Teacher Evaluation Process and Timeline	8
Primary and Complementary Evaluators	11
Ensuring Fairness and Accuracy: Evaluator Training, Monitoring and Auditing	11
SUPPORT AND DEVELOPMENT	13
Evaluation-Based Professional Learning	13
Improvement and Remediation Plans	13
Career Development and Growth	13
TEACHER PRACTICE RELATED INDICATORS	14
Category #1: Teacher Performance and Practice (40%)	14
Category #2: Parent Feedback (10%)	21
STUDENT OUTCOMES RELATED INDICATORS	23
Category #3: Student Growth and Development (45%)	23
Category #4: Whole-School Student Learning Indicator and/or Student Feedback (5%)	30
SUMMATIVE TEACHER EVALUATION SCORING	34
Definition of Effectiveness and Ineffectiveness	37
Dispute-Resolution Process	37
Appendix A: Key Terms	39
Appendix B: Connecticut Common Core of Teaching (Foundational Skills)	45
Appendix C: Template for Setting SMART Goals	45

#### TEACHER EVALUATION AND DEVELOPMENT MODEL

# **Purpose and Rationale of the Evaluation System**

When teachers succeed, students succeed. Research has proven that no school-level factor matters more to students' success than high-quality teachers. To support our teachers, we need to clearly define excellent practice and results; give accurate, useful information about teachers' strengths and development areas; and provide opportunities for growth and recognition. However, our current evaluation systems often fail to do these things in a meaningful way. Connecticut's new guidelines for educator evaluation strive to change that and to treat our teachers like the hard-working professionals they are. The purpose of the new evaluation model is to fairly and accurately evaluate teacher performance and to help each teacher strengthen his/her practice to improve student learning.

# **Core Design Principles**

The following principles guided the design of this teacher evaluation model, developed in partnership with Education First.

• Consider multiple, standards-based measures of performance

An evaluation system that uses multiple sources of information and evidence results in a fair, accurate and comprehensive picture of a teacher's performance. The new model defines four categories of teacher effectiveness: student learning (45%), teacher performance and practice (40%), parent feedback (10%) and school-wide student learning or student feedback (5%). These categories are grounded in research-based, national standards: the Common Core State Standards, as well as Connecticut's standards: The Connecticut Common Core of Teaching (CCT); the Connecticut Framework K-12 Curricular Goals and Standards; the CMT/CAPT Assessments<sup>1</sup>; and locally-developed curriculum standards. Starting in 2014 the Smarter Balance Assessment shall replace the CMT/CAPT.

• Promote both professional judgment and consistency

Assessing a teacher's professional practice requires evaluators to constantly use their professional judgment. No rubric or formula, however detailed, can capture all of the nuances in how teachers interact with students, and synthesizing multiple sources of information into performance ratings is inherently more complex than checklists or numerical averages. At the same time, teachers' ratings should depend on their performance, not on their evaluators' biases. Accordingly, the model aims to minimize the variance between school leaders' evaluations of classroom practice and support fairness and consistency within and across schools.

<sup>1</sup>Connecticut Mastery Test (CMT): The CMT is the standard assessment administered to students in Grades 3 through 8. Students are assessed in the content areas of reading, mathematics and writing in each of these grades and science in grades 5 and 8. Connecticut Academic Performance Test (CAPT): The CAPT is the standard assessment administered to students in Grade 10. Students are assessed in the content areas of reading, mathematics, writing and science.

• Encourage aligned professional development, coaching and feedback to support teacher growth

Novice and veteran teachers alike deserve detailed, constructive feedback and professional development, tailored to the individual needs of their classrooms and students. This plan promotes a shared language of excellence to which professional development, coaching and feedback can align to improve practice.

#### • Ensure feasibility of implementation

Launching this new model will require hard work. Throughout each district, educators will need to develop new skills and to think differently about how they manage and prioritize their time and resources. The model aims to balance high expectations with flexibility for the time and capacity considerations in our district.

#### TEACHER EVALUATION SYSTEM

# **Evaluation and Support System Overview**

The evaluation and support system consists of multiple measures to paint an accurate and comprehensive picture of teacher performance. All teachers will be evaluated in four categories, grouped in two major focus areas: Teacher Practice and Student Outcomes.

- 1. Teacher Practice Related Indicators: An evaluation of the core instructional practices and skills that positively affect student learning. This focus area is comprised of two categories:
  - (a) **Observation of teacher performance and practice** (40%) as defined in the Connecticut Framework for Teacher Evaluation and Support, which articulates four domains and eighteen components of teacher practice
  - (b) Parent feedback (10%) on teacher practice through surveys such as Student Climate
- **2. Student Outcomes Related Indicators:** An evaluation of teachers' contribution to student academic progress, at the school and classroom level. There is also an option in this focus area to include student feedback. This focus area is comprised of two categories:
  - (a) **Student growth and development (45%)** as determined by the teacher's student learning objectives (SLOs)
  - (b) Whole-school measures of student learning as determined by aggregate student learning indicators

Scores from each of the four categories will be combined to produce a summative performance rating of Exemplary, Proficient, Developing or Below Standard. The performance levels are defined as:

**Exemplary** – Substantially exceeding indicators of performance

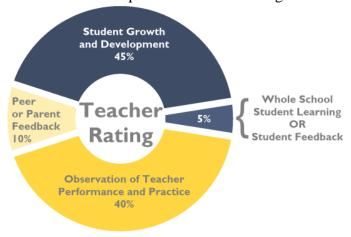
**Proficient** – Meeting indicators of performance

**Developing** – Meeting some indicators of performance but not others

Below Standard – Not meeting indicators of performance

#### **Teacher Evaluation Process and Timeline**

The annual evaluation process between a teacher and an evaluator (administrator) is anchored by three performance conversations at the beginning, middle and end of the year. The purpose of these conversations is to clarify expectations for the evaluation process, provide comprehensive feedback to each teacher on his/her performance, set development goals and identify development opportunities. These conversations are collaborative and require reflection and preparation by both the evaluator and the teacher in order to be productive and meaningful.





#### **Goal-Setting and Planning:**

Timeframe: Target is September 30th; must be completed by October 15th

- 1. Orientation on Process To begin the evaluation process, evaluators meet with teachers, in a group or individually, to discuss the evaluation process and their roles and responsibilities within it. In this meeting, they will discuss any school or district priorities that should be reflected in teacher practice goals and student learning objectives (SLOs), and they will commit to set time aside for the types of collaboration required by the evaluation process.
- 2. Teacher Reflection and Goal-Setting The teacher examines student data, prior year evaluation and survey results and the Connecticut Framework for Teacher Evaluation and Support to draft a proposed performance and practice goal(s), a parent feedback goal, and

- student learning objectives (SLOs) for the school year. The teacher may collaborate in grade-level or subject-matter teams to support the goal-setting process.
- 3. Goal-Setting Conference The evaluator and teacher meet to discuss the teacher's proposed goals and objectives in order to arrive at mutual agreement about them. The teacher collects evidence about his/her practice and the evaluator collects evidence about the teacher's practice to support the review. The evaluator may request revisions to the proposed goals and objectives if they do not meet approval criteria.

#### Mid-Year Check-In:

Timeframe: January 1st to February 28th

- 1. Reflection and Preparation The teacher and evaluator collect and reflect on evidence to date about the teacher's practice and student learning in preparation for the check-in.
- 2. Mid-Year Conference The evaluator and teacher complete at least one mid-year checkin conference during which they review progress on teacher practice goals, student learning objectives (SLOs) and performance on each to date. The mid-year conference is an important point in the year for addressing concerns and reviewing results for the first half of the year. Evaluators can deliver mid-year formative information on components of the evaluation framework for which evidence has been gathered and analyzed. If needed, teachers and evaluators can mutually agree to revisions on the strategies or approaches used and/or mid-year adjustment of SLOs to accommodate changes (e.g., student populations, assignment). They also discuss actions that the teacher can take and supports the evaluator can provide to promote teacher growth in his/her development areas.

#### End-of-Year Summative Review:

Timeframe: May 15th to June 30th; must be completed by **June 30** 

- 1. Teacher Self-Assessment The teacher reviews all information and data collected during the year and completes a self-assessment for review by the evaluator. This self-assessment may focus specifically on the areas for development established in the goal-setting conference.
- 2. Scoring The evaluator reviews submitted evidence, self-assessments and observation data to generate category and focus area ratings. The category ratings generate the final, summative rating. After all data, including state test data, are available, the evaluator may adjust the summative rating if the state test data change the student-related indicators significantly to change the final rating. Such revisions should take place as soon as state test data are available and before September 15.
- 3. End-of-Year Conference The evaluator and the teacher meet to discuss all evidence collected to date and to discuss category ratings. Following the conference, the evaluator

end of the so	mmative rating shool year and	before June	30.		

# **Primary and Complementary Evaluators**

The primary evaluator for most teachers will be the school principal or assistant principal or district administrator, who will be responsible for the overall evaluation process, including assigning summative ratings. Complementary evaluators may be used to assist the primary evaluator. Complementary evaluators are certified teachers, although they may also have administrative certification. They may have specific content knowledge, such as department heads or curriculum coordinators. Complementary evaluators should be trained as evaluators in order to be authorized to serve in this role.

Complementary evaluators may assist primary evaluators by conducting observations, collecting additional evidence, reviewing student learning objectives (SLOs) and providing additional feedback. A complementary evaluator should share his/her feedback with the primary evaluator as it is collected and shared with teachers.

Primary evaluators will have sole responsibility for assigning final summative ratings and must achieve proficiency on the training modules provided.

# Ensuring Fairness and Accuracy: Evaluator Training, Monitoring and Auditing

All evaluators, including complementary observers, are required to complete extensive training on the SEED evaluation and support model. The purpose of training is to provide educators who evaluate instruction with the tools that will result in evidence based classroom observation; professional learning opportunities tied to evaluation feedback and improved student performance. The CSDE will provide districts with training opportunities to support district administrators, evaluators and teachers in implementing the model across their schools. Districts can adapt and build on these tools to provide comprehensive training and support to their schools and to ensure that evaluators are proficient in conducting teacher evaluations.

Winchester Schools Administrators have adopted the SEED model and are expected to engage in the CSDE sponsored one day training. This comprehensive training will give evaluators the opportunity to:

- Understand the nature of learning for students and educators and its relation to the priorities of the CCT Rubric for Effective Teaching 2015;
- Establish a common language that promotes professionalism and a culture for learning through the lens of the *CCT Rubric for Effective Teacher 2015*;
- Understand how coaching conversations support growth-producing feedback;
- Establish inter-rater reliability through calibrations of observer interpretations of evidence and judgments of teaching practice; and
- Collaborate with colleagues to deepen understanding of the content.

# Participants in the training will have opportunities to interact with colleagues and engage in practice and proficiency exercises to:

- Deepen understanding of the evaluation criteria;
- Define proficient teaching;
- Collect, sort and analyze evidence across a continuum of performance;
- Engage in professional conversations and coaching scenarios; and
- Determine a final summative rating across multiple indicators.

Completion of the multi-day training and demonstration of proficiency using established criteria enable evaluators to begin to engage in the evaluation and support process.

PLEASE NOTE: School districts who have a locally-developed evaluation and support plan can also choose to participate in the CSDE sponsored training opportunities for evaluators, however, if training opportunities are internally developed or contracted with a reputable vendor, the following are points for consideration:

#### **Points for District Consideration**

- Development or selection of an evaluation framework/rubric to measure and provide feedback on teacher performance and practice
- Identification of criteria for demonstrating proficiency as an evaluator
- Provision of ongoing calibration activities
- Determination of training and frequency for proficiency status renewal

At the request of a district or employee, the CSDE or a thirdparty entity approved by the CSDE will audit the evaluation components that are combined to determine an individual's summative rating in the event that such components are significantly dissimilar (i.e., include both exemplary and below standard ratings) ratings in different components. In these cases, the CSDE or a thirdparty entity will determine a final summative rating. Additionally, there is an annual audit of evaluations. "The CSDE or a third-party designated by the CSDE will audit ratings of exemplary and below standard ratings by selecting ten districts at random annually and reviewing evaluation evidence files for a minimum of two educators rated exemplary and two educators rated below standard in those districts selected at random, including at least one classroom teacher rated exemplary and at least one teacher rated below standard per district selected." Connecticut Guidelines for Educator Evaluation 2.8 (3)

#### SUPPORT AND DEVELOPMENT

As a standalone, evaluation cannot hope to improve teaching practice and student learning. However, when paired with effective, relevant and timely support, the evaluation process has the potential to help move teachers along the path to exemplary practice.

# **Evaluation-Based Professional Learning**

In any sector, people learn and grow by honestly co-assessing current performance, setting clear goals for future performance, and outlining the supports they need to close the gap. In this plan, every teacher will be identifying his or her professional learning needs in mutual agreement between the teacher and his/her evaluator. This process serves as the foundation for ongoing conversations about the teacher's practice and impact on student outcomes. The professional learning opportunities identified for each teacher should be based on the individual strengths and needs that are identified through the evaluation process. The process may also reveal areas of common need among teachers, which can then be targeted with school-wide professional development opportunities.

## **Improvement and Remediation Plans**

If a teacher's performance is rated as *developing* or *below standard*, it signals the need for the administrator to create an individual teacher improvement and remediation plan. The improvement and remediation plan should be developed in consultation with the teacher and his/her exclusive bargaining representative. Improvement and remediation plans must:

- identify resources, support and other strategies to be provided to address documented deficiencies;
- indicate a timeline for implementing such resources, support and other strategies, in the course of the same school year as the plan is issued; and
- include indicators of success including a summative rating of *proficient* or better at the conclusion of the improvement and remediation plan.

# **Career Development and Growth**

Rewarding exemplary performance identified through the evaluation process with opportunities for career development and professional growth is a critical step in both building confidence in the evaluation system itself and in building the capacity of all teachers.

Examples of such opportunities include, but are not limited to: observation of peers; mentoring early-career teachers; participating in development of teacher improvement and remediation plans for peers whose performance is *developing* or *below standard*; leading Professional Learning Communities; differentiated career pathways; and focused professional development based on goals for continuous growth and development.

#### TEACHER PRACTICE RELATED INDICATORS

The Teacher Practice Related Indicators half of the teacher evaluation model evaluates the teacher's knowledge of a complex set of skills and competencies and how these are applied in a teacher's practice. It is comprised of two categories:

- Teacher Performance and Practice, which counts for 40%; and
- Parent Feedback, which counts for 10%.

These categories will be described in detail below.

# **Category #1: Teacher Performance and Practice (40%)**

The Teacher Performance and Practice category of the model is a comprehensive review of teaching practice against a rubric of practice, based on multiple observations. It comprises 40% of the summative rating. Following observations, evaluators provide teachers with specific feedback to identify teacher development needs and tailor support to those needs.

#### Teacher Practice Framework

A diverse group of Connecticut stakeholders reviewed the research and options for a framework of teaching practice and chose to adopt the Connecticut Common Core of Teaching (CCT) standards. The resulting rubric, The Standards for Educator Performance and Practice (see Appendix D), represents the most important skills and knowledge that teachers need to successfully educate each and every one of their students.

The Standards for Educator Performance and Practice is organized into six domains, each with 3-4 components:

#### **Domain 1: Content and Essential Skills**

Knowledge and performance related to "Content and Essential Skills" are documented in Domains 1-4

#### **Observation Process**

Research, such as the Gates Foundation's *Measures of Effective Teaching* study, has shown that multiple snapshots of practice conducted by multiple observers provide a more accurate picture of

teacher performance than one or two observations per year. These observations don't have to cover an entire lesson to be valid. Partial period observations can provide valuable information and save observers precious time.

Observations in and of themselves aren't useful to teachers – it's the feedback based on observations that helps teachers to reach their full potential. All teachers deserve the opportunity to grow and develop through observations and timely feedback. In fact, teacher surveys conducted nationally demonstrate that most teachers are eager for more observations and feedback that they can then incorporate into their practice throughout the year.

Therefore, in the teacher evaluation model:

- Teachers who receive and maintain an annual summative performance evaluation designation of proficient or exemplary (or the equivalent annual summative rating in a pre-existing district evaluation plan) during the 2012-13 or any subsequent school year and who are not first or second year teachers shall be evaluated with a minimum of one formal inclass observation no less frequently than once every three years, and three informal inclass observations conducted in accordance with Section 2.3(2)(b)(1) and 2.3(2)(b)(2) in all other years and shall complete one review of practice every year. See 2.0(c) for complete language.
  - o **Formal**: Scheduled observations or reviews of practice<sup>2</sup> that last at least 30 minutes and are followed by a post-observation conference, which includes both written and verbal feedback.
  - o **Informal**: Non-scheduled observations or reviews of practice that last at least 10 minutes and are followed by written and/or verbal feedback.
- All observations should be followed by feedback, either verbal (e.g., a post-conference, conversation in the hallway) or written (e.g., via email, comprehensive write-up, quick note in mailbox) or both, within two days of an observation.
- In order to capture an authentic view of practice and to promote a culture of openness and comfort with frequent observations and feedback, it's recommended that the majority of observations be unannounced.
- Districts and principals can use their discretion to decide the right number of observations for each teacher based on school and staff needs and in accordance with the Guidelines for Educator Evaluation. A summary of requirements are below:

Teacher Category	Guideline Requirements
Non-tenured Teachers	At least 3 formal in-class observations; 2 of which include a pre-
Year 1 and 2 Teachers	conference and all of which include a post-conference
Below Standard and	At least 3 formal in-class observations; 2of which include a pre-
Developing	conference and all of which must include a post-conference

Proficient and	Minimum of 1 formal in class observation no less frequently than once
Exemplary in Years 3	every 3 years and three informal in-class observations in the other years.
and beyond	There shall be one review of practice every year.

#### Pre-conferences and Post-Conferences

Pre-conferences are valuable for giving context for the lesson and information about the students to be observed and for setting expectations for the observation process. Pre-conferences are optional for observations except where noted in the requirements. A pre-conference can be held with a group of teachers, where appropriate.

<sup>&</sup>lt;sup>2</sup>Examples of non-classroom observations or reviews of practice include but are not limited to: observation of data team meetings, observations of coaching/mentoring other teachers, review of lesson plans or other teaching artifacts see page 14 for more detail.

Post-conferences provide a forum for reflecting on the observation against the Connecticut Standards for Educator Performance and Practice (a continuum Based on the Connecticut Common Core of Teaching) and for generating action steps that will lead to the teacher's improvement. A good postconference:

- begins with an opportunity for the teacher to share his/her self-assessment of the lesson observed:
- cites objective evidence to paint a clear picture for both the teacher and the evaluator about the teacher's successes, what improvements will be made, and where future observations
- involves written and verbal feedback from the evaluator; and
- occurs within two days of the observation.

Classroom observations provide the most evidence for domains 1 through 3 of the Connecticut Standards for Educator Performance and Practice, but both pre-and post-conferences provide the opportunity for discussion of all four domains, including practice outside of classroom instruction (e.g., lesson plans, reflections on teaching).

#### Non-Classroom Reviews of Practice

Because the new evaluation model aims to provide teachers with comprehensive feedback on their practice as defined by the six domains of the Connecticut Standards for Educator Performance and Practice, all interactions with teachers that are relevant to their instructional practice and professional conduct may contribute to their performance evaluations. These interactions may include, but are not limited to, reviews of lesson/unit plans and assessments, planning meetings, data team meetings, professional learning community meetings, call-logs or notes from parent-teacher meetings, observations of coaching/mentoring other teachers, and attendance records from professional development or school-based activities/events.

#### Feedback

The goal of feedback is to help teachers grow as educators and become more effective with each and every one of their students. With this in mind, evaluators should be clear and direct, presenting their comments in a way that is supportive and constructive. Feedback should include:

- specific evidence and ratings, where appropriate, on observed components of the Connecticut Standards for Educator Performance and Practice;
- prioritized commendations and recommendations for development actions;
- next steps and supports the teacher can pursue to improve his/her practice; and
- a timeframe for follow up.

Providing both verbal and written feedback after an observation is ideal, but school leaders are encouraged to discuss feedback preferences and norms with their staff.

#### Teacher Performance and Practice Goal-Setting

As described in the Evaluation Process and Timeline section, teachers develop one to two practice and performance goals that are aligned to the Connecticut Standards for Educator Performance and Practice. These goals provide a focus for the observations and feedback conversations.

At the start of the year, each teacher will work with his or her evaluator to develop their practice and performance goal(s) through mutual agreement. All goals should have a clear link to student achievement and should move the teachers towards *proficient* or *exemplary* on Connecticut Standards for Educator Performance and Practice. Schools may decide to create a school-wide goal aligned to a particular component (e.g., 3b: Using Questioning and Discussion Techniques) that all teachers will include as one of their goals.

Goals should be SMART:

S=Specific and Strategic

M=Measurable

A=Aligned and Attainable

R=Results-Oriented

T=Time-Bound

# SMART Goal Example for Teacher Performance and Practice (40%):

By June 2016, I will use higher-order thinking questioning and discussion techniques to actively engage at least 85% of my students in discussions that promote understanding of content, interaction among students and opportunities to extend thinking.

Additional information on SMART goals can be found in Appendix C: Template for Setting SMART Goals. Progress towards goals and action steps for achieving progress should be referenced in feedback conversations following observations throughout the year. Goals and action steps should be formally discussed during the Mid-Year Conference and the End-of-Year Conference. Although performance and practice goals are not explicitly rated as part of the Teacher Performance and Practice category, progress on goals will be reflected in the scoring of Teacher Performance and Practice evidence.

#### Teacher Performance and Practice Scoring

#### **Individual Observations**

Evaluators are not required to provide an overall rating for each observation, but they should provide ratings and evidence for the Framework components that were observed. During observations, evaluators should take evidence-based, scripted notes, capturing specific instances of what the teacher and students said and did in the classroom. Evidence-based notes are factual (e.g., the teacher asks: Which events precipitated the fall of Rome?) and not judgmental (e.g., the teacher asks good questions). Once the evidence has been recorded, the evaluator can align the evidence with the appropriate component(s) on the rubric and then make a judgment about which performance level the evidence supports.

#### Summative Observation of Teacher Performance and Practice Rating

At the end of the year, primary evaluators must determine a final teacher performance and practice rating and discuss this rating with teachers during the End-of-Year Conference. The final teacher performance and practice rating will be calculated by the evaluator in a three-step process:

- 1) Evaluator holistically reviews evidence collected through observations and interactions (e.g., team meetings, conferences) and uses professional judgment to determine component ratings for each of the 12components.
- 2) Average components within each domain to a tenth of a decimal to calculate domain-level scores of 1.0-4.0.
- 3) Apply domain weights to domain scores to calculate an overall Observation of Teacher Performance and Practice rating of 1.0-4.0

#### Each step is illustrated below:

1) Evaluator holistically reviews evidence collected through observations and interactions and uses professional judgment to determine component ratings for each of the 18 components.

By the end of the year, evaluators should have collected a variety of evidence on teacher practice from the year's observations and interactions. Evaluators then analyze the consistency, trends, and significance of the evidence to determine a rating for each of the 18 components. Some questions to consider while analyzing the evidence include:

**Consistency:** What rating have I seen relatively uniform, homogenous evidence for throughout the semester? Does the evidence paint a clear, unambiguous picture of the teacher's performance in this area?

**Trends:** Have I seen improvement over time that overshadows earlier observation outcomes? Have I seen regression or setbacks over time that overshadows earlier observation outcomes?

**Significance:** Are some data more valid than others? (Do I have notes or ratings from "meatier" lessons or interactions where I was able to better assess this aspect of performance?)

Once a rating has been determined, it is then translated to a 1-4 score. Below Standard = 1 and Exemplary = 4. See example below for Domain 1:

Domain 1	Rating	<b>Evaluator's Score</b>
1a	Developing	2
1b	Developing	2
1c	Proficient	3
1d	Exemplary	4

2) Average components with each domain to a tenth of a decimal to calculate domain-level scores:

Domain	Averaged Score
1	2.8
2	2.6
3	3.0
4	2.8

3) Apply domain weights to domain scores to calculate an overall observation of Teacher Performance and Practice rating of 1.0-4.0.

Each of the domain ratings is weighted according to importance and summed to form one overall rating. Strong instruction and a positive classroom environment are major factors in improving student outcomes. Therefore, Domains 2 and 3 are weighted significantly more at 35%. Planning and Professional Responsibilities are weighted 15%.

Domain	Score	Weighting	Weighted Score
1	2.8	15%	0.4
2	2.6	35%	0.9
3	3.0	35%	1.1
4	2.8	15%	0.4
Total			2.8

Steps 2 and 3 can be performed by district administrators and/or using tools/technology that calculates the averages for the evaluator.

The summative Teacher Performance and Practice category rating and the component ratings will be shared and discussed with teachers during the End-of-Year Conference. This process can also be followed in advance of the Mid-Year Conference to discuss progress toward Teacher Performance and Practice goals/outcomes.

# **Category #2: Parent Feedback (10%)**

Feedback from parents will be used to help determine the remaining 10% of the Teacher Practice Indicators focus area of this plan.

The process described below focuses on:

- (1) conducting a whole-school parent survey (meaning data is aggregated at the school level);
- (2) determining several school-level parent goals based on the survey feedback;
- (3) teacher and evaluator identifying one related parent engagement goal and setting improvement targets;
- (4) measuring progress on growth targets; and
- (5) determining a teacher's summative rating. This parent feedback rating shall be based on four performance levels.

#### 1. Administration of a Whole-School Parent Survey

Parent surveys should be conducted at the whole-school level as opposed to the teacher-level, meaning parent feedback will be aggregated at the school level. This is to ensure adequate response rates from parents.

Parent surveys must be administered in a way that allows parents to feel comfortable providing feedback without fear of retribution. Surveys should be confidential and survey responses should not be tied to parents' names. The parent survey should be administered every spring (by May 15th) and trends analyzed from year-to-year.

NOTE: CSDE recognizes that in the first year of implementation, baseline parent feedback may not be available. Teachers can set a goal based on previously-collected parent feedback, or if none is available, teachers can set a parent *engagement* goal that is not based on formal parent feedback.

The district may use the current school climate survey or use existing survey instruments. School districts are encouraged to work closely with teachers to develop the survey and interpret results. Parent representatives may be included in the process, but if a school governance council exists, the council must be included in this process. Parent surveys deployed by districts should be valid (that is, the instrument measures what it is intended to measure) and reliable (that is, the use of the instrument is consistent among those using it and is consistent over time).

#### 2. Determining School-Level Parent Goals

Principals and teachers should review the parent survey results at the beginning of the school year to identify areas of need and set general parent engagement goals based on the survey results. Ideally, this goal-setting process would occur between the principal and teachers (possibly during faculty meetings) in August or September so agreement could be reached on 2-3 improvement goals for the entire school.

#### 3. Selecting a Parent Engagement Goal and Improvement Targets

After these school-level goals have been set, teachers will determine through consultation and mutual agreement with their evaluators one related parent goal they would like to pursue as part of their evaluation. Possible goals include improving communication with parents, helping parents become more effective in support of homework, improving parent-teacher conferences, etc. Review the Safe School Climate Survey for Parents that can be used to inspire goals.

Teachers will also set improvement targets related to the goal they select. For instance, if the goal is to improve parent communication, an improvement target could be specific to sending more regular correspondence to parents such as sending bi-weekly updates to parents or developing a new website for their class. Part of the evaluator's job is to ensure (1) the goal is related to the overall school improvement parent goals, and (2) that the improvement targets are aligned and attainable.

#### 4. Measuring Progress on Growth Targets

Teachers and their evaluators should use their judgment in setting growth/improvement targets for the parent feedback category. There are two ways a teacher can measure and demonstrate progress on their growth targets. A teacher can (1) measure how successfully they implement a strategy to address an area of need (like the examples in the previous section), and/or (2) they can collect evidence directly from parents to measure parent-level indicators they generate. For example, a teacher could conduct interviews with parents or a brief parent survey to see if they improved on their growth target.

#### 5. Arriving at a Parent Feedback Rating

The Parent Feedback rating should reflect the degree to which a teacher successfully reaches his/her parent goal and improvement targets. This is accomplished through a review of evidence provided by the teacher and application of the following scale:

Exemplary (4)	Proficient (3)	Developing (2)	Below Standard (1)
Exceeded the goal	Met the goal	Partially met the goal	Did not meet the goal

#### STUDENT OUTCOMES RELATED INDICATORS

The Student Outcomes Related Indicators half of this plan captures the teacher's impact on students. Every teacher is in the profession to help children learn and grow, and teachers already think carefully about what knowledge, skills and talents they are responsible for nurturing in their students each year. As a part of this process, teachers will document those aspirations and anchor them in data.

Student Related Indicators includes two categories:

- Student growth and development, which counts for 45%; and
- *Either* whole-school student learning *or* student feedback *or* a combination of the two, which counts for 5% of the total evaluation rating.

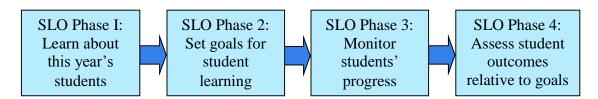
These categories will be described in detail below.

# Category #3: Student Growth and Development (45%)

#### Overview of Student Learning Objectives (SLOs)

Each teacher's students, individually and as a group, are different from other teachers' students, even in the same grade level or subject at the same school. For student growth and development to be measured for teacher evaluation purposes, it is imperative to use a method that takes each teacher's assignment, students and context into account. Connecticut, like many other states and localities around the nation, has selected a goal-setting process called Student Learning Objectives (SLOs) as the approach for measuring student growth during the school year.

SLOs will support teachers in using a planning cycle that will be familiar to most educators:



While this process should feel generally familiar, this plan will ask teachers to set more specific and measureable targets than they may have done in the past, and to develop them through consultation with colleagues in the same grade level or teaching the same subject and through mutual agreement with supervisors. The four SLO phases are described in detail below:

SLO Phase I: Learn about this year's students

This first phase is the discovery phase, just before the start of the school year and in its first few weeks. Once teachers know their rosters, they will access as much information as possible about their new students' baseline skills and abilities, relative to the grade level or course the teacher is teaching. End-of-year tests from the prior spring, prior grades, benchmark assessments and quick demonstration

assessments are all examples of sources teachers can tap to understand both individual student and group strengths and challenges. This information will be critical for goal setting in the next phase.

Each teacher, through mutual agreement with his/her evaluator, will select either 1 or 2 goal / objectives for student growth. If one goal/objective, each teacher, through mutual agreement with his/her evaluator, will select multiple Indicators of Academic Growth and Development (IAGD). See 2.9(a) for complete language.

One half (22.5%) of the indicators of academic growth and development used as evidence of whether goals/objectives are met shall not be determined by a single isolated standardized test score, but shall be determined through the comparison of data across assessments administered over time, including the state test for those teaching tested grades and subjects or another standardized indicator for other grades and subjects where available. A state test can be used only if there are interim assessments that lead to that test, and such interim assessments shall be included in the overall score for those teaching tested grades and subjects. Those without an available standardized indicator will select, through mutual agreement subject to the local dispute-resolution process of the Guidelines for Educator Evaluation, an additional non-standardized indicator (see Appendix 2).

A minimum of 1 non-standardized indicator must be used in rating 22.3% of IAGDs (e.g. performances rated against a rubric, portfolio rated against a rubric, etc.).

One half (22.5%) of the indicators of academic growth and development used as evidence of whether goals/objectives are met shall not be determined by a single isolated standardized test score, but shall be determined through the comparison of data across assessments administered over time, including the state test for those teaching tested grades and subjects or another standardized indicator for other grades and subjects where available. A state test can be used only if there are interim assessments that lead to that test, and such interim assessments shall be included in the overall score for those teaching tested grades and subjects. Those without an available standardized indicator will select, through mutual agreement subject to the local dispute-resolution process of the Guidelines for Educator Evaluation, an additional non-standardized indicator (see Appendix 2).

A minimum of 1 non-standardized indicator must be used in rating 22.3% of IAGDs (e.g. performances rated against a rubric, portfolio rated against a rubric, etc.).

SLO Phase 2: Set 2 SLOs (goals for learning)

Each teacher will write 1 to 2 Student Growth Goals as measured by Indicators of Academic Growth and Development (IAGDs). If two goals/objectives, only one IAGD is necessary for each goal/objective.

This plan uses a specific definition of "standardized assessment." As stated in the CT Guidelines for Educator Evaluation, a standardized assessment is characterized by the following attributes:

- o Administered and scored in a consistent or "standard" manner;
- o Aligned to a set of academic or performance "standards;"
- o Broadly-administered (e.g., nation-or statewide);
- o Commercially-produced; and
- o Often administered only once a year, although some standardized assessments are administered two or three times per year.

To create their SLOs, teachers will follow these four steps:

## Step 1: Decide on the Student Learning Objectives

The objectives will be broad goals for student learning. They should each address a central purpose of the teacher's assignment and it should pertain to a large proportion of his/her students. Each SLO should reflect high expectations for student learning - at least a year's worth of growth (or a semester's worth for shorter courses) – and should be aligned to relevant state, national (e.g., common core), or district standards for the grade level or course. Depending on the teacher's assignment, the objective might aim for content mastery (more likely at the secondary level) or it might aim for skill development (more likely at the elementary level or in arts classes).

Teachers are encouraged to collaborate with grade-level and/or subject-matter colleagues in the creation of SLOs. Teachers with similar assignments may have identical objectives although they will be individually accountable for their own students' results.

The following are examples of SLOs based on student data:

Teacher Category	Student Learning Objective
6th Grade Science	My students will master critical concepts of science inquiry.
Art	All of my students will demonstrate proficiency in applying the five principles of drawing.

#### Step 2: Select Indicators of Academic Growth and Development (IAGDs)

An Indicator of Academic Growth and Development (IAGD) is the specific evidence, with a quantitative target, that will demonstrate whether the objective was met. Each SLO must include at least one indicator.

Each indicator should make clear (1) what evidence will be examined, (2) what level of performance is targeted, and (3) what proportion of students is projected to achieve the targeted performance level. Indicators can also address student subgroups, such as high or low-performing students or ELL students. It is through the Phase I examination of student data that teachers will determine what level of performance to target for which students. The Template for Setting SMART Goals should be referenced as a resource for setting SLOs/IAGDs (Appendix C).

Since indicator targets are calibrated for the teacher's particular students, teachers with similar assignments may use the same evidence for their indicators, but they would be unlikely to have

identical targets. For example, all 2nd grade teachers in a district might use the same reading assessment as their IAGD, but the performance target and/or the proportion of students expected to achieve proficiency would likely vary among 2nd grade teachers.

NOTE: For 4th through 8th grade teachers of English/Language Arts and Math, teachers are encouraged to use the CMT vertical scale scores to set growth targets.

Taken together, an SLO's indicators, if achieved, would provide evidence that the objective was met. Here are some examples of indicators that might be applied to the previous SLO examples:

Sample SLO-Standardized IAGD(s)

sample SLO-Standardized (AGD(s)				
Teacher Category	Student Learning Objective	Indicators of Academic Growth and Development (at least one is required)		
6th Grade Science	My students will master critical concepts of science inquiry.	1. 78% of my students will score at the proficient or higher level on the science CMT in March 2013.		
4th Grade	My 22 students will demonstrate improvement in or mastery of reading comprehension skills by June 2013.	<ol> <li>All 17 (77%) students assessed on the standard CMT will maintain proficiency, goal or advanced performance, or will gain a proficiency band on 4th grade CMT Reading in March 2013.</li> <li>All 5 students (23%) assessed on the MAS for Reading CMT will achieve at the proficient or goal level on 4th grade CMT Reading MAS in March 2013.</li> </ol>		

**Sample SLO-Non-Standardized IAGD(s)** 

Teacher Category	<b>Student Learning Objective</b>	Indicators of Academic Growth and Development (at least one is required)
6th Grade Science	My students will master critical concepts of science inquiry.	1. My students will design an experiment that incorporates the key principles of science inquiry. 90% will score a 3 or 4 on a scoring rubric focused on the key elements of science inquiry.
Art	My students will demonstrate proficiency in applying the five principles of drawing.	1. 85% of students will attain a 3 or 4 in at least 4 of 5 categories on the principles of drawing rubric designed by visual arts teachers in our district.

# Step 3: Provide Additional Information

During the goal-setting process, teachers and evaluators will document the following:

- the rationale for the objective, including relevant standards;
- any important technical information about the indicator evidence (like timing or scoring plans);
- the baseline data that was used to set each IAGD;
- interim assessments the teacher plans to use to gauge students' progress toward the SLO during the school year (optional); and
- any training or support the teacher thinks would help improve the likelihood of meeting the SLO (optional).

#### Step 4: Submit SLOs to Evaluator for Approval

SLOs are proposals until the evaluator approves them. While teachers and evaluators should confer during the goal-setting process to select mutually agreed-upon SLOs, ultimately, the evaluator must formally approve all SLO proposals.

The evaluator will examine each SLO relative to three criteria described below. SLOs must meet all three criteria to be approved. If they do not meet one or more criteria, the evaluator will provide written comments and discuss their feedback with the teacher during the fall Goal-Setting Conference. SLOs that are not approved must be revised and resubmitted to the evaluator within ten days.

**SLO Approval Criteria** 

Priority of Content	Quality of Indicators	Rigor of Objective/Indicators
Objective is deeply relevant to teacher's assignment and addresses a large proportion of his/her students.	Indicators provide specific, measurable evidence. The indicators provide evidence about students' progress over the school year or semester during which they are with the teacher.	Objective and indicator(s) are attainable but ambitious and taken together, represent at least a year's worth of growth for students (or appropriate growth for a shorter interval of instruction).

SLO Phase 3: Monitor students' progress

Once SLOs are approved, teachers should monitor students' progress towards the objectives. They can, for example, examine student work products, administer interim assessments and track students' accomplishments and struggles. Teachers can share their interim findings with colleagues during collaborative time, and they can keep their evaluator apprised of progress.

If a teacher's assignment changes or if his/her student population shifts significantly, the SLOs can be adjusted during the Mid-Year Conference between the evaluator and the teacher.

SLO Phase 4: Assess student outcomes relative to SLOs

At the end of the school year, the teacher should collect the evidence required by their indicators and submit it to their evaluator. Along with the evidence, teachers will complete and submit a self assessment which asks teachers to reflect on the SLO outcomes by responding to the following four statements:

- 1. Describe the results and provide evidence for each indicator.
- 2. Provide your overall assessment of whether this objective was met.
- 3. Describe what you did that produced these results.
- 4. Describe what you learned and how you will use that going forward.

Evaluators will review the evidence and the teacher's self-assessment and assign one of four ratings to each SLO: Exceeded (4 points), Met (3 points), Partially Met (2 points), or Did Not Meet (1 point). These ratings are defined as follows:

Exceeded (4)  All or most students met or substantially exceeded the target(s) contained in the indicator(s).	
Met (3)	Most students met the target(s) contained in the indicators within a few points on either side of the target(s).
Partially Met (2)	Many students met the target(s) but a notable percentage missed the target by more than a few points. However, taken as a whole, significant progress towards the goal was made.
Did Not Meet (1)	A few students met the target(s) but a substantial percentage of students did not. Little progress toward the goal was made.

For SLOs with more than one indicator, the evaluator may score each indicator separately, and then average those scores for the SLO score, or he/she can look at the results as a body of evidence regarding the accomplishment of the objective and score the SLO holistically.

The final student growth and development rating for a teacher is the average of their two SLO scores. For example, if one SLO was Partially Met, for 2 points, and the other SLO was Met, for 3 points, the student growth and development rating would be 2.5 [(2+3)/2]. The individual SLO ratings and the student growth and development rating will be shared and discussed with teachers during the End-of-Year Conference.

NOTE: For SLOs that include an indicator based on state standardized tests, results may not be available in time to score the SLO prior to the June 30 deadline. In this instance, if evidence for other indicators in the SLO is available, the evaluator can score the SLO on that basis. Or, if state tests are the basis for all indicators, then the teacher's student growth and development rating will be based only on the results of the SLO that is based on non-standardized indicators.

However, once the state test evidence is available, the evaluator is required to score or rescore the SLO, then determine if the new score changes the teacher's final (summative) rating. The evaluation rating can be amended at that time as needed, but no later than September 15. See Summative Teacher Evaluation Scoring for details.

# Category #4: Whole-School Student Learning Indicator and/or Student Feedback (5%)

Districts can decide to use a whole-school student learning indicator (option 1), student feedback (option 2), or a combination of the two (option 3) to determine this fourth category of SEED.

#### Option 1: Whole-School Student Learning Indicator

For districts that include the whole-school student learning indicator in teacher evaluations, a teacher's indicator rating shall be equal to the aggregate rating for multiple student learning indicators established for the principal's evaluation rating at that school. For most schools, this will be based on the school performance index (SPI), which correlates to the whole-school student learning on a principal's evaluation.

#### **Option 2: Student Feedback**

Districts can use feedback from students, collected through whole-school or teacher-level surveys, to comprise this category of a teacher's evaluation rating.

Research, including the Gates Foundation's *Measures of Effective Teaching* study, has shown that student surveys can be valid and reliable indicators of teacher performance and that student feedback about a teacher is correlated with student performance in that class. Additionally, student surveys provide teachers with actionable information they can use to improve their practice – feedback that teachers would not necessarily receive elsewhere in the evaluation process.

Some educators express concerns about student surveys, including that student survey instruments must not be "popularity contests" and that students must take the surveys seriously. The following implementation approach, drawn from best practices across the country, can mitigate these issues. School districts are encouraged to work closely with their teachers on the development of the student survey category.

#### Eligible Teachers and Alternative Measures

Student surveys will not be applicable and appropriate for all teachers. Ultimately, school districts should use their judgment in determining whether student surveys should be included in a particular teacher's summative rating. Here are important guidelines to consider:

- Students in grades K-3 should not be surveyed unless an age-appropriate instrument is available.
- Special education students who would not be able to respond to the survey, even with accommodations, should not be surveyed.
- Surveys should not be used to evaluate a teacher if fewer than 15 students would be surveyed or if fewer than 13 students ultimately complete the survey.

When student surveys are not appropriate for a particular teacher, the 5% allocated for student feedback should be replaced with the whole-school student learning indicator described in Option #1.

#### **Survey Instruments**

Districts may use these surveys, use existing survey instruments, or develop their own. Student survey instruments should be aligned to the Connecticut Common Core of Teaching (CCT) and the Connecticut Standards for Educator Performance and Practice, whenever possible.

Districts may choose to use different surveys for different grade levels, such as an elementary survey for students in grades 4-6 and a secondary survey for grades 6-12. Districts may also choose to use different surveys for different types of classes. For example, a district might establish a standard survey for all 6-12 classes and then add additional questions for core classes such as English and math.

The surveys selected by a district must be valid (that is, the instrument measures what it is intended to measure) and reliable (that is, the use of the instrument is consistent among those using it and is consistent over time).

Districts are encouraged to use instruments that will offer teachers constructive feedback they can use to improve their practice. Districts may include feedback-only questions that are not used for evaluation purposes and districts may allow individual schools and teachers to add questions to the end of the survey, where feasible.

#### **Survey Administration**

Student surveys must be administered in a way that allows students to feel comfortable providing feedback without fear of retribution. Surveys should be confidential, and survey responses must not be tied to students' names.

If a secondary school teacher has multiple class periods, students should be surveyed in all classes. If an elementary school teacher has multiple groups of students, districts should use their judgment in determining whether to survey all students or only a particular group.

#### Fall Baseline and Feedback Survey

If it is feasible, it is recommended but not required that schools conduct two student feedback surveys each year. The first, administered in the fall, will not affect a teacher's evaluation but could be used as a baseline for that year's targets, instead of using data from the previous school year. The second, administered in the spring, will be used to calculate the teacher's summative rating and provide valuable feedback that will help teachers achieve their goals and grow professionally. Additionally, by using a fall survey as a baseline rather than data from the previous year, teachers will be able to set better goals because the same group of students will be completing both the baseline survey and the final survey. If conducting two surveys in the same academic year is not possible, then teachers should use the previous spring survey to set growth targets.

#### **Establishing Goals**

Teachers and their evaluators should use their judgment in setting goals for the student feedback category. In setting a goal, a teacher must decide what he/she wants the goal to focus on. A goal will usually refer to a specific survey question (e.g., "My teacher makes lessons interesting."). However, some survey instruments group questions into categories or topics, such as "Classroom Control" or "Communicating Course Content," and a goal may also refer to a category rather than an individual question.

Additionally, a teacher (or the district) must decide how to measure results for the selected question or topic. CSDE recommends that teachers measure performance in terms of the percentage of students who responded favorably to the question. (Virtually all student survey instruments have two favorable answer choices for each question.) For example, if the survey instrument asks students to respond to questions with "Strongly Disagree," "Disagree," "Neutral," "Agree," and "Strongly Agree," performance on a goal would be measured as the percentage of students who responded "Agree" or "Strongly Agree" to the corresponding question. Next, a teacher must set a numeric performance target. As described above, this target should be based on growth or on maintaining performance that is already high. Teachers are encouraged to bear in mind that growth becomes harder as performance increases. For this reason, we recommend that teachers set maintenance of high performance targets (rather than growth targets) when current performance exceeds 70% of students responding favorably to a question.

Finally, where feasible, a teacher may optionally decide to focus a goal on a particular subgroup of students. (Surveys may ask students for demographic information, such as grade level, gender and race.) For example, if a teacher's fall survey shows that boys give much lower scores than girls in response to the survey question "My teacher cares about me," the teacher might set a growth goal for how the teacher's male students respond to that question.

The following are examples of effective goals:

- The percentage of students who "Agree" or "Strongly Agree" with "My teacher believes I can do well" will increase from 50% to 60%.
- The percentage of students who "Agree" or "Strongly Agree" with "My teacher makes what we're learning interesting" will remain at 75%.
- The percentage of 9th graders who "Agree" or "Strongly Agree" with "I feel comfortable asking my teacher for extra help" will increase from 60% to 70%.

#### Arriving at a Student Feedback Summative Rating:

In most cases, summative ratings should reflect the degree to which a teacher makes growth on feedback measures, using data from the prior school year or the fall of the current year as a baseline for setting growth targets. For teachers with high ratings already, summative ratings should reflect the degree to which ratings remain high.

This is accomplished in the following steps, undertaken by the teacher being evaluated through mutual agreement with the evaluator:

- 1. Review survey results from prior period (previous school year or fall survey).
- 2. Set one measurable goal for growth or performance (see above).
- 3. Later in the school year, administer surveys to students.
- 4. Aggregate data and determine whether the teacher achieved the goal.
- 5. Assign a summative rating, using the following scale to be discussed and finalized with their evaluator during the End-of-Year Conference.

Exemplary	Proficient	Developing	Below Standard
Exceeded the goal	Met the goal	Partially met the goal	Did not meet the goal

#### Option 3: Whole-School Student Learning Indicator and Student Feedback

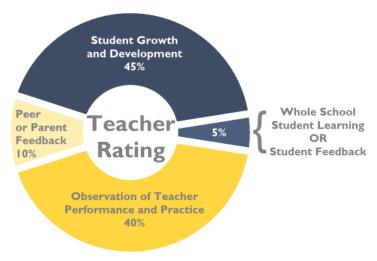
As previously mentioned, districts can use whole-school student learning indicators for certain teachers and feedback from students for others depending on grade level.

NOTE: If the whole-school student learning indicator rating is not available when the summative rating is calculated, then the student growth and development score will be weighted 50 and the whole-school student learning indicator will be weighted 0 (see Summative Teacher Evaluation Scoring- page 36). However, once the state data is available, the evaluator should revisit the final rating and amend at that time as needed, but no later than September 15.

#### SUMMATIVE TEACHER EVALUATION SCORING

#### **Summative Scoring**

The individual summative teacher evaluation rating will be based on the four categories of performance, grouped in two major focus areas: Student Outcomes Related Indicators and Teacher Practice Related Indicators.



Every educator will receive one of four performance ratings:

**Exemplary** – Substantially exceeding indicators of performance

**Proficient** – Meeting indicators of performance

**Developing** – Meeting some indicators of performance but not others

**Below Standard** – Not meeting indicators of performance

The rating will be determined using the following steps:

- 1) Calculate a <u>Teacher Practice Related Indicators score</u> by combining the observation of teacher performance and practice score and the parent feedback score
- 2) Calculate a <u>Student Outcomes Related Indicators score</u> by combining the student growth and development score and whole-school student learning indicator or student feedback score
- 3) Use Summative Matrix to determine Summative Rating

#### Each step is illustrated below:

1) Calculate a Teacher Practice Related Indicators rating by combining the observation of teacher performance and practice score and the parent feedback score.

The observation of teacher performance and practice counts for 40% of the total rating and parent feedback counts for 10% of the total rating. Simply multiply these weights by the

category scores to get the category points, rounding to a whole number where necessary. The points are then translated to a rating using the rating table below.

Category	Score (1-4)	Weight	Points (score x weight)
Observation of Teacher Performance and	2.8	40	112
Practice			
Parent Feedback	3	10	30
TOTAL TEACHER PRACTICE RELA	142		

**Rating Table** 

Teacher Practice Indicators Points	Teacher Practice Indicators Rating	
50-80	Below Standard	
81-126	Developing	
127-174	Proficient	
175-200	Exemplary	

2) Calculate a Student Outcomes Related Indicators rating by combining the student growth and development score and whole-school student learning indicator or student feedback score.

The student growth and development category counts for 45% of the total rating and the whole-school student learning indicator or student feedback category counts for 5% of the total rating. Simply multiply these weights by the category scores to get the focus area points. The points are then translated to a rating using the rating table below.

Category	Score (1-4)	Weight	Points (score x weight)
Student Growth and Development (SLOs)	3.5	45	158
Whole School Student Learning Indicator or	3	5	15
Student Feedback			
TOTAL STUDENT OUTCOMES RELAT	173		

**Rating Table** 

Student Outcomes	Student Outcomes			
Related Indicators Points	Related Indicators Rating			
50-80	Below Standard			
81-126	Developing			
127-174	Proficient			
175-200	Exemplary			

#### 3) Use the Summative Matrix to determine Summative Rating

Identify the rating for each focus area and follow the respective column and row to the center of the table. The point of intersection indicates the summative rating. For the example provided, the Teacher Practice Related Indicators rating is *proficient* and the Student Outcomes Related Indicators rating is *proficient*. The summative rating is therefore *proficient*. If the two focus areas are highly discrepant (e.g., a rating of *exemplary* for Teacher Practice and a rating of *below standard* for Student Outcomes), then the evaluator should examine the data and gather additional information in order to make a summative.

Summative Rating Matrix		Teacher Practice Related Indicators Rating			
		Exemplary	Proficient	Developing	Below Standard
cators	Exemplary	Exemplary	Exemplary	Proficient	Gather further information
Student Outcomes Related Indicators Rating	Proficient	Proficient	Proficient	Proficient	Gather further information
nt Outcome. Ra	Developing	Proficient	Developing	Developing	Below Standard
Stude	Below Standard	Gather further information	Below Standard	Below Standard	Below Standard

Adjustment of Summative Rating Summative ratings must be completed for all teachers by June 30 of a given school year. Should state standardized test data not be available at the time of a final rating, a rating must be completed based on evidence that is available. When the summative rating for a teacher may be significantly impacted by state standardized test data, the evaluator may recalculate the teacher's summative rating when the data is available and submit the adjusted rating no later than September 15. These adjustments should inform goal setting in the new school year.

#### **Definition of Effectiveness and Ineffectiveness**

Each district shall define effectiveness and ineffectiveness utilizing a pattern of summative ratings derived from the new evaluation system. A pattern may consist of a pattern of one. The state model recommends the following patterns:

Novice teachers shall generally be deemed effective if said educator receives at least two sequential *proficient* ratings, one of which must be earned in the fourth year of a novice teacher's career. A *below standard* rating shall only be permitted in the first year of a novice teacher's career, assuming a pattern of growth of *developing* in year two and two sequential *proficient* ratings in years three and four. Superintendents shall offer a contract to any educator he/she deems effective at the end of year four. This shall be accomplished through the specific issuance to that effect.

A post-tenure educator shall generally be deemed ineffective if said educator receives at least two sequential *developing* ratings or one *below standard* rating at any time.

#### **Dispute-Resolution Process**

#### **Purpose**

This process has been established to resolve conflicts between an employee and her/his evaluator regarding placement in Special Circumstances and/or a summative evaluation. It cannot be used to contest formal or informal evaluations or recommendations for termination and/or nonrenewal. However, this process shall not prevent a teacher/specialist from asserting claims relative to the appraisal of her/his performance in any hearing provided under Connecticut General Statues 10-151 et seq.

#### **Time Limits**

- In that it is important for conflict to be rapidly resolved, the number of days indicated at each step shall be considered maximum. The time limits set may, however, be extended by written agreement of both parties.
- "Days" shall mean days in which the Board of Education office is open.
- If an evaluatee does not initiate the conflict resolution process within ten days of disagreement, s/he shall have waived her/his right to appeal.
- Failure of the evaluatee at any level to appeal to the next level within the specified time shall be deemed to be acceptance of the decision rendered at that level.

#### **Process Steps**

- 1. The evaluatee will meet and discuss the matter with the evaluator for the purpose of informally resolving the matter.
- 2. When a conflict cannot be resolved between evaluatee and evaluator, the evaluatee may submit a written description of the conflict to the district Professional Growth & Development Committee (PGDC) chairperson within ten days of the signing of the evaluation.
- 3. Within five days of the receipt of the written description, the PGDC shall establish a Conflict Resolution Panel (CRP) by:

- directing the evaluatee to select a member of the resolution panel;
- directing the evaluator to select a member of the panel;
- selecting the third panel member.

All selections must be made from the current Winchester employees and occur within five days after the panel is convened.

4. Within five days of the CRP selection, the CRP shall meet with both parties. The neutral member shall facilitate the meeting. If, at that meeting, the conflict cannot be resolved, the CRP shall have another ten days to conduct further investigation and submit a written report to the superintendent of schools that recommends a resolution to the conflict. The superintendent shall review the report and the data and make a decision within five days. The superintendent may choose to interview the complainant.

The deadlines outlined in the process shall be adhered to and extended only under unique circumstances mutually agreeable to all parties. Prior to resolution, CRP members shall have no independent or private conversations with either evaluator or evaluatee. In the case where a PGDC member has a conflict of interest regarding a contested summative evaluation or placement, the member(s) shall not serve on the CRP.

Regardless of the level of conflict resolution, the evaluatee has the right to submit a written rebuttal for placement in her/his permanent file.

#### **Appendix A: Key Terms**

#### Academic Achievment

Defined as meeting a uniform and pre-determined level of mastery on subject or grade level standards. Achievement is a set point or "bar" that is the same for all students, regardless of where they begin.

#### **CAPT**

The Connecticut Academic Performance Test (CAPT) is a statewide assessment to be administered annually to all public school students in Grade 10. The test assesses four content areas: Mathematics, Science, Reading Across the Disciplines (based on a Response to Literature test and a Reading for Information test) and Writing Across Disciplines (based on two Interdisciplinary Writing tests and an Editing and Revising test). Each student who completes the CAPT receives an overall scale score for each of the four content areas. The skills and content assessed by the CAPT are based on Connecticut curriculum frameworks.

#### CCT

The Connecticut Common Core of Teaching (CCT) articulates essential knowledge, skills and qualities Connecticut teachers need to prepare students to meet the challenges of the 21st century. These foundational skills are grouped into six interrelated domains: (1) Content and Essential Skills, (2) Classroom Environment, Student Engagement and Commitment to Learning, (3) Planning for Active Learning, (4) Instruction for Active Learning, (5) Assessment for Learning; and (6) Professional Responsibilities and Teacher Leadership. The CCT was designed as a guide to help build teacher competence beginning with pre-service and continuing throughout a teacher's career.

#### Classroom Assessment

A teacher-developed assessment used by a single teacher for a particular course or group of students. A classroom assessment does not refer to an assessment created by and administered by groups of teachers.

#### CMT

The Connecticut Mastery Test (CMT) is a statewide assessment to be administered annually to all public school students in Grades 3 through 8. The test assesses four content areas: Reading, Writing, Mathematics, and Science (Grades 5 and 8 only). Each student who completes the CMT receives a total scale score for each content area. The skills and content assessed by the CMT are based on Connecticut curriculum frameworks.

#### **Content Mastery Standard**

A score on an assessment that a student must obtain in order to be considered as having achieved mastery. A content mastery standard is typically established somewhere between a passing score and 100%.

#### **DPI**

District Performance Index (DPI) indicates overall district-level student performance based on Connecticut Mastery Test (CMT) and Connecticut Academic Performance Test (CAPT) results.

#### Educator Evaluation and Support System

The evaluation and support system consists of multiple measures to paint an accurate and comprehensive picture of educator performance. All teachers and administrators will be evaluated in four categories, grouped in two major focus areas: Practice Related Indicators and Student Outcomes Related Indicators. The performance levels are defined as:

- Exemplary Substantially exceeding indicators of performance
- Proficient Meeting indicators of performance
- Developing Meeting some indicators of performance but not others
- Below Standard Not meeting indicators of performance

#### **End-of-Year Conference**

The annual evaluation process between a teacher/administrator and evaluator (administrator or designee) is anchored in a minimum of three performance conversations that occur at the beginning, middle and end of the school year. It is expected that the End-of-Year conference will occur in May or June but no later than June 30th. During the End-of-Year conference, the teacher/administrator will present their self-assessment and related documentation for discussion and the evaluator will present his or her evaluation of the teacher/administrator's performance. These conversations are collaborative and require reflection and preparation by both the evaluator and the teacher/administrator in order to be productive and meaningful.

#### **Goal-Setting Conference**

The annual evaluation process between a teacher/administrator and evaluator (administrator or designee) is anchored in a minimum of three performance conversations that occur at the beginning, middle and end of the school year. It is expected that the Goal-Setting and Planning conference will occur on or before October 15th but must be completed prior to November 15th. A portion of the conference may include a brief orientation to the new teacher/administrator evaluation process but the main purpose of this conference is for the teacher/administrator and evaluator to discuss school and district priorities and the teacher/administrator's objectives and goals to ensure they are related to school and district priorities.

#### Growth

Improving skills required to achieve mastery on a subject or grade level standard over a period of time. Growth differentiates mastery expectations based on baseline performance.

#### **IAGD**

An Indicator of Academic Growth and Development (IAGD) is the specific evidence, with quantitative targets, that will demonstrate whether a Student Learning Objective (SLO) was met. Each SLO must include at least one IAGD. Each IAGD must make clear (1) what evidence will be examined, (2) what level of performance is targeted and (3) what proportion of students is projected to achieve the targeted performance level.

#### **Improvement and Remediation Plan**

If a teacher's performance is rated as developing or below standard, it signals the need for the administrator to create an individual teacher improvement and remediation plan. The improvement and remediation plan should be developed in consultation with the teacher along with his/her exclusive bargaining representative. An improvement and remediation plan must:

- identify resources, support and other strategies to be provided to address documented deficiencies;
- establish a timeline for implementing such resources, support, and other strategies, in the course of the same school year as the plan is issued; and
- include indicators of success including a summative rating of proficient or better at the conclusion of the improvement and remediation plan.

#### Mid-Year Check-In

The annual evaluation process between a teacher/administrator and evaluator is anchored in a minimum of three performance conversations that occur at the beginning, middle and end of the school year. The evaluator and teacher/administrator must complete at least one Mid-Year Conference at which they review progress on the teacher/administrator's goals and objectives to date. The Mid-Year Conference is an important point in the year for addressing concerns, reviewing results and adjusting goals and objectives as needed. Evaluators can deliver mid-year formative information on categories of the evaluation framework for which evidence has been gathered and analyzed. If needed, teachers/administrators and evaluators can mutually agree to revise goals and/or objectives.

#### Parent Feedback

A whole-school parent survey (data is aggregated at the school level) must be conducted each spring and trends analyzed from year-to-year to inform teacher practice. Parent surveys must be confidential and survey responses should not be tied to parents' names. Survey results may be used to identify a parent engagement goal and related improvement target.

#### **PEAC**

The Performance Evaluation Advisory Council (PEAC) is a diverse group of educators who created the Connecticut Guidelines for Educator Evaluation in June 2012. Connecticut's System for Educator Evaluation and Development, SEED, is a new pilot model for the evaluation and development of teachers and is aligned with the Connecticut Guidelines for Educator Evaluation.

#### Peer Feedback

Ten Percent of a teacher's evaluation may be based on peer OR parent feedback. Peer feedback can be provided by way of observation or focus groups and must be rated among four performance levels. In the SEED model, the 10% category is represented by parent feedback in lieu of peer feedback.

#### Post-Conference

A post-conference follows a formal observation or review of practice and may or may not follow an informal observation or review of practice. Post-conferences provide a forum for reflecting on the observation/review of practice against the CT Framework for Teacher Evaluation and Support and for generating action steps that will lead to the teacher's improvement.

#### *Pre-Conference*

A pre-conference precedes a formal observation or review or practice and allows the teacher to provide the context for the lesson/practice session and information about the students to be observed. It is also an opportunity for the evaluator to set expectations for the observation process.

#### <u>Professional Growth Plan</u>

A Professional Growth Plan is co-created with mutual agreement between a teacher and his/her evaluator and serves as the foundation for ongoing conversations about the teacher's practice and

impact on student outcomes. Professional learning opportunities identified in a Professional Growth Plan should be based on the individual strengths and needs of a teacher that are identified through the evaluation process.

#### School Assessment

Assessments developed by groups of teachers that are mandated or optional for use school-wide (e.g., end-of-course assessment written by science teaches and used in all chemistry courses in the school).

#### SEED

Connecticut's System for Educator Evaluation and Development, known as SEED, outlines a new model for the evaluation and support of educators in Connecticut and is aligned to the Connecticut Guidelines for Educator Evaluation approved by the State Board of Education on June 27, 2012. Detailed information about the model can be found in the SEED Handbook.

#### SLO

A Student Learning Objective (SLO) is an academic goal that teachers/administrators and evaluators set for groups of students. In the SEED Handbook, there are differences between how SLOs are defined within the teacher model and the administrator model. The table below outlines these differences.

#### Administrator SLOs

Administrator SLOs combine the three areas of teacher SLO into one SMART goal and include target, measurement and time within a single SLO. They should:

- Align to district and school learning goals
- Provide a measure
- Be written in SMART format
- Focus on priority areas

#### Teacher SLOs

Teacher SLOs contain three component parts: **Broad** goals for student learning that address a central purpose, statement. They are written like a SMART a rationale that explains why this is an important area of improvement, and at least one IAGD which is the specific evidence, with a quantitative target, that will demonstrate whether the objective was met.

#### SMART Goal

At the start of the school year, each educator will work with his or her evaluator to develop their practice and performance goal(s) and SLOs through mutual agreement. All goals should have a clear link to student achievement and school/district priorities.

Goals should be SMART:

S=Specific and Strategic

M=Measurable

A=Aligned and Attainable

R=Results-Oriented

T=Time-Bound

#### Smarter Balanced Assessments

Smarter Balanced Assessments go beyond multiple-choice questions to include extended response and technology enhanced items, as well as performance tasks that allow students to demonstrate critical-thinking and problem-solving skills. Performance tasks challenge students to apply their knowledge and skills to respond to complex real-world problems. They can best be described as collections of questions and activities that are coherently connected to a single theme or scenario. These activities are meant to measure capacities such as depth of understanding, writing and research skills, and complex analysis, which cannot be adequately assessed with traditional assessment questions. The performance tasks will be taken on a computer (but will not be computer adaptive) and will take one to two class periods to complete. The Smarter Balanced Assessments are aligned with the Common Core State Standards (CCSS) and will replace CMT and CAPT assessments.

#### SPI

SPI is the School Performance Index and indicates overall student performance in a school based on Connecticut Mastery Test (CMT) and Connecticut Academic Performance Test (CAPT) results.

#### Statewide Assessment

An assessment that is mandated for use state-wide. Currently, Connecticut's statewide summative assessment system consists of the Connecticut Mastery Test (CMT), the Connecticut Academic Performance Test (CAPT), the CMT/CAPT Skills Checklist and the CMT/CAPT Modified Assessment System (MAS).

#### Student Outcomes Related Indicators

An evaluation of a teacher's contribution to student academic progress, at the school and classroom level. There is an option in this focus area to include student feedback. This focus area is comprised of two categories:

- Student growth and development (45%) as determined by academic progress related to a teacher's student learning objectives (SLOs), and
- Whole-school measure of student learning or student feedback (5%) as determined by aggregate student learning indicators or student surveys.

#### Teacher Observations

Each teacher should be observed between five and eight times each year through both formal and informal observation. In the SEED model, formal and informal are defined as follows:

- Formal: Scheduled observation or review of practice that lasts at least 30 minutes and is followed by a post-observation conference which includes verbal and written feedback.
- Informal: Non-scheduled observation or review of practice that lasts at least 10 minutes and is followed by written and/or verbal feedback.

If a district is implementing the SEED model, it is required that all teachers be observed six timesthree formal observations and three informal observations-during the first year of implementation.

#### Teacher Practice Related Indicators

An evaluation of the core instructional practices and skills that positively affect student learning. In the SEED model, this focus area is comprised of two categories:

- Observation of teacher performance and practice (40%) as defined in the Connecticut Framework for Teacher Evaluation and Support, which articulates four domains and eighteen components of teacher practice; and
- Parent feedback (10%) on teacher practice through surveys.

#### Whole-School Student Learning Indicators

For districts that include whole-school student learning indicators in teacher evaluations, a teacher's indicator ratings shall be represented by the aggregate rating for the multiple student learning indicators established by the administrator's evaluation rating.

# **Appendix B: Connecticut Common Core of Teaching (Foundational Skills)**

http://www.sde.ct.gov/sde/lib/sde/pdf/educatorstandards/Board\_Approved\_CCT\_2-3-2010.pdf

#### **Appendix C: Template for Setting SMART Goals**

The SMART goal-setting process ensures that every goal is measurable and clear. The advantages of the SMART goal-setting process are:

- Provides a structured approach to a complex task;
- Gives a clear framework for creating meaningful and achievable goals;
- Accommodates all kinds of goals;
- Is easy to teach others how to develop;
- Helps to define goals in terms that can be widely understood; and
- Requires thinking through the implementation as well as the outcome.

The characteristics of SMART goals are:

#### • Specific and Strategic

• The goal should be well defined enough that anyone with limited knowledge of your intent should understand what is to be accomplished.

#### Measurable

 Goals need to be linked to some form of a common measure that can be used as a way to track progress toward achieving the goal.

#### • Aligned and Attainable

• The goal must strike the right balance between being attainable and aligned to standards but lofty enough to impact the desired change.

#### • Results-Oriented

o All goals should be stated as an outcome or result.

#### • Time-Bound

o The time frame for achieving the goal must be clear and realistic.

#### **SMART** goals Dos and Don'ts

DO:	DON'T:
Create a plan	Expect to accomplish without effort
Start small	Focus on too much at once
Write it down	Forget to make a deadline
Be specific	Deal in absolutes
Track your progress	Expect perfection
Celebrate your success	Keep your goal on a shelf
Ask for support sooner than later	Beat yourself up over shortcomings
Make commitments	Try to accomplish it alone

Forget that you CAN DO IT!

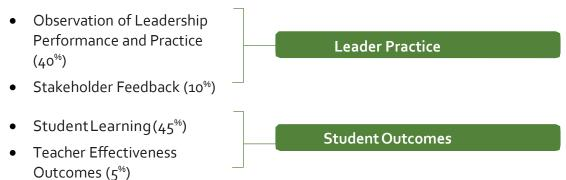
# WINCHESTER PUBLIC SCHOOLS Winchester, Connecticut

# Connecticut's System for Administrator Evaluation and Development

August 2015

# Administrator Evaluation and Support

The Winchester Model for administrator evaluation and support includes specific guidance for the four components of administrator evaluation:



This document includes "Points for Consideration" to assist district PDEC in developing processes or enhancing existing processes necessary for ongoing development and support of administrators for the following requirements:

- EvaluatorTraining
- Evaluation-Informed Professional Learning
- Improvement and Remediation Plans
- Career Development and Growth

# ADMINISTRATOR EVALUATION and DEVELOPMENT

#### Purpose and Rationale

This section of the 2015 Winchester Handbook outlines a similar model for the evaluation of school and school district administrators in Connecticut to the SEED. A robust administrator evaluation system is a powerful means to develop a shared understanding of leader effectiveness for the state of Connecticut. The Connecticut administrator evaluation and support model defines administrator effectiveness in terms of (1) administrator practice (the actions taken by administrators that have been shown to impact key aspects of school life); (2) the results that come from this leadership (teacher effectiveness and student achievement); and (3) the perceptions of the administrator's leadership among key stakeholders in his/her community.

The model describes four levels of performance for administrators and focuses on the practices and outcomes of *Proficient* administrators.

These administrators can be characterized as:

- Meeting expectations as an instructional leader;
- Meeting expectations in at least 3 other areas of practice;
- Meeting1targetrelatedtostakeholderfeedback;
- Meeting state accountability growth targets on tests of core academic subjects<sup>6</sup>;
- Meeting and making progress on 3 Student Learning Objectives aligned to school and district priorities; and
- Having more than 60% of teachers proficient on the student growth portion of their evaluation.

The model includes an exemplary performance level for those who exceed these characteristics, but exemplary ratings are reserved for those who could serve as a model for leaders across their district or even statewide. A proficient rating represents fully satisfactory performance, and it is the rigorous standard expected of most experienced administrators.

This model for administrator evaluation has several benefits for

participants and for the broader community. It provides a structure for the ongoing development of principals and other administrators to establish a basis for assessing their strengths and growth areas so they have the feedback they need to get better. It also serves as a means for districts to hold themselves accountable for ensuring that every child in their district attends a school with effective leaders.

<sup>1</sup> Smarter Balanced Assessments will be administered for the first time in the 2014-2015 academic year. These assessments are administered in Grades 3-8 and Grade 11. For the 2015-16 academic year, the required use of state test data is suspended.

As noted, the model applies to all administrators holding an og2 endorsement. Because of the fundamental role that principals play in building strong schools for communities and students, and because their leadership has a significant impact on outcomes for students, the descriptions and examples focus on principals. However, where there are design differences for assistant principals and central office administrators, the differences are noted.

## System Overview

#### Administrator Evaluation and Support Framework

The evaluation and support system consists of multiple measures to paint an accurate and comprehensive picture of administrator performance. All administrators will be evaluated in four components, grouped into two major categories: Leadership Practice and Student Outcomes.

- 1. Leadership Practice Related Indicators: An evaluation of the core leadership practices and skills that positively affect student learning. This category is comprised of two components:
  - a) Observation of Leadership Performance and Practice (40%) as defined in the Common Core of Leading (CCL): Connecticut School Leadership Standards.
  - b) Stakeholder Feedback (10%) on leadership practice through surveys.
- 2. **Student Outcomes Related Indicators:** An evaluation of an administrator's contribution to student academic progress, at the school and classroom level. This category is comprised of two components:
  - a) Student Learning (45%) assessed in equal weight by: (a) progress on the academic learning measures in the state's accountability system for schools and (b) performance and growth on locally-determined measures.
  - b) Teacher Effectiveness Outcomes (5%) as determined by an aggregation of teachers' success with respect to Student Learning Objectives (SLOs)

Scores from each of the four components will be combined to produce a summative performance rating of *Exemplary*, *Proficient*, *Developing* or *Below Standard*. The performance levels are defined as:

Exemplary – Substantially exceeding indicators of performance

**Proficient** – Meeting indicators of performance

- *Developing*–Meeting some indicators of performance but not others
- *BelowStandard* Not meeting indicators of performance

#### **Process and Timeline**

This section describes the process by which administrators and their evaluators collect evidence about practice and results over the course of a year, culminating with a final rating and recommendations for continued improvement. The annual cycle (see **Figure 1** below) allows for flexibility in implementation and lends itself well to a meaningful and doable process. Often the evaluation process can devolve into a checklist of compliance activities that do little to foster improvement and leave everyone involved frustrated. To avoid this, the model encourages two things:

- That evaluators prioritize the evaluation process, spending more and better time in schools observing practice and giving feedback; and
- 2. That both administrators and evaluators focus on the depth and quality of the interactions that occur in the process, not just on completing the steps.

Each administrator participates in the evaluation process as a cycle of continuous improvement. The cycle is the centerpiece of state guidelines designed to have all educators play a more active, engaged role in their professional growth and development. For every administrator, evaluation begins with goal-setting for the school year, setting the stage for implementation of a goal-driven plan. The cycle continues with a Mid-Year Formative Review, followed by continued implementation. The latter part of the process offers administrators a chance to self-assess and reflect on progress to date, a step that informs the summative evaluation. Evidence from the summative evaluation and self-assessment become important sources of information for the administrator's subsequent goal setting, as the cycle continues into the subsequent year.

Superintendents can determine when the cycle starts. For example, many will want their principals to start the self-assessment process in the spring in order for goal-setting and plan development to take place prior to the start of the next school year. Others may want to concentrate the first steps in the summer months.

**Figure 1:** This is a typical timeframe:

Goal Setting & Planning

Mid-Year Review

**End-of-Year Review** 



Prior To School Year Year Mid-Year

Spring / End-of-

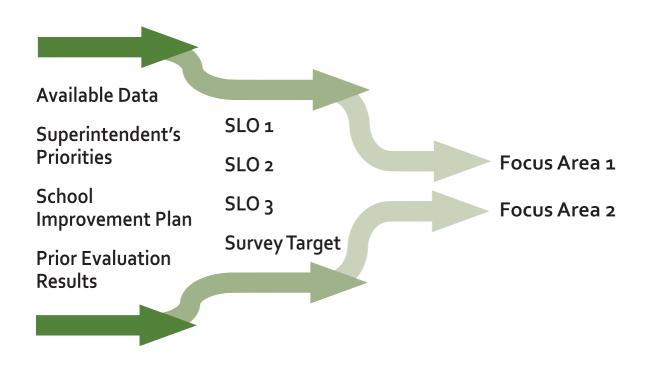
#### Step 1: Orientation and Context-Setting

# To begin the process, the administrator needs five things to be in place:

- 1. Student learning data are available for review by the administrator.
- 2. Stakeholder survey data are available for review by the administrator.
- 3. The superintendent has communicated his/her student learning priorities for the year.
- 4. The administrator has developed a school improvement plan that includes student learning goals.
- 5. The evaluator has provided the administrator with this document in order to orient her/ him to the evaluation process. Only #5 is required by the approved Guidelines for Educator Evaluation, but the data from #1-4 are essential to a robust goal-setting process.

#### Step 2: Goal-Setting and Plan Development

Before a school year starts, administrators identify three Student Learning Objectives (SLOs) and one survey target, drawing on available data, the superintendent's priorities, their school improvement plan and prior evaluation results (where applicable). They also determine two areas of focus for their practice. This is referred to as "3-2-1 goal-setting."



Smarter Balanced Assessments will be administered for the first time in the 2014-2015 academic year. These assessments are administered in Grades 3-8 and Grade 11. For the 2015-16 academic year, the required use of state test data is supspended.

Administrators should start with the outcomes they want to achieve. This includes setting three SLOs (see page 69 for details) and one target related to stakeholder feedback (see page 62 for details).

Then administrators identify the areas of focus for their practice *that will help them accomplish* their SLOs and survey targets, choosing from among the elements of the Connecticut School Leadership Standards. While administrators are rated on all six Performance Expectations, administrators are not expected to focus on improving their practice in all areas in a given year. Rather, they should identify two specific focus areas of growth to facilitate professional conversation about their leadership practice with their evaluator. It is likely that at least one and perhaps both, of the practice focus areas will be in instructional leadership, given its central role in driving student achievement. What is critical is that the administrator can connect improvement in the practice focus areas to the outcome goals and survey targets, creating a logical through-line from practice to outcomes.

Next, the administrator and the evaluator meet to discuss and agree on the selected out- come goals and practice focus areas. This is an opportunity to discuss the administrator's choices and to explore questions such as:

- Are there any assumptions about specific goals that need to be shared because of the local school context?
- Are there any elements for which proficient performance will depend on factors beyond the control of the principals? If so, how will those dependencies be accounted for in the evaluation process?
- What are the sources of evidence to be used in assessing an administrator's performance?

The evaluator and administrator also discuss the appropriate resources and professional learning needs to support the administrator in accomplishing his/her goals. Together, these components – the goals, the practice areas and the resources and supports – comprise an individual's evaluation and support plan. In the event of any disagreement, the evaluator has the authority and responsibility to finalize the goals, supports and sources of evidence to be used. The following completed form represents a sample evaluation and support plan.

The focus areas, goals, activities, outcomes and time line will be reviewed by the administrator's evaluator prior to beginning work on the goals. The evaluator may suggest additional goals as appropriate.

#### DOES THE DISTRICT HAVE A GOOD EVALUATION PLAN?

Here are some questions to consider in assessing whether an administrator's evaluation and support plan is likely to drive continuous improvement:

- 3. Are the goals clear and measurable so that an evaluator will know whether the administrator has achieved them?
- 4. Can the evaluator see a through line from district priorities to the school improvement plan to the evaluation and support plan?
- 5. Do the practice focus areas address growth needs for the administrator? Is at least one of the focus areas addressing instructional leadership?

# Sample Evaluation AND SUPPORT Plan

Adminstrator's Name \_\_\_\_\_\_ B

Key Findings from Student Achievement and Stakeholder Survey Data	Outcome Goals – 3 SLOs and 1 Survey	Leadership Practice Focus Areas (2)	Strategies	Evidence of Success	Additional Skills, Knowledge and Support Needed	Timeline for Measuring Goal Outcomes
75% of students report that teachers present material in a way that is easy for them to understand and learn from. EL Cohort Graduation Rate is 65% and the extended graduation rate is 70%.	SLO 1: Increase EL cohort graduation rate by 2 <sup>%</sup> and the extended graduation rate by 3 <sup>%</sup> .	Focus Area 1: Use assessments, data systems and accountability strategies to improve achievement, monitor and evaluate progress, close achievement gaps and communicate progress.  (PE: 2, E: C)	Develop Support Service SLOs to address intervention needs and strategies.	EL graduation rate increases by 2% over last year and the extended graduation rate increases by 3%.	Support needed in reaching out to the EL student population and families to increase awareness of the graduation requirements and benefits.	Credit status will be determined after summer school.
80% of students complete 10th grade with 12 credits.	SLO 2: 90% of students complete 10th grade with 12 credits.	Focus Area 2: Improve instruction for the diverse needs of all students; and collaboratively monitor and adjust curriculum and instruction. (PE: 2, E B) Use current data to monitor EL student progress and to target students for intervention.	Develop content teacher SLOs to address CT Common Core reading strategies and expectations	90% of students have at least 12 credits when entering the 11th grade.	Work with school counselors to ensure students are enrolled in credit earning courses in 9th and 10th grades and that deficient students are contacted re: summer remedial offerings.	
87% of 10th graders are proficient in reading, as evidenced by CAPT scores (if available).	SLO 3: 95% of students are reading at grade level at the end of 10th grade.		Provide teacher PL experiences as needed to target skills in differentiation of instruction.	STAR assessments indicate that 95% of students are reading on grade level at the end of 10th grade		

75% of students report that teachers present material in a way that is easy for them to understand and learn from. EL Cohort Graduation Rate is 65% and the extended graduation rate is 70%.	Survey 1: 90 <sup>%</sup> of students report that teachers present material in a way that makes it easy for them to understand and	go% of students report by survey response that teachers present material in a way they can understand and learn from.	
	learn.		

#### Step 3: Plan Implementation and Evidence Collection

As the administrator implements the plan, he/she and the evaluator both collect evidence about the administrator's practice. For the evaluator, this must include at least two and preferably more, school site visits. Periodic, purposeful school visits offer critical opportunities for evaluators to observe, collect evidence and analyze the work of school leaders. At a minimum, fall, winter and spring visits to the school leader's work site will provide invaluable insight into the school leader's performance and offer opportunities for ongoing feedback and dialogue.

Unlike visiting a classroom to observe a teacher, school site visits to observe administrator practice can vary significantly in length and setting. It is recommended that evaluators plan visits carefully to maximize the opportunity to gather evidence relevant to an administrator's practice focus areas. Further, central to this process is providing meaningful feedback based on observed practice: see the SEED website for forms that evaluators may use in recording observations and providing feedback. Evaluators should provide timely feedback after each visit.

Besides the school site visit requirement, there are no prescribed evidence requirements. The model relies on the professional judgment of the administrator and evaluator to determine appropriate sources of evidence and ways to collect evidence.

Building on the sample evaluation and support plan on page 49, this administrator's evaluator may want to consult the following sources of evidence to collect information about the administrator in relation to his or her focus areas and goals:

- Data systems and reports for student information
- Artifacts of data analysis and plans for response
- Observations of teacher team meetings
- Observations of administrative/leadership team meetings
- Observations of classrooms where the administrator is present
- Communications to parents and community
- Conversations with staff
- Conversations with students
- Conversations with families
- Presentations at Board of Education meetings, community

#### resource centers, parent groups etc.

Further, the evaluator may want to establish a schedule of school site visits with the administrator to collect evidence and observe the administrator's work. The first visit should take place near the beginning of the school year to ground the evaluator in the school context and the administrator's evaluation and support plan. Subsequent visits might be planned at two-to three-month intervals.

#### A note on the frequency of school site observations:

State guidelines call for an administrator's evaluation to include:

- 2 observations for each administrator.
- 4 observations for any administrator new to their district, school, the profession or who has received ratings of *developing* or *below standard*.

School visits should be frequent, purposeful and adequate for sustaining a professional conversation about an administrator's practice.

#### Step 4: Mid-Year Formative Review

Midway through the school year (especially at a point when interim student assessment data are available for review) is an ideal time for a formal checkin to review progress. In preparation for meeting:

- The administrator analyzes available student achievement data and considers progress toward outcome goals.
- The evaluator reviews observation and feedback forms to identify key themes for discussion.

The administrator and evaluator hold a Mid-Year Formative Conference, with explicit discussion of progress toward student learning targets, as well as any areas of performance related to standards of performance and practice. The meeting is also an opportunity to surface any changes in the context (e.g., a large influx of new students) that could influence accomplishment of outcome goals; goals may be changed at this point. **Mid-Year Conference Discussion Prompts** are available on the SEED website.

#### Step 5: Self-Assessment

In the spring, the administrator takes an opportunity to assess his/her practice on all 18 elements of the CCL: Connecticut School Leadership Standards. For each element, the administrator determines whether he/she:

- Needs to grow and improve practice on this element;
- Has some strengths on this element but needs to continue to grow and improve;
- Is consistently effective on this element; or

• Can empower others to be effective on this element.

The administrator should also review his/her focus areas and determine if he/she considers him/herself on track or not.

In some evaluation systems, self-assessment occurs later in the process after summative ratings but before goal setting for the subsequent year. In this model the administrator submits a self-assessment prior to the Endof-Year Summative Review as an opportunity for the self-reflection to inform the summative rating.

#### **Step 6: Summative Review and Rating**

The administrator and evaluator meet in the late spring to discuss the administrator's self- assessment and all evidence collected over the course of the year. While a formal rating follows this meeting, it is recommended that evaluators use the meeting as an opportunity to convey strengths, growth areas and their probable rating. After the meeting, the evaluator assigns a rating based on all available evidence.

# Ensuring Fairness and Accuracy: Evaluator Training, Monitoring and Auditing

All evaluators are required to complete training on the SEED evaluation and support model. The purpose of training is to provide evaluators of administrators with the tools that will result in evidence-based school site observations; professional learning opportunities tied to evaluation feedback, improved teacher effectiveness and student performance.

The CSDE will provide districts with training opportunities to support district evaluators of administrators in implementation of the model across their schools. Districts can adapt and build on these tools to provide comprehensive training and support to ensure that evaluators are proficient in conducting administrator evaluations.

School districts who have adopted the SEED model will be expected to engage in the CSDE sponsored multi-day training. This comprehensive training will give evaluators the opportunity to:

- Understand the various components of the SEED administrator evaluation and support system;
- Understand sources of evidence that demonstrate proficiency on the CCL Leader Evaluation Rubric;
- Establish a common language that promotes professionalism and a culture for learning through the lens of the CCL Leader Evaluation Rubric;
- Establish inter-rater reliability through calibrations of observer interpretations of evidence and judgments of leadership practice; and
- Collaborate with colleagues to deepen understanding of the content.

Participants in the training will have opportunities to interact with colleagues and engage in practice and *optional* proficiency exercises to:

Deepen understanding of the evaluation criteria;

- Define proficient leadership;
- Collect, sort and analyze evidence across a continuum of performance; and
- Determine a final summative rating across multiple indicators.

**PLEASE NOTE:** School districts who have a locally-developed evaluation and support plan can also choose to participate in the CSDE-sponsored training opportunities for evaluators, however if training opportunities are internally developed or contracted with a reputable vendor, the following are points for consideration:

## Points for District Consideration:

- Development or selection of an evaluation framework/rubric to measure and provide feedback on leader performance and practice
- Identification of criteria to demonstrate proficiency (optional)
- Provision of ongoing calibration activities
- Determination of frequency for proficiency status renewal if applicable

The evaluator completes the summative evaluation report, shares it with the administrator and adds it to the administrator's personnel file with any written comments attached that the administrator requests to be added within two weeks of receipt of the report.

Summative ratings must be completed for all administrators by June 30 of a given school year. Should state standardized test data not yet be available at the time of a final rating, a rating must be completed based on evidence that is available. When the summative rating for an administrator may be significantly impacted by state standardized test data or teacher effectiveness ratings, the evaluator should recalculate the administrator's summative rating when the data is available and submit the adjusted rating no later than September 15. This adjustment should take place before the start of the new school year so that prior year results can inform goal setting in the new school year.

**Initial ratings** are based on all available data and are made in the spring so that they can be used for any employment decisions as needed. Since some components may not be completed at this point, here are rules of thumb to use in arriving at a rating:

- If stakeholder survey results are not yet available, then the observation of practice rating should count for 50% of the preliminary rating.
- If the teacher effectiveness outcomes ratings are not yet available, then the student learning measures should count for 50% of the

- preliminary rating.
- If the state accountability measures are not yet available, then the Student Learning Objectives should count for the full assessment of student learning.
- If none of the summative student learning indicators can yet be assessed, then the evaluator should examine the most recent interim assessment data to assess progress and arrive at an assessment of the administrator's performance on this component.

## Support and Development

Evaluation alone cannot hope to improve leadership practice, teacher effectiveness and student learning. However, when paired with effective, relevant and timely support, the evaluation process has the potential to help move administrators along the path to exemplary practice.

#### **Evaluation-Informed Professional Learning**

Student success depends on effective teaching, learning and leadership. The CSDE vision for professional learning is that each and every Connecticut educator engages in continuous learning every day to increase professional effectiveness, resulting in positive outcomes for all students. For Connecticut's students to graduate college and career ready, educators must engage in strategically planned, well supported, standards-based, continuous professional learning focused on improving student outcomes.

Throughout the process of implementing Connecticut's SEED model, in mutual agreement with their evaluators all teachers will identify professional learning needs that support their goal and objectives. The identified needs will serve as the foundation for ongoing conversations about the teacher's practice and impact on student outcomes. The professional learning opportunities identified for each teacher should be based on the individual strengths and needs that are identified through the evaluation process. The process may also reveal areas of common need among teachers, which can then be targeted with school-wide or district-wide professional learning opportunities.

#### Points for District Consideration:

Professional learning that increases educator effectiveness and results for all students requires skillful leaders who develop capacity, advocate and create support systems for professional learning.

#### – Learning Forward, 2014

http://learningforward.org/standards/leadership#.Uxn-fD9dXuQ

- Develop Capacity for Learning and Leading- Systems that recognize and advance shared leadership promote leaders from all levels of the organization. Leaders work collaboratively with others to create a vision for academic success and set clear goals for student achievement based on educator and student learning data.
- Advocate for Professional Learning- As advocates of

- professional learning, leaders make their own career-long learning visible to others. They participate in professional learning within and beyond their own work environment. Leaders consume information in multiple fields to enhance their practice.
- Create Support Systems and Structures- Skillful leaders establish
  organizational systems and structures that support effective
  professional learning and ongoing continuous improvement. They
  equitably distribute resources to accomplish individual, team,
  school and school system goals through blended learning
  structures and promoting teacher collaboration and professional
  development through social media and other technological tools.

#### Improvement and Remediation Plans

If an administrator's performance is rated as *developing* or *below standard*, it signals the need for focused support and development. Districts must develop a system to support administrators not meeting the proficiency standard. Improvement and remediation plans should be developed in consultation with the administrator and his/her exclusive bargaining representative, when applicable, and be differentiated by the level of identified need and/or stage of development.

Districts may develop a system of stages or levels of support. For example:

- 1. Structured Support: An administrator would receive structured support when an area(s) of concern is identified during the school year. This support is intended to provide short- term assistance to address a concern in its early stage.
- **2. Special Assistance:** An administrator would receive special assistance when he/she earns an overall performance rating of *developing* or *below standard* and/or has received structured support. An educator may also receive special assistance if he/she does not meet the goal(s) of the structured support plan. This support is intended to assist an educator who is having difficulty consistently demonstrating proficiency.
- 3. Intensive Assistance: An administrator would receive intensive assistance when he/she does not meet the goal(s) of the special assistance plan. This support is intended to build the staff member's competency.

## Points for District Consideration:

#### Well-articulated Improvement and Remediation Plans:

- Clearly identify targeted supports, in consultation with the administrator, which may include specialized professional development, collegial assistance, increased supervisory observations and feedback, and/or special resources and strategies aligned to the improvement outcomes.
- Clearly delineate goals linked to specific indicators and domains within the observation of practice framework/rubric that specify exactly what the administrator must demonstrate at the conclusion of the Improvement and Remediation Plan in order to be

considered "proficient."

- Indicate a timeline for implementing such resources, support and other strategies, in the course of the same school year as the plan is developed. Determine dates for interim and final reviews in accordance with stages of support.
- Include indicators of success, including a rating of proficient or better at the conclusion of the improvement and remediation plan.

### Career Development and Growth

Rewarding exemplary performance identified through the evaluation process with opportunities for career development and professional growth is a critical step in both building confidence in the evaluation and support system itself and in building the capacity and skills of all leaders.

Examples of such opportunities include, but are not limited to: observation of peers; mentoring aspiring and early-career administrators; participating in development of administrator improvement and remediation plans for peers whose performance is *developing* or *below standard*; leading Professional Learning Communities; differentiated career pathways; and focused professional learning based on goals for continuous growth and development.

### Points for District Consideration:

- Align job descriptions to school leadership standards.
- Identify replicable practices and inform professional development.
- Support high-quality evaluation that aligns school accountability with teacher and principal evaluation and support.
- Provide focused targeted professional learning opportunities identified through the evaluation process and school/district needs.
- Ensure that the new principal role is sustainable. Explore ways to alleviate administrative and operational duties to allow for greater focus on the role of instructional leader.
- Recognize and reward effective principals.

## Leadership Practice Related Indicators

The Leadership Practice Related Indicators evaluate the administrator's knowledge of a complex set of skills and competencies and how these are applied in leadership practice. It is comprised of two components:

- Observation of Leadership Practice, which counts for 40%; and
- StakeholderFeedback, which counts for 10%.

### Component #1: Observation of Leadership Practice (40%)

An assessment of an administrator's leadership practice – by direct observation of practice and the collection of other evidence – is 40% of an administrator's summative rating.

Leadership practice is described in the Common Core of Leading (CCL) Connecticut School Leadership Standards adopted by the Connecticut State Board of Education in June of 2012, which use the national Interstate School Leaders Licensure Consortium (ISLLC) standards as their foundation and define effective administrative practice through six performance expectations.

- **1. Vision, Mission and Goals:** Education leaders ensure the success and achievement of all students by guiding the development and implementation of a shared vision of learning, a strong organizational mission and high expectations for student performance.
- **2. Teaching and Learning:** Education leaders ensure the success and achievement of all students by monitoring and continuously improving teaching and learning.
- 3. Organizational Systems and Safety: Education leaders ensure the success and achievement of all students by managing organizational systems and resources for a safe, high-performing learning environment.
- 4. Families and Stakeholders: Education leaders ensure the success and achievement of all students by collaborating with families and stakeholders to respond to diverse community interests and needs and to mobilize community resources.
- **5. Ethics and Integrity:** Education leaders ensure the success and achievement of all students by being ethical and acting with integrity.

**6.The Education System:** Education leaders ensure the success and achievement of all students and advocate for their students, faculty and staff needs by influencing systems of political, social, economic, legal and cultural contexts affecting education.

All six of these performance expectations contribute to successful schools, but research shows that some have a bigger impact than others. In particular, improving teaching and learning is at the core of what effective educational leaders do. As such, **Performance Expectation 2** (**Teaching and Learning**) comprises approximately half of the leadership practice rating and the other five performance expectations are equally weighted.

Figure 3: Leadership Practice – 6 Performance Expectations



These weightings should be consistent for all principals and central office administrators. For assistant principals and other school-based og2 certificate holders in non-teaching roles, the six performance expectations are weighed equally, reflecting the need for emerging leaders to develop the full set of skills and competencies in order to assume greater responsibilities as they move forward in their careers. While assistant principals' roles and responsibilities vary from school to school, creating a robust pipeline of effective principals depends on adequately preparing assistant principals for the principalship.

In order to arrive at these ratings, administrators are measured against the CCL Leader Evaluation Rubric which describes leadership actions across four performance levels for each of the six performance expectations and associated elements. The four performance levels are:

- **Exemplary:** The Exemplary Level focuses on the concepts of developing capacity for action and leadership beyond the individual leader. Collaboration and involvement from a wide range of staff, students and stakeholders is prioritized as appropriate in distinguishing Exemplary performance from Proficient performance.
- •Proficient: The rubric is anchored at the Proficient Level using the indicator language from the Connecticut School Leadership Standards. The specific indicator language is highlighted in bold at the Proficient level.
- **Developing:** The Developing Level focuses on leaders with a general knowledge of leader- ship practices but most of those practices do not

necessarily lead to positive results.

**Below Standard:** The Below Standard Level focuses on a limited understanding of leader- ship practices and general inaction on the part of the leader.

Two key concepts, indicated by bullets, are often included as indicators. Each concept demonstrates a continuum of performance across the row, from *below standard* to *exemplary*.

**Examples of Evidence** are provided for each element of the rubric. While these Examples of Evidence can be a guide for evaluator training and discussion, they are only examples and should not be used as a checklist. As evaluators learn and use the rubric, they should review these Examples of Evidence and generate additional examples from their own experience that could also serve as evidence of Proficient practice.

# Strategies for Using the CCL Leader Evaluation Rubric:

**Helping administrators get better:** The rubric is designed to be developmental in use. It contains a detailed continuum of performance for every indicator within the CCL: Connecticut School Leadership Standards in order to serve as a guide and resource for school leaders and evaluators to talk about practice, identify specific areas for growth and development, and have language to use in describing what improved practice would be.

Making judgments about administrator practice: In some cases, evaluators may find that a leader demonstrates one level of performance for one concept and a different level of performance for a second concept within a row. In those cases, the evaluator will use judgment to decide on the level of performance for that particular indicator.

Assigning ratings for each performance expectation: Administrators and evaluators will not be required to complete this rubric at the Indicator level for any self-assessment or evaluation process. Evaluators and administrators will review performance and complete evaluation detail at the Performance Expectation level and may discuss performance at the Element level, using the detailed Indicator rows as supporting information as needed. As part of the evaluation process, evaluators and school leaders should identify a few specific areas for ongoing support and growth.

Assessing the practice of administrators other than principals: All indicators of the evaluation rubric may not apply to assistant principals or central office administrators. Districts may generate ratings using evidence collected from applicable indicators in the CCL: Connecticut School Leadership Standards<sup>8</sup>.

<sup>2</sup> Central Office Administrators have been given an additional year before being required to participate in Connecticut's new evaluation and support system while further guidance is being developed. All Central Office Administrators will be required to participate in the new system in the 2015-2016 school year.

#### Performance Expectation 1: Vision, Mission and Goals

Education leaders ensure the success and achievement of all students by guiding the development and implementation of a shared vision of learning, a strong organizational mission and high expectations for student performance.

#### **Element A: High Expectations for All**

Leaders\* ensure that the creation of the vision, mission and goals establishes high expectations for all students and staff\*\*.

#### The Leader...

Indicator	Below Standard	Developing	Proficient	Exemplary
1. Information & analysis shape vision, mission and goals	relies on their own knowledge and assumptions to shape school- wide vision, mission and goals.	uses data to set goals for students. shapes a vision and mission based on basic data and analysis.	uses varied sources of information and analyzes data about current practices and outcomes to shape a vision, mission and goals.	uses a wide range of data to inform the development of and to collaboratively track progress toward achieving the vision, mission and goals.
2. Alignment to policies	does not align the school's vision, mission and goals to district, state or federal policies.	establishes school vision, mission and goals that are partially aligned to district priorities.	aligns the vision, mission and goals of the school to district, state and federal policies.	builds the capacity of all staff to ensure the vision, mission and goals are aligned to district, state and federal policies.

<sup>\*</sup>Leader: Connecticut School Leaders who are employed under their immediate administrator og2 certificate (e.g., curriculum coordinator, principal, assistant principal, department head and other supervisory positions.)

#### Arriving at a Leadership Practice Summative Rating

Summative ratings are based on the evidence for each performance

<sup>\*\*</sup>Staff: All educators and non-certified staff

expectation in the CCL Leader Evaluation Rubric. Evaluators collect written evidence about and observe the administrator's leadership practice across the six performance expectations described in the rubric. Specific attention is paid to leadership performance areas identified as needing development.

This is accomplished through the following steps, undertaken by the administrator being evaluated and by the evaluator completing the evaluation:

The administrator and evaluator meet for a Goal-Setting Conference to identify focus areas for development of the administrator's leadership practice.

- 1. The administrator collects evidence about his/her practice and the evaluator collects evidence about administrator practice with a particular emphasis on the identified focus areas for development. Evaluators of administrators must conduct at least two school site observations for any administrator and should conduct at least four school site observations for administrators who are new to their district, school, the profession or who have received ratings of developing or below standard.
- 2. The administrator and evaluator hold a Mid-Year Formative Conference with a focused discussion of progress toward proficiency in the focus areas identified as needing development.
- 3. Near the end of the school year, the administrator reviews all information and data collected during the year and completes a summative self-assessment for review by the evaluator, identifying areas of strength and continued growth, as well as progress on the focus areas.
- 4. The evaluator and the administrator meet to discuss all evidence collected to date. Following the conference, the evaluator uses the preponderance of evidence to assign a summative rating of exemplary, proficient, developing or below standard for each performance expectation. Then the evaluator assigns a total practice rating based on the criteria in the chart below and generates a summary report of the evaluation before the end of the school year.

#### **Principals and Central Office Administrators:**

Exemplary	Proficient	Developing	Below Standard
Exemplary on Teaching and Learning +	At least <i>Proficient</i> on Teaching and Learning +	At least  Developing on  Teaching and  Learning  +	Below Standard on Teaching and Learning or

Exemplary on at least At least *Proficient* on At least Developing Below Standard on at least 3 other 2 other performance on at least 3 other at least 3 other expectations performance performance performance expectations expectations expectations No rating below No rating below Proficient on any performance Developing on any performance expectation expectation

### Assistant Principals and Other School-Based Administrators:

Exemplary	Proficient	Developing	Below Standard
Exemplary on at least half of measured performance expectations	At least <i>Proficient</i> on at least a majority of performance expectations	At least <i>Developing</i> on at least a majority of performance expectations	Below Standard on at least half of performance expectations
No rating below Proficient on any performance expectation	No rating below Developing on any performance expectation		

#### Component #2: Stakeholder Feedback (10%)

Feedback from stakeholders – assessed by administration of a survey with measures that align to the CCL: Connecticut School Leadership Standards – is 10% of an administrator's summative rating.

For each administrative role, the stakeholders surveyed should be those in the best position to provide meaningful feedback. For school-based administrators, stakeholders solicited for feedback must include teachers and parents, but may include other stakeholders (e.g., other staff, community members, students, etc.). If surveyed populations include students, they can provide valuable input on school practices and climate for inclusion in evaluation of school-based administrative roles.

#### Applicable Survey Types

There are several types of surveys – some with broader application for schools and districts – that align generally with the areas of feedback that are relevant for administrator evaluation. These include:

**Leadership practice surveys** focus directly on feedback related to a leader's performance and the impact on stakeholders. Leadership Practice Surveys for principals and other administrators are available and there are also a number of instruments that are not specific to the education sector, but rather probe for information aligned with

broader leadership competencies that are also relevant to Connecticut administrators' practice. Typically, leadership practice surveys for use in principal evaluations collect feedback from teachers and other staff members.

- •School practice surveys capture feedback related to the key strategies, actions and events at a school. They tend to focus on measuring awareness and impact from stakeholders, which can include faculty and staff, students, and parents.
- •School climate surveys cover many of the same subjects as school practice surveys but are also designed to probe for perceptions from stakeholders on the school's prevailing attitudes, standards and conditions. They are typically administered to all staff as well as to students and their family members.

To ensure that districts use effective survey instruments in the administrator evaluation process, and to allow educators to share results across district boundaries, the CSDE has adopted recommended survey instruments as part of the SEED state model for administrator evaluation and support. Panorama Education developed the surveys for use in the State of Connecticut, and districts are strongly encouraged to use these state model surveys.

See the SEED website for examples of each type of survey as well as sample questions that align to the CCL: Connecticut School Leadership Standards. See the SEED website for **Panorama Education surveys.** 

The survey(s) selected by a district for gathering feedback must be valid (that is, the instrument measures what it is intended to measure) and reliable (that is, the use of the instrument is consistent among those using it and is consistent over time). In order to minimize the burden on schools and stakeholders, the surveys chosen need not be implemented exclusively for purposes of administrator evaluation, but may have broader application as part of teacher evaluation systems, school-or district-wide feedback and planning or other purposes. Adequate participation and representation of school stakeholder population is important; there are several strategies districts may choose to use to ensure success in this area, including careful timing of the survey during the year, incentivizing participation and pursuing multiple means of soliciting responses.

Any survey selected must align to some or all of the CCL: Connecticut School Leadership Standards, so that feedback is applicable to measuring performance against those standards. In most cases, only a subset of survey measures will align explicitly to the Leadership Standards, so administrators and their evaluators are encouraged to select relevant portions of the survey's results to incorporate into the evaluation and support model.

For each administrative role, stakeholders providing feedback might include:

### SCHOOL-BASED ADMINISTRATORS

#### **Principals:**

All family members All teachers and staff members All students

#### Assistant Principals and other school-based administrators:

All or a subset of family members All or a subset of teachers and staff members All or a subset of students

### CENTRAL OFFICE ADMINISTRATORS

Line managers of instructional staff (e.g., Assistant/Regional Superintendents):

Principals or principal supervisors Other direct reports Relevant family members

Leadership for offices of curriculum, assessment, special services and other central academic functions:

Principals
Specific subsets of teachers
Other specialists within
the district Relevant
family members

Leadership for offices of finance, human resources and legal/employee relations offices and other central shared services roles

Principals
Specific subsets of teachers
Other specialists within the district

#### Stakeholder Feedback Summative Rating

Ratings should reflect the degree to which an administrator makes growth on feedback measures, using data from the prior year or beginning of the year as a baseline for setting a growth target.

#### Exceptions to this include:

- •Administrators with high ratings already, in which case, the rating should reflect the degree to which measures remain high.
- Administrators new to the role, in which case, the rating should be based on a reasonable target, using district averages or averages of schools in similar situations.

This is accomplished in the following steps, undertaken by the administrator being evaluated and reviewed by the evaluator:

- 1. Select appropriate survey measures aligned to the CCL: Connecticut School Leadership Standards.
- 2. Review baseline data on selected measures, which may require a fall administration of the survey in year one.
- Set 1 target for growth on selected measures (or performance on selected measures when growth is not feasible to assess or performance is already high).
- 4. Later in the school year, administer surveys to relevant stakeholders.
- 5. Aggregate data and determine whether the administrator achieved the established target.
- 6. Assign a rating, using this scale:

Exemplary	Proficient	Developing	Below Standard
Substantially exceeded target	Met target	Made substantial progress but did not meet target	Made little or no progress against target

Establishing what results in having "substantially exceeded" the target or what constitutes "substantial progress" is left to the discretion of the evaluator and the administrator being evaluated in the context of the target being set. However, more than half of the rating of an administrator on stakeholder feedback must be based on an assessment of improvement overtime.

### Examples of Survey Applications

#### Example #1:

**School #1** has mid-range student performance results and is working diligently to improve out-comes for all students. As part of a district-wide initiative, the school administers a climate survey to teachers, students and family members. The results of this survey are applied broadly to inform school and district planning as well as administrator and teacher evaluations. Baseline data from the previous year's survey show general high performance with a few significant gaps in areas aligned to the CCL: Connecticut School Leadership Standards. The principal, district Superintendent and the school leadership team selected one area of focus – building expectations for student achievement – and the principal identified leadership actions related to this focus area which are aligned with the CCL: Connecticut School Leadership Standards. At the end of the year, survey results showed that, although improvement was made, the school failed to meet its target.

Measure and Target	Results (Target met?)	
Percentage of teachers and family members agreeing or strongly agreeing with the statement "Students are challenged to meet high expectations at the school" would increase from 71% to 77%.	No; results at the end of the year showed an increase of 3 <sup>%</sup> to 74 <sup>%</sup> of respondents agreeing or strongly agreeing with the statement.	
Stakeholder Feedback Rating: "Developing"		

#### Example #2:

**School #2** is a low-performing school in a district that has purchased and implemented a 360° tool measuring a principal's leadership practice which collects feedback from teachers, the principal and the principal's supervisor. The resulting scores from this tool are incorporated in the district's administrator evaluation and support system as stakeholder input.

Baseline data from the prior year reflects room for improvement in several areas and the principal, her supervisor and the school leadership team decides to focus on ensuring a safe, high performing learning environment for staff and students (aligned with Performance Expectation #3). Together, the principal and her supervisor focus on the

principal's role in establishing a safe, high-performing environment and identify skills to be developed that are aligned to this growth area. They then set a target for improvement based on specific measures in the survey, aiming for an increase of 7% in the number of stakeholders who agreed or strongly agreed that that there was growth in the identified area. Results at the end of the school year show that the principal had met her target, with an increase of 9%.

Measure and Target	
centage of teachers, family members	

Percentage of teachers, family members and other respondents agreeing or strongly agreeing that the principal had taken effective action to establish a safe, effective learning environment would increase from 71% to 78%.

#### Results (Target met?)

Yes; results at the end of the year showed an increase of 9% to 80% of respondents agreeing or strongly agreeing.

#### Stakeholder Feedback Rating: "Proficient"

The Student Outcomes Related Indicators capture the administrator's impact on student learning and comprise half of the final rating.

### Student Outcomes Related Indicators includes two components:

- Student Learning, which counts for 45%; and
- •Teacher Effectiveness Outcomes, which counts for 5%.

#### Component #3: Student Learning (45%)

Student learning is assessed in equal weight by: (a) performance and progress on the academic learning measures in the state's accountability system for schools and (b) performance and growth on locally-determined measures. Each of these measures will have a weight of 22.5% and together they will account for 45% of the administrator's evaluation.

#### State Measures of Academic Learning

With the state's new school accountability system, a school's SPI—an average of student performance in all tested grades and subjects for a given school—allows for the evaluation of school performance across all tested grades, subjects and performance levels on state tests. The goal for all Connecticut schools is to achieve an SPI rating of 88, which indicates that on average all students are at the 'target' level.

### Currently, the state's accountability system<sup>9</sup> includes two measures of student academic learning:

**1. School Performance Index (SPI) progress** – changes from baseline in student achievement on Connecticut's standardized assessments.

**PLEASE NOTE:** SPI calculations will not be available for the 2015-16 school year due to the transition from state legacy tests to the Smarter Balanced Assessment. Therefore, 45% of an administrator's rating for Student Learning will be based on student growth and performance on

locally determined measures.

**2. SPI progress for student subgroups –** changes from baseline in student achievement for subgroups on Connecticut's standardized assessments.

<sup>3</sup> All of the current academic learning measures in the state accountability system assess status achievement of students or changes in status achievement from year to year. There are no true growth measures. If the state adds a growth measure to the accountability model, it is recommended that it count as 50% of a principal's state academic learning rating in Excelling schools, 60% in Progressing and Transition schools, and 70% in Review and Turnaround schools.

For a complete definition of Connecticut's measures of student academic learning,

including a definition of the SPI see the SEED website.

Yearly goals for student achievement should be based on approximately 1/12 of the growth needed to reach 88, capped at 3 points per year. See below for a sample calculation to determine the SPI growth target for a school with an SPI rating of 52.

$$\frac{88 - 52}{12} = 3$$

Evaluation ratings for administrators on these state test measures are generated as follows:

Step 1: Ratings of SPI Progress are applied to give the administrator a score between 1 and 4, using the table below:

#### SPI Progress (all students and subgroups)

SPI>=88	Did not Maintain	Maintain		
	1	4		
SPI<88	< 50 <sup>%</sup> target progress	50-99 <sup>%</sup> target progress	100-125 <sup>%</sup> target progress	> 125 <sup>%</sup> target progress
	1	2	3	4

**PLEASE NOTE:** Administrators who work in schools with two SPIs will use the average of the two SPI ratings to apply for their score.

Step 2: Scores are weighted to emphasize improvement in schools below the State's SPI target of 88 and to emphasize subgroup progress and performance in schools above the target. While districts may weigh the two measures according to local priorities for administrator evaluation, the following weights are recommended:

\*Subgroup(s) must exist in year prior and in year of evaluation

#### Below is a sample calculation for a school with two subgroups:

Measure	Score	Weight	Summary Score
SPI Progress	3	.8	2.4
SPI Subgroup 1 Progress	2	.1	.2
SPI Subgroup 2 Progress	2	.1	.2
	·	TOTAL	2.8

**Step 3:** The weighted scores in each category are summed, resulting in an overall state test rating that is scored on the following scale:

Exemplary	Proficient	Developing	Below Standard
At or above 3.5	2.5 to 3.4	1.5 to 2.4	Less than 1.5

All protections related to the assignment of school accountability ratings (e.g., the minimum number of days a student must be enrolled in order for that student's scores to be included in an accountability measure) shall apply to the use of state test data for administrator evaluation.

For any school that does not have tested grades (such as a K-2 school), the entire 45% of an administrator's rating on student learning indictors is based on the locally-determined indicators described below.

### Locally-Determined Measures (Student Learning Objectives)

Administrators establish three Student Learning Objectives (SLOs) on measures they select. In selecting measures, certain parameters apply:

- •All measures must align to Common Core State Standards and Connecticut Content Standards. In instances where there are no such standards that apply to a subject/grade level, districts must provide evidence of alignment to research-based learning standards.
- •At least one of the measures must focus on student outcomes from subjects and/or grades not assessed on state-administered assessments.
- •For administrators in high school, one measure must include the cohort graduation rate and the extended graduation rate, as defined in the State's approved application for flexibility under the Elementary and Secondary Education Act. All protections related to the assignment of school accountability ratings for cohort graduation rate and extended

- graduation rate shall apply to the use of graduation data for principal evaluation.
- •For administrators assigned to a school in "review" or "turnaround" status, indicators will align with the performance targets set in the school's mandated improvement plan.

	SLO 1	SLO <sub>2</sub> SLO <sub>3</sub>
Elementary or Middle School Principal	Non-tested subjects or grades	Broad discretion
High School Principal	Graduation (meets the non- tested grades or subjects	Broad discretion
Elementary or Middle School AP	Non-tested subjects or grades	Broad discretion: Indicators may focus on student results from a subset of teachers, grade levels or subjects, consistent with the job responsibilities of the assistant principal being evaluated.
High School AP	Graduation (meets the non- tested grades or subjects requirement)	Broad discretion: Indicators may focus on student results from a subset of teachers, grade levels or subjects, consistent with the job responsibilities of the assistant principal being evaluated.
Central Office Administrator	(meets the non-tested grades or subjects requirement) Indicators may be based on results in the group of schools, group of students or subject area most relevant to the administrator's job responsibilities, or on district-wide student learning results.	

Beyond these parameters, administrators have broad discretion in selecting indicators, including, but not limited to:

- •Student performance or growth on state-administered assessments and/or district-ad- opted assessments not included in the state accountability measures (e.g., commercial content area assessments, Advanced Placement examinations, International Baccalaureate examinations).
- •Students' progress toward graduation in the school using strong predictive indicators, including but not limited to 9th and/or 10th grade credit accumulation and/or the percentage of students that pass 9th and/or 10th grade subjects most commonly associated with graduation.

•Students' performance or growth on school-or classroom-developed assessments in subjects and grade levels for which there are not available state assessments. Below are a few examples of indicators, goals and SLOs for administrators:

Grade Level	SLO
2nd Grade	Among second graders who remain enrolled in school and in good attendance from September to May, 80% will make at least one year's growth in reading as measured by MAP/NWEA assessments.
Middle School Science	78% of students will attain <i>proficient</i> or higher on the science inquiry strand of the CMT in May.
High School	9th grade students will accumulate sufficient credits to be in good standing as sophomores by June.
Central Office Administrator	By June 1, 2014, the percentage of grade 3 students across the district (in all 5 elementary schools) reading at or above grade level will improve from 78% to 85%.  (Curriculum Coordinator)

The process for selecting measures and creating SLOs should strike a balance between alignment to district student learning priorities and a focus on the most significant school-level student learning needs. To do so, it is critical that the process follow a pre-determined timeline.

- •First, the district establishes student learning priorities for a given school year based on available data. These may be a continuation for multi-year improvement strategies or a new priority that emerges from achievement data.
- •The administrator uses available data to craft an improvement plan for the school/area. This is done in collaboration with other stakeholders and includes a manageable set of clear student learning targets.
- •The administrator chooses student learning priorities for her/his own evaluation that are (a) aligned to district priorities (unless the school is already doing well against those priorities) and (b) aligned with the school improvement plan.
- The administrator chooses measures that best assess the priorities and develops clear and measurable SLOs for the chosen assessments/indicators (see the Administrator's SLO Handbook, SLO

Form and SLO Quality Test).

- •The administrator shares the SLOs with her/his evaluator, informing a conversation designed to ensure that:
  - The objectives are adequately ambitious.
  - There is adequate data that can be collected to make a fair judgment about whether the administrator met the established objectives.
  - The objectives are based on a review of student characteristics (e.g., mobility, attendance, demographic and learning characteristics) relevant to the assessment of the administrator against the objective.
  - The professional resources are appropriate to supporting the administrator in meeting the performance targets.
- •The administrator and evaluator collect interim data on the SLOs to inform a mid-year conversation (which is an opportunity to assess progress and, as needed, adjust targets) and summative data to inform summative ratings.

### Based on this process, administrators receive a rating for this portion, as follows

Exemplary	Proficient	Developing	Below Standard
Met all 3 objectives and substantially exceeded at least 2 targets	Met 2 objectives and made at least substantial progress on the 3rd	Met 1 objective and made substantial progress on at least 1 other	Met o objectives OR Met 1 objective and did not make substantial progress on either of the other 2

#### **Arriving at Student Learning Summative Rating**

To arrive at an overall student learning rating, the ratings for the state assessment and the locally-determined ratings in the two components are plotted on this matrix:

		State Measures of Academic Learning			
		4	3	2	1
Locally Determined Measures of Academic	4	Rate Exemplary	Rate Exemplary	Rate Proficient	Gather further information
	3	Rate Exemplary	Rate Proficient	Rate Proficient	Rate Developing
	2	Rate Proficient	Rate Proficient	Rate Developing	Rate Developing

Learning 1	Gather further information	Rate Developing	Rate Developing	Rate Below Standard
------------	----------------------------------	--------------------	--------------------	------------------------

### Component #4: Teacher Effectiveness Outcomes (5%)

Teacher effectiveness outcomes – as measured by an aggregation of teachers' student learning objectives (SLOs) – make up 5% of an administrator's evaluation.

Improving teacher effectiveness outcomes is central to an administrator's role in driving improved student learning. That is why, in addition to measuring the actions that administrators take to increase teacher effectiveness – from hiring and placement to ongoing professional learning to feedback on performance – the administrator evaluation and support model also assesses the outcomes of all of that work.

As part of Connecticut's teacher evaluation state model, teachers are assessed in part on their accomplishment of SLOs. This is the basis for assessing administrators' contribution to teacher effectiveness outcomes. In order to maintain a strong focus on teachers setting ambitious SLOs for their evaluation, it is imperative that evaluators of administrators discuss with the administrator their strategies in working with teachers to set SLOs. Without attention to this issue, there is a substantial risk of administrators not encouraging teachers to set ambitious SLOs.

Exemplary	Proficient	Developing	Below Standard
> 80% of teachers are	> 60% of teachers are	> 40% of teachers are	< 40% of teachers are
rated proficient or	rated proficient or	rated proficient or	rated proficient or
exemplary on the	exemplary on the	exemplary on the	exemplary on the
student learning	student learning	student learning	student learning
objectives portion	objectives portion	objectives portion	objectives portion
of their evaluation	of their evaluation	of their evaluation	of their evaluation

- •Central Office Administrators will be responsible for the teachers under their assigned role.
- All other administrators will be responsible for the teachers they directly evaluate.

### Summative Administrator Evaluation Rating

**Summative Scoring** 

#### Every educator will receive one of four performance\* ratings:

- 1. Exemplary: Substantially exceeding indicators of performance
- 2. **Proficient:** Meeting indicators of performance
- 3. Developing: Meeting some indicators of performance but not others
- 4. **Below standard:** Not meeting indicators of performance

<sup>\*</sup>The term "performance" in the above shall mean "progress as defined by specified indicators." Such indicators shall be mutually agreed upon, as applicable. Such progress shall be demonstrated by evidence (see Appendix 2).

Proficient represents fully satisfactory performance. It is the rigorous standard expected for most experienced administrators. Specifically, proficient administrators can be characterized as:

- Meeting expectations as an instructional leader;
- Meeting expectations in at least 3 other areas of practice;
- Meeting and making progress on 1 target related to stakeholder feedback;
- Meeting state accountability growth targets on tests of core academic subjects;
- Meeting and making progress on 3 student learning objectives aligned to school and district priorities; and
- Having more than 60% of teachers proficient on the student growth portion of their evaluation.

### Supporting administrators to reach proficiency is at the very heart of this evaluation model.

Exemplary ratings are reserved for performance that significantly exceeds proficiency and could serve as a model for leaders district-wide or even statewide. Few administrators are expected to demonstrate exemplary performance on more than a small number of practice elements.

A rating of *developing* means that performance is meeting proficiency in some components but not others. Improvement is necessary and expected and two consecutive years at the developing level is, for an experienced administrator, a cause for concern. On the other hand, for administrators in their first year, performance rating of *developing* is expected. If, by the end of three years, performance is still rated *developing*, there is cause for concern.

A rating of *below standard* indicates performance that is below proficient on all components or unacceptably low on one or more components.

### Determining Summative Ratings

#### The rating will be determined using the following steps:

- Determining a Leader Practice Rating;
- 2. Determining an Student Outcomes Rating; and
- 3. Combining the two into an overall rating using the Summative Matrix.

#### Each step is illustrated below:

### A. PRACTICE: Leadership Practice (40%) + Stakeholder Feedback (10%) = 50%

The practice rating derives from an administrator's performance on the six performance expectations of the Common Core of Leading Evaluation Rubric (CCL) and the one stakeholder feedback target. The observation of administrator performance and practice counts for 40% of the total rating and stakeholder feedback counts for 10% of the total rating. Simply multiply these weights by the component scores to get the category points. The points are then translated to a rating using the rating table below.

Component	Score (1-4)	Weight	Summary Score
Observation of Leadership Practice	2	40	80
Stakeholder Feedback	3	10	30

TOTAL LEADER PRACTICE-RELATED POINTS

110

Leader Practice-Related Points	Leader Practice-Related Rating
50-80	Below Standard
81-126	Developing
127-174	Proficient
175-200	Exemplary

# B. OUTCOMES: Student Learning (45%) + Teacher Effectiveness Outcomes (5%) = 50%

The outcomes rating is derived from student learning – student performance and progress on academic learning measures in the state's accountability system (SPI) and student learning objectives – and teacher effectiveness outcomes. As shown in the **Summative Rating Form**, state reports provide an assessment rating and evaluators record a rating for the student learning objectives agreed to in the beginning of the year. Simply multiply

these weights by the component scores to get the category points. The points are then translated to a rating using the rating table page 82.

Component	Score (1-4)	Weight	Points (score x weight)
Student Learning (SPI Progress and SLOs)	3	45	135
Teacher Effectiveness Outcomes	2	5	10

TOTAL STUDENT OUTCOMES-RELATED POINTS

145

Student Outcomes Related Indicators Points	Student Outcomes Related Indicators Rating
50-80	Below Standard
81-126	Developing
127-174	Proficient
175-200	Exemplary

#### C. OVERALL: Leader Practice + Student Outcomes

The overall rating combines the practice and outcomes ratings using the matrix below. Using the ratings determined for each major category: Student Outcomes-Related Indicators and Leader Practice-Related Indicators, follow the respective column and row to the center of the matrix. The point of intersection indicates the summative rating. For the example provided, the Leader Practice-Related rating is developing and the Student Outcomes-Related rating is proficient. The summative rating is therefore proficient.

If the two major categories are highly discrepant (e.g., a rating of *exemplary* for Leader Practice and a rating of *below standard* for Student Outcomes), then the evaluator should examine the data and gather additional information in order to determine a summative rating.

		Overall Leader Practice Rating			
		4	3	2	1
Overall Student Outcomes Rating	4	Rate Exemplary	Rate Exemplary	Rate Proficient	Gather further information
	3	Rate Exemplary	Rate Proficient	Rate Proficient	Rate Developing
	2	Rate Proficient	Rate Proficient	Rate Developing	Rate Developing
	1	Gather further information	Rate Developing	Rate Developing	Rate Below Standard

### Adjustment of Summative Rating:

Summative ratings must be completed for all administrators by June 30 of a given school year. Should state standardized test data not yet be available at the time of a summative rating, a rating must be completed based on evidence that is available. When the summative rating for an administrator may be significantly affected by state standardized test data, the evaluator should recalculate the administrator's final summative rating when the data is available and submit the adjusted rating not later than September 15. These adjustments should inform goal setting in the new school year.

#### **Definition of Effectiveness and Ineffectiveness**

Each district shall define effectiveness and ineffectiveness utilizing a pattern of summative ratings derived from the new evaluation system. A pattern may consist of a pattern of one rating. The state model recommends the following patterns:

Novice administrators shall generally be deemed effective if said administrator receives at least two sequential proficient ratings, one of which must be earned in the fourth year of a novice administrator's career. A *below standard* rating shall only be permitted in the first year of a novice administrator's career, assuming a pattern of growth of developing in year

two and two sequential proficient ratings in years three and four.

An experienced administrator shall generally be deemed ineffective if said administrator receives at least two sequential *developing* ratings or one *below standard* rating at any time.

### Dispute-Resolution Process

The local or regional board of education shall include a process for resolving disputes in cases where the evaluator and administrator cannot agree on goals/objectives, the evaluation period, feedback or the professional development plan. When such agreement cannot be reached, the issue in dispute will be referred for resolution to a subcommittee of the professional development and evaluation committee (PDEC). The superintendent and the respective collective bargaining unit for the district will each select one representative from the PDEC to constitute this subcommittee, as well as a neutral party, as mutually agreed upon between the superintendent and the collective bargaining unit. In the event that the designated committee does not reach a unanimous decision, the issue shall be considered by the superintendent whose decision shall be binding (see Appendix 2).