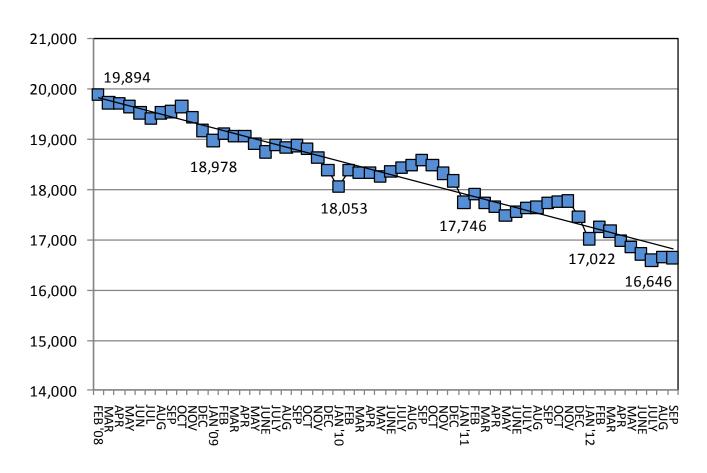
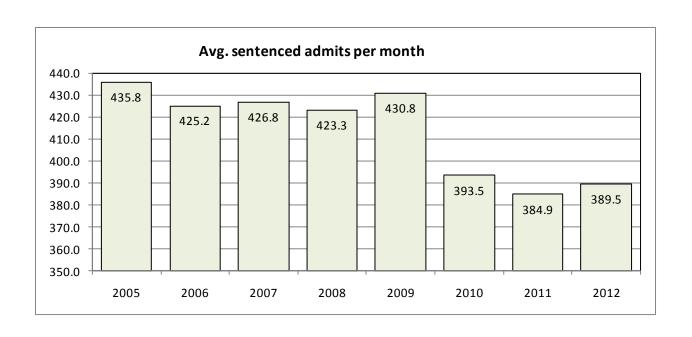
RREC – The Public Policy Perspective

Mike Lawlor, Undersecretary
Criminal Justice Policy & Planning Division
Office of Policy and Management

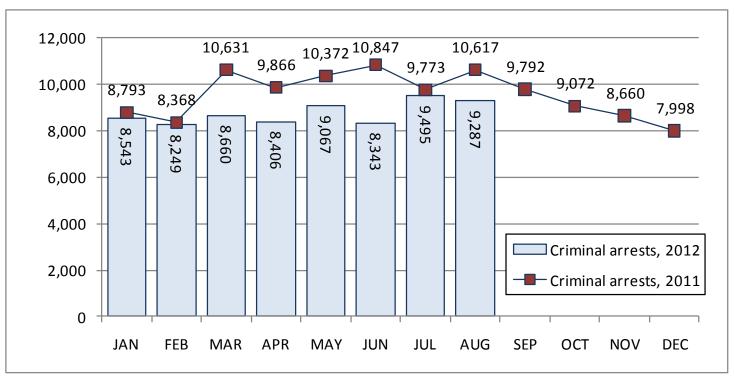
Connecticut's prison population since February 2008

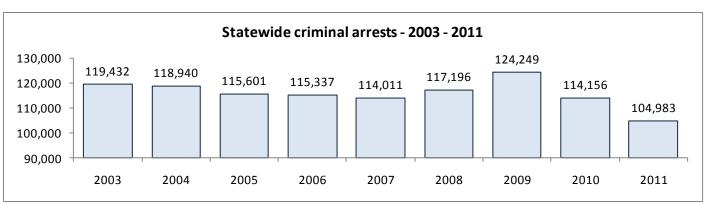


Average sentenced admits per month

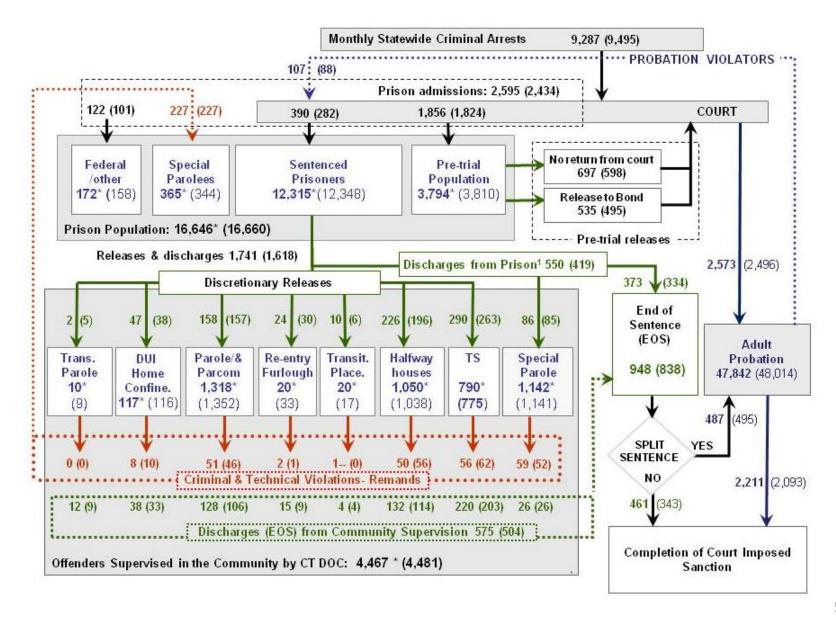


Monthly Criminal Arrests in CT

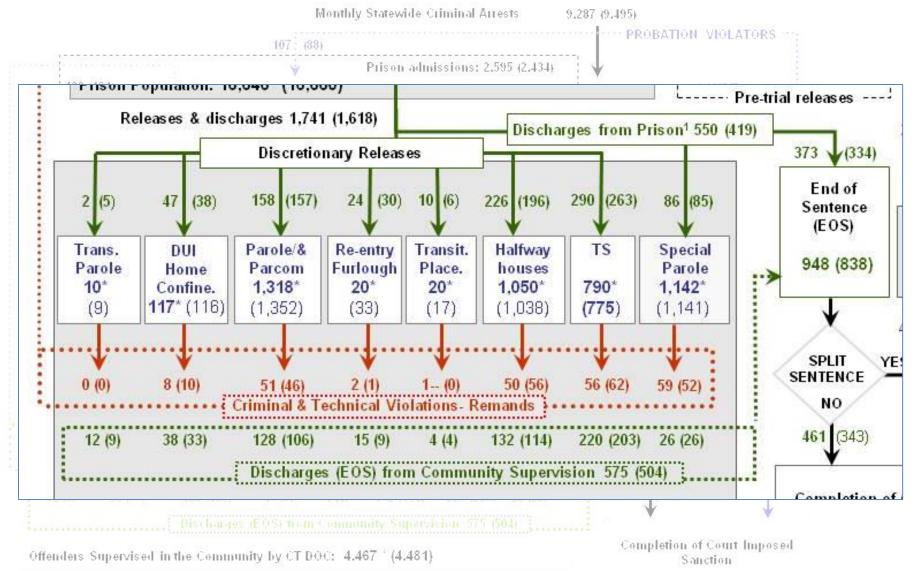




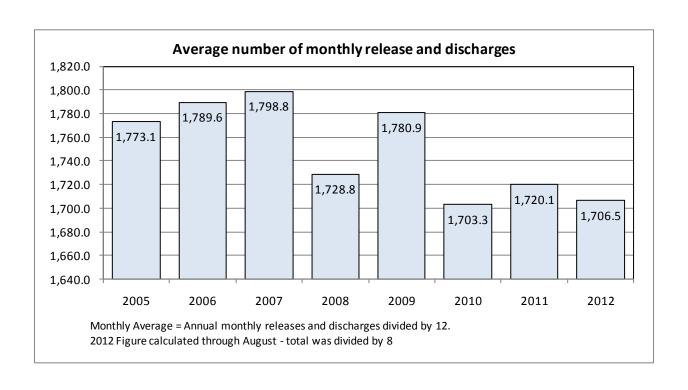
System Chart – Monthly Indicators Report, September 2012



Releases and discharges - Monthly Indicators Report, Sept. 2012



Average releases and discharges per month



								Actual	Estimated		Percent	
			TPAI	Sentence,	Suspended	Date	Last DOC	release	min. release	Actual days	incarcera	
	Imnate id	Name	score	days	after, days	sentenced	admit	date	date	incarcerated	ted	Release type
1	95277	WILSON,MARVIN	5	2920	2190	5/22/2003	3/18/2002	3/17/2008	3/16/2008	2,191	100%	eos to SP
2	302350	PHILLIPS,WADSWORT	5	6570	2190	4/30/2003	7/9/2002	7/8/2008	7/7/2008	2,191	100%	eos - jamaican citizen
3	268936	SALABERRIOS,NOEL	5	3650	365	9/19/2007	1/29/2007	1/29/2008	1/29/2008	365	100%	eos
4	306755	COLE,KEVIN	5	5100	2190	4/21/2004	12/4/2002	12/2/2008	12/2/2008	2,190	100%	eos -jamaican citizen
5	324484	PASCAL,BRENT	5	2555	1095	2/3/2006	2/2/2005	2/2/2008	2/2/2008	1,095	100%	eos, dominican citizen
6	338290	GUIRAND,FRITZ D	5	1460	365	7/9/2007	7/9/2007	7/8/2008	7/8/2008	365	100%	eos
7	306991	PADILLA,JIMMY JERRY	5	2920	1825	7/3/2003	6/30/2003	6/27/2008	6/28/2008	1,824	100%	eos honduran citizen
8	326259	ROBINSON,STEFAN N	5	3650	1460	11/4/2005	2/10/2005	12/15/2008	2/9/2009	1,404	96%	parole
9	297007	HARRISON,PAUL	5	4745	2555	2/14/2003	12/21/2001	7/29/2008	12/19/2008	2,412	94%	parole
10	57999	CIANCI,RICHARD	5	3650	1825	5/28/2004	9/14/2003	5/27/2008	9/12/2008	1,717	94%	parole
11	267655	DONNELLY,MICHAEL	5	2190	2190	6/26/2003	4/10/2003	11/12/2008	4/8/2009	2,043	93%	parole
12	283901	RESTO,FRANKIE	5	4745	2250	1/23/2007	7/31/2006	4/12/2012	9/27/2012	2,082	93%	eos, RREC
13	218881	ARRIAGA,ANGEL	5	5110	2190	7/17/2003	9/30/2002	4/14/2008	9/28/2008	2,023	92%	parole
14	300392	EVANS,ALEX GODFREY	5	4380	2555	7/21/2003	4/29/2002	9/19/2008	4/27/2009	2,335	91%	eos
15	319251	ROSS,NNAMDII R	5	3650	1350	7/20/2005	11/8/2004	3/25/2008	7/20/2008	1,233	91%	parole
16	329194	SCOTT,BERNARD	5	2555	1260	9/16/2005	3/3/2005	4/18/2008	8/14/2008	1,142	91%	CR
17	291885	GARDNER, DERMAINE	5	3650	1825	7/1/2004	3/18/2004	9/15/2008	3/17/2009	1,642	90%	CR
18	275238	PETTWAY,MARQUIS	5	6570	3560	9/6/2000	7/6/1999	4/10/2008	4/4/2009	3,201	90%	parole
19	309283	BANTON, STEVE ANTHO	5	1980	1980	11/14/2003	10/18/2003	7/8/2008	3/20/2009	1,725	87%	CR
20	290232	QUINONES,ALEXIS	5	2555	2555	4/1/2002	5/22/2001	5/10/2007	5/20/2008	2,179	85%	parole
21	13239	BURNEY,LEONARD	5	3650	3650	9/10/1998	2/9/1998	8/17/2006	2/7/2008	3,111	85%	CR
22	316012	KRASOWSKI,THOMAS	5	3650	1825	10/7/2004	8/26/2004	11/14/2008	8/25/2009	1,541	84%	CR
23	316759	JACKSON,ERICK	5	3650	1825	4/30/2004	11/21/2003	1/28/2008	11/19/2008	1,529	84%	CR
24	56811	DAVENPORT,DAVID	5	3650	3650	5/26/2000	3/12/1999	7/10/2007	3/9/2009	3,042	83%	CR
25	316046	HENNEBERRY, MATTHE	5	4380	1825	10/22/2004	4/3/2004	5/14/2008	4/2/2009	1,502	82%	CR
26	180152	DIAZ,SIGFREDO	5	5840	2920	6/7/2002	9/4/2001	3/31/2008	9/2/2009	2,400	82%	CR
27	326633	GREENE,DONALD L	5	2920	1825	9/2/2005	11/22/2004	10/10/2008	11/21/2009	1,418	78%	CR
28	307859	MARTIN, KENNETH JAC	5	3650	1825	4/12/2004	12/15/2003	10/29/2007	12/13/2008	1,414	77%	CR
29	334848	GARAY,JOEL	5	2555	1095	5/25/2006	10/3/2005	1/17/2008	10/2/2008	836	76%	CR
30	323836	RICHARDSON,STEVEN	5	4830	1825	11/21/2005	8/17/2004	6/4/2008	8/16/2009	1,387	76%	CR
31	323923	CLARK,MATTHEW T	5	4830	1825	5/16/2005	12/16/2004	9/24/2008	12/15/2009	1,378	76%	CR
32	319304	JOYCE,ROBERT	5	4380	1620	12/6/2004	3/20/2004	7/26/2007	8/26/2008	1,223	75%	CR
33	326299	JOHNSON, TYRON	5	3650	1095	11/4/2005	2/10/2005	5/8/2007	2/10/2008	817	75%	CR
34	318864	SMITH,STEVEN T	5	3650	1825	11/3/2004	9/28/2004	6/17/2008	9/27/2009	1,358	74%	CR
35	332067	LEE,DAVID	5	3650	1460	6/24/2005	6/24/2005	5/28/2008	6/23/2009	1,069	73%	CR
36	276654	HARRELL, JAMES C	5	6570	1825	11/10/2005	5/25/2003	1/19/2007	5/23/2008	1,335	73%	CR
37	325118	VILLEGAS,RAFAEL	5	2920	1260	2/4/2005	9/28/2004	3/22/2007	3/11/2008	905	72%	CR
38	348087	ARCE,LUIS	5	2920	730	2/9/2007	2/9/2007	7/9/2008	2/8/2009	516	71%	CR
39	343504	PASK,BENJAMIN	5	3650	1095	8/30/2006	8/30/2006	8/21/2008	8/29/2009	722	66%	CR
40	323818	HANSON,JEROME	5	2555	1460	7/8/2005	8/16/2004	2/19/2007	8/15/2008	917	63%	CR
41	349906	MOISE,JOHN	5	4380	900	12/20/2007	4/26/2007	10/10/2008	10/12/2009	533	59%	cr 8

2 302350 PHILLIPS MADSWORT 5 6570 2190 4/30/2003 7/9/2002 7/8/2008 7/7/2008 2191 100% eos - jamaican citiz 26936 SALABERRIOS, NOEL 5 3650 365 9/19/2007 1/29/2007 1/29/2008 1/29/2008 21/90 100% eos - jamaican citiz 26936 SALABERRIOS, NOEL 5 3650 3650 365 9/19/2007 1/29/2007 1/29/2008 1/27/2008 2,190 100% eos - jamaican citiz 26936 SALABERRIOS, NOEL 5 5100 2190 4/21/2004 12/4/2002 1/27/2008 12/27/2008 2,190 100% eos - jamaican citiz 26936 SALABERRIOS, NOEL 100% eos - jamaican citiz 26936 SALAB										Actual	Estimated		Percent	
1 95277 WILSOMARAYNN 5 2920 2190 5/22/2003 3/18/2002 3/17/2008 3/16/2008 2,191 100% eos Jamaican citiz 268936 SALABERRIOSNOEL 5 3650 365 9/19/2007 1/29/2008 1/29/2008 1/29/2008 365 100% eos - jamaican citiz 268936 SALABERRIOSNOEL 5 3650 365 9/19/2007 1/29/2008 1/29/2008 1/29/2008 365 100% eos - jamaican citiz 324844 PASCALJBERNI 5 2555 1095 2/13/2006 2/17/2008 2/17/2008 1/29/2008 1/2					TPAI	Sentence,	Suspended	Date	Last DOC	release	min. release	Actual days	incarcera	
2 302350 PHILILIPS, WALDSWORR 5 6670 2190 4/30/2003 7/9/2002 7/8/2008 7/7/2008 2,191 100% eos - Jamaican citiz 3 26898 SAABABERIOS, NOEL 5 3650 365 9/19/2007 1/29/2007 1/29/2008 12/2/2008 365 100% eos - Jamaican citiz 3 26898 SAABABERIOS, NOEL 5 5100 2190 4/21/2004 12/4/2002 12/2/2008 12/2/2008 2,190 100% eos - Jamaican citiz 2 24484 PASCAL, BRENT 5 2555 1095 2/3/2006 2/2/2005 2/2/2008 2/2/2008 2,190 100% eos - Jamaican citiz 3 24884 PASCAL, BRENT 5 2555 1095 2/3/2006 2/2/2005 2/2/2008 2/2/2008 12/3/2008 365 100% eos - Jamaican citiz 2 2 2 2 2 2 2 2 2 2 2 2 2 2 2 2 2 2 2	Ir	mnate i d	Name		score	days	after, days	sentenced	admit	date	date	incarcerated	ted	Release type
3 ZERS936 SALABERRIOS,NOEL 5 3650 365 9/19/2007 1/29/2008 1/29/2008 365 100% eos - jamaican citiz 4 306755 COLEKEVIN 5 5100 2190 4/21/2004 12/4/2002 12/2/2008 12/2/2008 2,190 100% eos - jamaican citiz 5 24548 PASCAL,BRENT 5 2555 1095 7/3/2006 7/2/2005 2/2/2008 1/27/2008 1.00% eos - jamaican citiz 6 338290 GUIRAND,FRITZD 5 1460 365 7/9/2007 7/8/2008 7/8/2008 1/8/2008 1.00% eos - jamaican citiz 7 306991 PADILLA,JIMMY JERRY 5 2920 1825 7/3/2003 6/30/2003 6/27/2008 6/28/2008 1,824 100% eos honduran citiz 8 306997 PADILLA,JIMMY JERRY 5 2920 1825 7/3/2003 6/30/2003 6/27/2008 6/28/2008 1,824 100% eos honduran citiz 9 326598 ROBINSON,STEAN N 5 3650 1460 11/4/2005 2/10/2005 12/15/2008 2/9/2009 1,404 95% parole 1 57999 CLANCI,RICHARD 5 3650 1460 11/4/2005 2/10/2005 12/15/2008 2/9/2009 2,043 93% parole 2767655 DONNELLY,MICHARL 5 2790 290 6/26/2003 4/10/2003 17/27/2008 9/17/2008 1/17/2008 4/17/2008 9/37/2008 1/17/2008 1/17/2008 4/17/2008 4/17/2008 4/17/2008 1/17/2008 4/17/2008 9/37/2008 1/17/2008 1/17/2008 4/17/2	1	95277	WILSON,MA	ARVIN	5	2920	2190	5/22/2003	3/18/2002	3/17/2008	3/16/2008	2,191	100%	eos to SP
4 306755 COILEKENN 5 5 5100 2190 4/21/2004 12/4/2002 12/2/2008 12/2/2008 12/2/2008 1.90 100% eos-jamaican citiz 5 324484 PASCALBRENT 5 2555 1095 2/3/2006 2/2/2005 2/2/2008 2/2/2008 1.905 100% eos-jamaican citiz 6 338290 GOILRAND, FRITZD 5 1460 365 7/9/2007 7/9/2007 7/8/2008 7/8/2008 365 100% eos bnoduran citiz 6 338290 GOILRAND, FRITZD 5 1460 365 7/9/2007 7/9/2007 7/8/2008 6/28/2008 1.824 100% eos bnoduran citiz 6 306991 PADILLA, IMMARY 5 2920 1825 7/3/2003 6/30/2003 6/27/2008 6/28/2008 1.824 100% eos bnoduran citiz 6 306991 PADILLA, IMMARY 5 2920 1825 7/3/2003 6/30/2003 6/27/2008 6/28/2008 1.824 100% eos bnoduran citiz 6 306991 PADILLA, IMMARY 5 2920 1825 7/3/2003 6/30/2003 6/27/2008 6/28/2008 1.824 100% eos bnoduran citiz 6 306991 PADILLA, IMMARY 5 2920 1825 7/3/2003 6/30/2003 6/27/2008 6/28/2008 1.824 100% eos bnoduran citiz 6 306991 PADILLA, IMMARY 5 2920 1825 7/3/2003 12/13/2008 2/9/2009 1.404 96% parote 7297007 14/9/2008 12/19/2008 12/19/2008 2/9/2009 1.404 96% parote 7297007 14/9/2008 12/19/2008 2/9/2008 2/19/2008 1.404 96% parote 7297007 14/9/2008 12/19/2008 12/19/2008 1.404 96% parote 7297007 14/9/2008 12/12/2008 4/8/2009 2.043 93% parote 7289001 RESTO-FRANKIE 5 2190 2190 6/26/2003 4/10/2003 11/12/2008 4/8/2009 2.043 93% parote 7289001 RESTO-FRANKIE 5 4/45 2250 1/23/2007 7/31/2006 4/12/2012 9/27/2012 2.082 93% eos. RRFC 12/2008 11/2008 11/2008 4/8/2009 2.043 93% parote 729700 11/2008 11/2008 11/2008 4/8/2009 2.043 93% parote 729700 11/2008 1	2	302350	PHILLIPS,W.	ADSWOR1	5	6570	2190	4/30/2003	7/9/2002	7/8/2008	7/7/2008	2,191	100%	eos - jamaican citiz
5 32448A PASCALBRENT 5 2555 1095 2/3/2006 2/2/2008 2/2/2008 1,095 100% eos dominican citi 338290 GUIRAND,FRITZD 5 1460 365 7/9/2007 7/9/2007 7/8/2008 6/28/2008 1,095 100% eos honduran citiz 7 306991 PADILLA,IMMY JERRY 5 2920 1825 7/3/2003 6/30/2003 6/27/2008 6/28/2008 1,824 100% eos honduran citiz 8 306997 PADILLA,IMMY JERRY 5 2920 1825 7/3/2003 6/30/2003 6/27/2008 6/28/2008 1,824 100% eos honduran citiz 9 226259 ROBINSON,STEFAN N 5 3650 1460 11/4/2005 2/10/2005 12/15/2008 2/9/2009 1,404 96% parole 1 27907007 HARRISON,PAUL 5 4745 2555 2/14/2003 12/21/2005 12/15/2008 2/10/2008 2/412 94% parole 2 267655 DONNELLY,MICHAEL 5 2190 2190 6/26/2003 4/10/2003 11/12/2008 4/8/2009 2,043 93% parole 2 267655 DONNELLY,MICHAEL 5 2190 2190 6/26/2003 4/10/2003 11/12/2008 4/8/2009 2,043 93% parole 2 267655 DONNELLY,MICHAEL 5 2/190 2190 6/26/2003 4/10/2003 11/12/2008 4/8/2009 2,043 93% parole 2 267655 DONNELLY,MICHAEL 5 2/190 2190 6/26/2003 4/10/2003 11/12/2008 4/8/2009 2,043 93% parole 2 267655 DONNELLY,MICHAEL 5 2/190 2190 6/26/2003 4/10/2003 11/12/2008 4/8/2009 2,043 93% parole 2 267655 DONNELLY,MICHAEL 5 2/190 2/190 6/26/2003 4/10/2003 11/12/2008 4/8/2009 2,043 93% parole 2 267655 DONNELLY,MICHAEL 5 2/190 2/190 6/26/2003 4/10/2003 11/12/2008 4/8/2009 2,043 93% parole 2 267655 DONNELLY,MICHAEL 5 2/190 2/190 6/26/2003 4/10/2003 11/12/2008 4/8/2009 2,043 93% parole 2 267655 DONNELLY,MICHAEL 5 2/190 2/190 6/26/2003 4/10/2003 11/12/2008 4/8/2009 2/043 93% eos.RRIC 2 20%	3	268936	SALABERRIC	OS,NOEL	5	3650	365	9/19/2007	1/29/2007	1/29/2008	1/29/2008	365	100%	eos
6 388290 GUIRAND, FRITZD 5 1460 365 7/9/2007 7/9/2007 7/8/2008 6/28/2008 1,824 100% eos honduran citiz 306991 PADILLA,IIM MARIEY 5 2920 1825 7/3/2003 6/30/2003 6/27/2008 6/28/2008 1,824 100% eos honduran citiz 306997 PADILLA,IIM MARIEY 5 2920 1825 7/3/2003 6/30/2003 6/27/2008 6/28/2008 1,824 100% eos honduran citiz 326259 ROBINSON,STEFAN N 5 3650 1460 11/4/2005 2/10/2005 12/15/2008 2/9/2009 1,404 96% parole 297007 HARRISON,PAUL 5 4745 2255 2/14/2003 12/21/2007 17/9/2008 1/9/2008 1,412 94% parole 297007 HARRISON,PAUL 5 24750 1825 1/14/2003 12/21/2008 1/21/2008 1/17/9 94% parole 297057 HARRISON,PAUL 5 2190 2190 6/26/2003 4/10/2003 11/12/2008 4/8/2009 2,043 93% parole 29705755 DONNELLY,MICHAEL 5 2190 2190 6/26/2003 4/10/2003 11/12/2008 4/8/2009 2,043 93% parole 2870555 DONNELLY,MICHAEL 5 2190 11/3/2007 7/31/2006 4/12/2012 9/77/2012 2/082 93% eos, RREC 120% 100% 100% 100% 100% 100% 100% 100%	4	306755	COLE,KEVIN	ı	5	5100	2190	4/21/2004	12/4/2002	12/2/2008	12/2/2008	2,190	100%	eos -jamaican citize
78 306997 PADILLA,IMMM (ERBY) 5 2920 1825 7/3/2003 6/30/2003 6/27/2008 6/28/2008 1,824 100% eos honduran citiza 306997 PADILLA,IMM HARRY 5 2920 1825 7/3/2003 6/30/2003 6/27/2008 6/28/2008 1,824 100% eos honduran citiza 9 326259 ROBINSON,STEAN N 5 3650 1460 11/4/2005 2/10/2008 12/19/2008 1,404 96% parole 270707 HARRISON,PAUL 5 4745 2555 2/14/2003 12/21/2001 7/29/2008 12/19/2008 2,412 94% parole 270707 HARRISON,PAUL 5 4745 2555 2/14/2003 12/21/2003 12/19/2008 12/19/2008 2,412 94% parole 270707 HARRISON,PAUL 5 4745 2555 2/14/2003 12/21/2003 12/19/2008 12/19/	5	324484	PASCAL,BRE	:NT	5	2555	1095	2/3/2006	2/2/2005	2/2/2008	2/2/2008	1,095	100%	eos, dominican citiz
8 306997 PADILLAIM HARRY 5 2020 1825 7/3/2003 6/30/2003 6/27/2008 1824 100% eps honduran citize 32598 ROBINSON, STEFAN N 5 3650 1460 11/4/2005 2/10/2005 12/15/2008 2/9/2009 1,404 96% parole 270707 HARRISON, PAUL 5 4745 2555 2/14/2003 12/12/2001 7/29/2008 12/19/2008 2/412 94% parole 270707 HARRISON, PAUL 5 3650 1825 5/28/2004 9/14/2003 12/12/2008 12/19/2008 2/412 94% parole 270707 HARRISON, PAUL 5 3650 1825 5/28/2004 9/14/2003 12/19/2008	6	338290	GUIRAND,FI	RITZ D	5	1460	365	7/9/2007	7/9/2007	7/8/2008	7/8/2008	365	100%	eos
9 326259 ROBINSON,STEFAN N 5 3650 1460 11/4/2005 2/10/2005 12/15/2008 2/9/2009 1.404 96% parole 2797007 HARRISON,PAUL 5 4745 2555 2/14/2003 17/21/2001 7/29/2008 12/15/2008 2.412 94% parole 2797007 HARRISON,PAUL 5 4745 2555 2/14/2003 17/21/2003 5/72/2008 9/12/2008 1.717 94% parole 2767655 DONNEULY,MICHAEL 5 2190 2190 6/26/2003 4/10/2003 11/12/2008 4/8/2009 2.043 93% parole 2767655 DONNEULY,MICHAEL 5 2190 2190 6/26/2003 4/10/2003 11/12/2008 4/8/2009 2.043 93% parole 283901 RESTO, FRANKIE 5 4745 2250 1/23/2007 7/31/2006 4/12/2012 9/27/2012 2.082 93% eos. RREC 120% 100% 100% 100% 100% 100% 100% 100%	7	306991	PADILLA,JIN	1MY JERRY	5	2920	1825	7/3/2003	6/30/2003	6/27/2008	6/28/2008	1,824	100%	eos honduran citize
297007 HARRISON,PAUL 5 4745 2555 2/14/2003 12/21/2001 7/29/2008 12/19/2008 2,412 94% parole 57999 CIANCI,RICHARD 5 3650 1825 5/28/2004 9/14/2003 5/27/2008 9/12/2008 1,717 94% parole 267655 DONNELLY,MICHARL 5 2190 2190 6/26/2003 4/10/2003 11/12/2012 9/27/2012 2.082 93% eos. RREC 283901 RESTO.FRANKIE 5 4745 2250 1/23/2007 7/31/2006 4/12/2012 9/27/2012 2.082 93% eos. RREC 120% 3 100% 93% eos. RREC 280% 1 100% 93% eos. RREC 280% 1 20%	8	306997	PADILLA,JIN	1 HARRY	5	2920	1825	7/3/2003	6/30/2003	6/27/2008	6/28/2008	1,824	100%	eos honduran citize
757999 CIANCI,RICHARD 5 3650 1825 5/28/2004 9/14/2003 5/27/2008 9/12/2008 1,717 94% parole 2190 2190 6/26/2003 4/10/2003 11/12/2008 4/8/2009 2,043 93% parole 22830 1,825 5/28/2007 7/31/2006 4/12/2012 9/27/2012 2,082 93% eos. RRC 120% 120% 93% 80% -	9	326259	ROBINSON,	STEFAN N	5	3650	1460	11/4/2005	2/10/2005	12/15/2008	2/9/2009	1,404	96%	parole
2 267655 DONNELLY,MICHAEL 5 2190 2190 6/26/2003 4/10/2003 11/11/2008 4/8/2009 2,043 93% parole 239901 RESTO.FRANKIE 5 4745 2250 1/23/2007 7/31/2006 4/12/2012 9/27/2012 2.082 93% ecos, RREC 2250 1/23/2007 7/31/2006 4/12/2012 9/27/2012 2.082 93% ecos, RREC 2250 1/23/2007 7/31/2006 4/12/2012 9/27/2012 2.082 93% ecos, RREC 2250 1/23/2007 7/31/2006 4/12/2012 9/27/2012 2.082 93% ecos, RREC 2250 1/23/2007 1/23/2007 1/23/2008 4/8/2009 2,043 93% ecos, RREC 2250 1/23/2007 1/23/2007 1/23/2008 4/8/2009 2,043 93% ecos, RREC 2250 1/23/2007 1/23/2008 1/23/2009 1/23/2009 9/35/2008 1/23/2009 1/23	0	297007	HARRISON,	PAUL	5	4745	2555	2/14/2003	12/21/2001	7/29/2008	12/19/2008	2,412	94%	parole
283901 RESTO.FRANKIE 5 4745 2250 1/23/2007 7/31/2006 4/12/2012 9/27/2012 2.082 93% ecs. RREC 120% 100% 93% 80% 60% 100% 60% 20% 10% 10% 10% 10% 10% 10% 10% 10% 10% 1	1	57999	CIANCI,RICE	HARD	5	3650	1825	5/28/2004	9/14/2003	5/27/2008	9/12/2008	1,717	94%	parole
120%	2	267655	DONNELLY,	VICHAEL	5	2190	2190	6/26/2003	4/10/2003	11/12/2008	4/8/2009	2,043	93%	parole
100% - 93% 80% - 93% 80% - 93% 40% - 93% 20% - 93% 3206 - 93	3	2 <u>83901</u>	L RESTO.FRAN	NKIE	5	4745	2250	1/23/2007	7/31/2006	4/12/2012	9/27/2012	2.082	93%	eos. RREC
3 3 4 3 5 0 4 4 3 3 3 2 6 6 5 4 HARRELL, JAMES C 5 6570 1825 11/10/2005 6/24/2005 5/28/2008 6/23/2009 1,069 73% CR 7 276654 HARRELL, JAMES C 5 6570 1825 11/10/2005 5/25/2003 1/19/2007 5/23/2008 1,335 73% CR 325118 VILLEGAS, RAFAEL 5 2920 1260 2/4/2005 9/28/2004 3/22/2007 3/11/2008 905 72% CR 348087 ARCE, LUIS 5 2920 730 2/9/2007 2/9/2007 7/9/2008 2/8/2009 516 71% CR 0 343504 PASK, BENJAMIN 5 3650 1095 8/30/2006 8/30/2006 8/21/2008 8/29/2009 722 66% CR 1 323818 HANSON, JEROME 5 2555 1460 7/8/2005 8/16/2004 2/19/2007 8/15/2008 917 63% CR	8 9 0	2 8	30% -											T 500/
332067 LEE,DAVID 5 3650 1460 6/24/2005 6/24/2005 5/28/2008 6/23/2009 1,069 73% CR 7 276654 HARRELL,JAMES C 5 6570 1825 11/10/2005 5/25/2003 1/19/2007 5/23/2008 1,335 73% CR 8 325118 VILLEGAS,RAFAEL 5 2920 1260 2/4/2005 9/28/2004 3/22/2007 3/11/2008 905 72% CR 9 348087 ARCE,LUIS 5 2920 730 2/9/2007 2/9/2007 7/9/2008 2/8/2009 516 71% CR 0 343504 PASK,BENJAMIN 5 3650 1095 8/30/2006 8/30/2006 8/21/2008 8/29/2009 722 66% CR 1 323818 HANSON,JEROME 5 2555 1460 7/8/2005 8/16/2004 2/19/2007 8/15/2008 917 63% CR	8 9 0 1 2 3 4 5 6 7 8	2 3 2 6 3 3 4 3 1 2	50% - 40% - 20% -											59%
6 332067 LEE,DAVID 5 3650 1460 6/24/2005 6/24/2005 5/28/2008 6/23/2009 1,069 73% CR 7 276654 HARRELL,JAMES C 5 6570 1825 11/10/2005 5/25/2003 1/19/2007 5/23/2008 1,335 73% CR 8 325118 VILLEGAS,RAFAEL 5 2920 1260 2/4/2005 9/28/2004 3/22/2007 3/11/2008 905 72% CR 9 348087 ARCE,LUIS 5 2920 730 2/9/2007 2/9/2007 7/9/2008 2/8/2009 516 71% CR 0 343504 PASK,BENJAMIN 5 3650 1095 8/30/2006 8/30/2006 8/21/2008 8/29/2009 722 66% CR 1 323818 HANSON,JEROME 5 2555 1460 7/8/2005 8/16/2004 2/19/2007 8/15/2008 917 63% CR	8 9 0 1 2 3 4 5 6 7 8 9	2 3 2 6 3 3 4 3 1 2 3 3 3	50% - 10% - 20% -											
7 276654 HARRELL, JAMES C 5 6570 1825 11/10/2005 5/25/2003 1/19/2007 5/23/2008 1,335 73% CR 8 325118 VILLEGAS, RAFAEL 5 2920 1260 2/4/2005 9/28/2004 3/22/2007 3/11/2008 905 72% CR 9 348087 ARCE, LUIS 5 2920 730 2/9/2007 2/9/2007 7/9/2008 2/8/2009 516 71% CR 0 343504 PASK, BENJAMIN 5 3650 1095 8/30/2006 8/30/2006 8/21/2008 8/29/2009 722 66% CR 1 323818 HANSON, JEROME 5 2555 1460 7/8/2005 8/16/2004 2/19/2007 8/15/2008 917 63% CR	8 9 0 1 2 3 4 5 6 7 8 9 0 1 2 3	2 3 2 6 3 3 4 3 1 2 3 3 3	50% - 10% - 20% -	267655 57999 297007	F. RESTO	329194 319251 300392	309283 275238 291885	13239 290232 309283	56811 316759 316012	326633 180152 316046	323836 334848 307859	318864 326299 319304	325118 276654 332067	
8 325118 VILLEGAS,RAFAEL 5 2920 1260 2/4/2005 9/28/2004 3/22/2007 3/11/2008 905 72% CR 9 348087 ARCE,LUIS 5 2920 730 2/9/2007 2/9/2007 7/9/2008 2/8/2009 516 71% CR 0 343504 PASK,BENJAMIN 5 3650 1095 8/30/2006 8/30/2006 8/21/2008 8/29/2009 722 66% CR 1 323818 HANSON,JEROME 5 2555 1460 7/8/2005 8/16/2004 2/19/2007 8/15/2008 917 63% CR	8 9 0 1 2 3 4 5 6 7 8 9 0 1 2 3 4 5 5 6 7 8 9 0 1 2 3 4 5 5	2 3 8 2 6 3 3 4 3 1 2 3 3 3 3 3 3 3 3 3 3 3 3 3 3 3 3 3	50% - 40% - 20% - 326259	267655 57999 297007										349906 323818 343504 348087
9 348087 ARCE,LUIS 5 2920 730 2/9/2007 2/9/2007 7/9/2008 2/8/2009 516 71% CR 0 343504 PASK,BENJAMIN 5 3650 1095 8/30/2006 8/30/2006 8/21/2008 8/29/2009 722 66% CR 1 323818 HANSON,JEROME 5 2555 1460 7/8/2005 8/16/2004 2/19/2007 8/15/2008 917 63% CR	8 9 0 1 2 3 4 5 6 7 8 9 0 1 2 3 4 5 6	2 3 8 2 6 3 3 4 3 1 2 3 3 3 3 3 3 3 3 3 3 3 3 3 3 3 3 3	50% - 40% - 20% - 326259		5	3650	1460	6/24/2005	6/24/2005	5/28/2008	6/23/2009	1,069	73%	349906 323818 343504 348087
0 343504 PASK,BENJAMIN 5 3650 1095 8/30/2006 8/30/2006 8/21/2008 8/29/2009 722 66% CR 1 323818 HANSON,JEROME 5 2555 1460 7/8/2005 8/16/2004 2/19/2007 8/15/2008 917 63% CR	8 9 0 1 2 3 4 5 6 7 8 9 0 1 2 3 4 5 6 7	2 8 2 6 3 3 4 3 1 2 3 3 3 3 3 3 3 3 3 3 3 3 3 3 3 3 3	50% - 40% - 20% - 326259	MES C	5 5	3650 6570	1460 1825	6/24/2005 11/10/2005	6/24/2005 5/25/2003	5/28/2008 1/19/2007	6/23/2009 5/23/2008	1,069 1,335	73% 73%	349906 323818 343504 348087 CR CR
1 323818 HANSON,JEROME 5 2555 1460 7/8/2005 8/16/2004 2/19/2007 8/15/2008 917 63% CR	8 9 0 1 2 3 4 5 6 7 8 9 0 1 2 3 4 5 6 7 8	2 8 2 6 3 3 4 3 1 2 3 3 3 3 3 3 3 3 3 3 3 3 3 3 3 3 3	326259 7 LEE,DAVID HARRELL,JAIS VILLEGAS,RA	MES C	5 5 5	3650 6570 2920	1460 1825 1260	6/24/2005 11/10/2005 2/4/2005	6/24/2005 5/25/2003 9/28/2004	5/28/2008 1/19/2007 3/22/2007	6/23/2009 5/23/2008 3/11/2008	1,069 1,335 905	73% 73% 72%	349906 323818 343504 348087 CR CR
	8 9 0 1 2 3 4 4 5 6 7 8 9 0 1 2 3 4 4 5 6 7 8 9 0 1 2 3 4 5 6 6 7 8 9	2 8 2 6 3 3 4 3 1 2 3 3 3 3 3 3 3 3 3 3 3 3 3 3 3 3 3	326259 7 LEE,DAVID HARRELL,JAIS VILLEGAS,RAY ARCE,LUIS	MES C AFAEL	5 5 5 5	3650 6570 2920 2920	1460 1825 1260 730	6/24/2005 11/10/2005 2/4/2005 2/9/2007	6/24/2005 5/25/2003 9/28/2004 2/9/2007	5/28/2008 1/19/2007 3/22/2007 7/9/2008	6/23/2009 5/23/2008 3/11/2008 2/8/2009	1,069 1,335 905 516	73% 73% 72% 71%	349906 323818 343504 348087 CR CR CR
	8 9 9 0 0 1 1 2 2 3 3 4 4 5 5 6 6 6 7 8 8 9 9 0 0 0 0 0 0 0 0 0 0 0 0 0 0 0 0	2	50% - 40% - 20% - 326259 7 LEE,DAVID HARRELL,JAI 3 VILLEGAS,RA 7 ARCE,LUIS 1 PASK,BENJA	MES C AFAEL	5 5 5 5 5	3650 6570 2920 2920 3650	1460 1825 1260 730 1095	6/24/2005 11/10/2005 2/4/2005 2/9/2007 8/30/2006	6/24/2005 5/25/2003 9/28/2004 2/9/2007 8/30/2006	5/28/2008 1/19/2007 3/22/2007 7/9/2008 8/21/2008	6/23/2009 5/23/2008 3/11/2008 2/8/2009 8/29/2009	1,069 1,335 905 516 722	73% 73% 72% 71% 66%	349906 323818 343504 348087 CR CR CR CR

Risk Reduction Earned Credits (RREC): a preliminary review of implementation and performance issues

Karl Lewis – Director of Offender Classification and Population Management, The Connecticut Department of Correction

Ivan Kuzyk, Director, Statistical Analysis Center
The Office of Policy & Management

Purpose of this analysis by OPM

- OPM has been tracking RREC discharges since they were implemented last year.
- This is the first opportunity OPM has had to summarize the impact of RREC on recidivism among offenders discharging from prison
- Purpose of this analysis is both to:
 - clarify the operations with respect to RREC,
 - and to report preliminary findings with respect to offender recidivism

Discretionary Release Mechanisms at DOC

- Discretionary releases are a time-tested, widely used tool in correction systems in every U.S. state.
- In October 2010, one year before the RREC began, 1,604 offenders were released or discharged from state prisons.
 - 747 of these offenders (43%) left prison through some discretionary release mechanism.
- In October 2010, the DOC released prisoners through 6 discretionary release programs.
- By September 2012, the DOC has expanded the number of discretionary release programs to 7
 - DUI Home confinement was introduced in March 2012
- In October 2011, 1,722 offenders were released or discharged from DOC facilities

Discretionary Release Mechanisms at DOC (2)

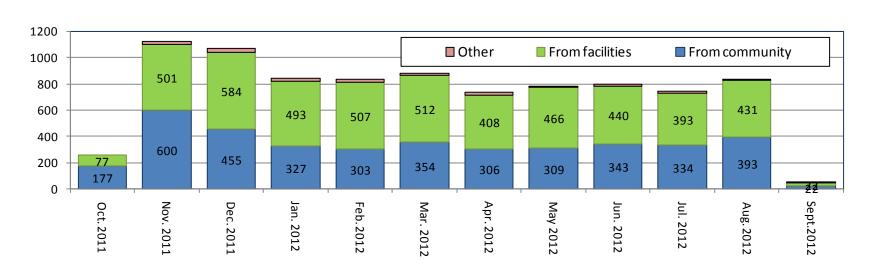
Discretionary release mechanisms:

- Parole
- Transitional Supervision
- Transfer Parole
- Transfer Placement
- DUI Home Confinement
- Re-entry Furlough
- Halfway Houses

Each mechanism provides an alternative pathway to completing a prison sentences in lieu of incarceration.

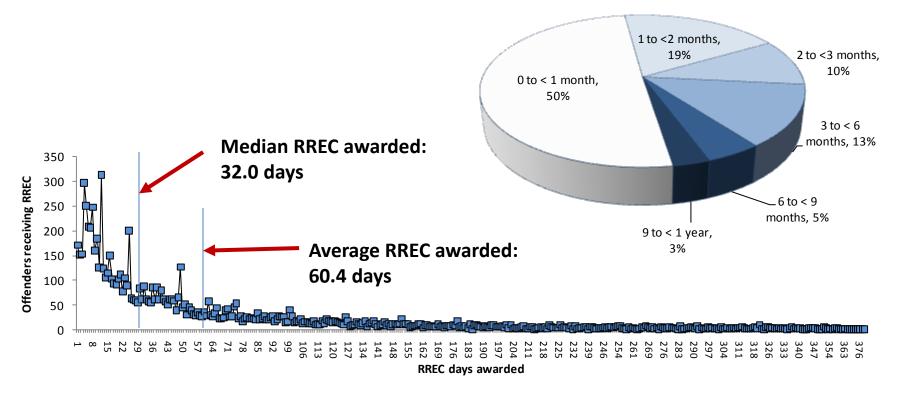
Discharges

- Between October 5, 2011 and September 5,2012,
 - 8,941 offenders were eligible to earn RREC
 - only 8,700 were awarded at least one day of RREC.

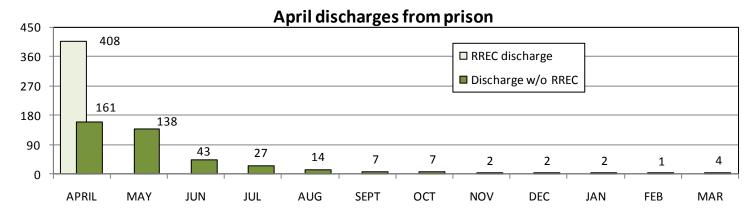


RREC receivers

- The average offender who was granted RREC earned 60.4 days.
- The median offender earned 32 days of RREC
- 79% earned under 3 months



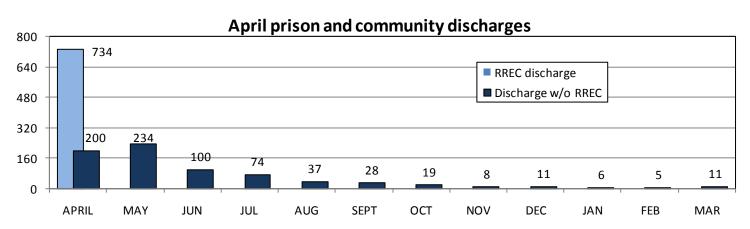
RREC and discretionary releases



In April 2012, 84% of offenders who discharged from prison, discharged with less than 90 days of RREC

In August 2012:

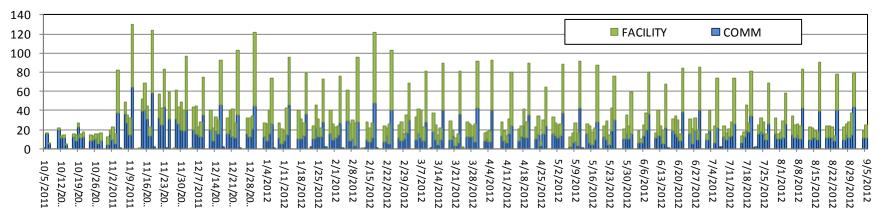
- the average offender discharged from <u>prison</u> earned <u>49.3 days</u> of RREC
- the average offender discharged in the community earned 89.5 days.



Measuring recidivism (2)

Between October 5, 2011 and September 5, 2012,

- 8,941 offenders discharged from prison having earned RREC
- of these, 8,700 were awarded RREC



- By September 5, 2012, there were 1,403 readmits to DOC facilities by these 8,941 men.
- These 1,403 admits were made by 1,202 offenders

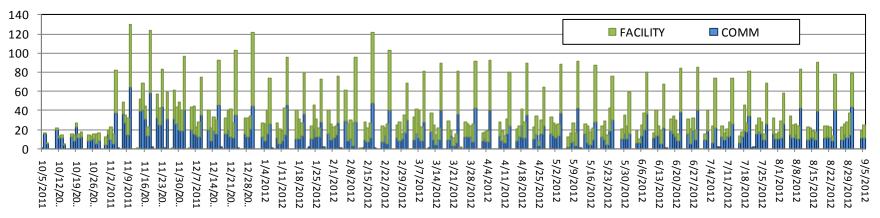
So, can we compute the recidivism rate of these offenders from this data?

Measuring recidivism (1)

Recidivist: a convicted criminal who reoffends

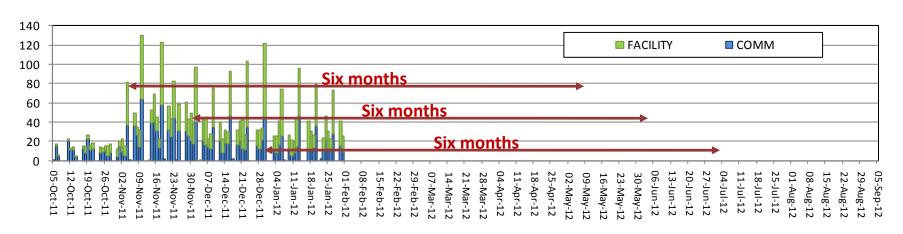
- By extension, recidivism rates explain <u>how</u> and <u>how long</u> it takes for <u>groups of criminals</u> to reoffend
- There are two main concerns:
 - What events constitute recidivism, and
 - How long should you wait before calculating rates.

Measuring recidivism (3)



To compute recidivism rates you require

- a fixed time component
- and a meaningful cohort



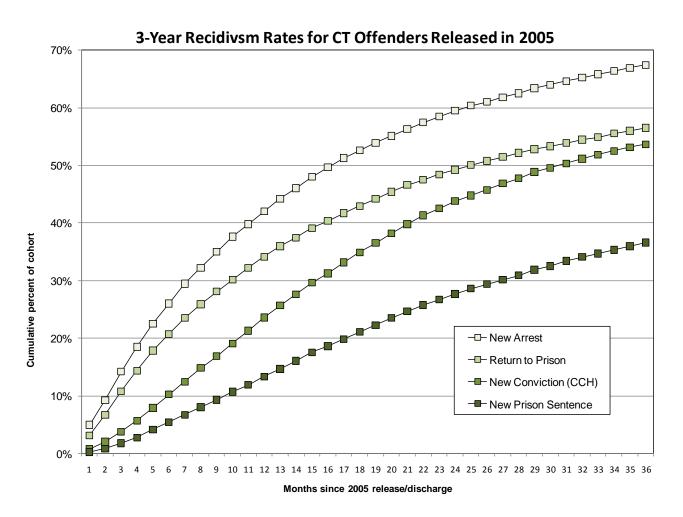
Measuring recidivism (2)

- OPM had been publishing annual recidivism studies of state prisoners for almost a decade.
- OPM uses:
 - Data from the Dept. of Correction, the State Police and the Judicial Branch (CSSD)
 - We apply a consistent <u>methodology</u> to our studies based on US DOJ practice
- We track <u>four measures</u>
 - New arrests
 - New convictions
 - Reincarceration events, and
 - Returns to prison with a new sentence

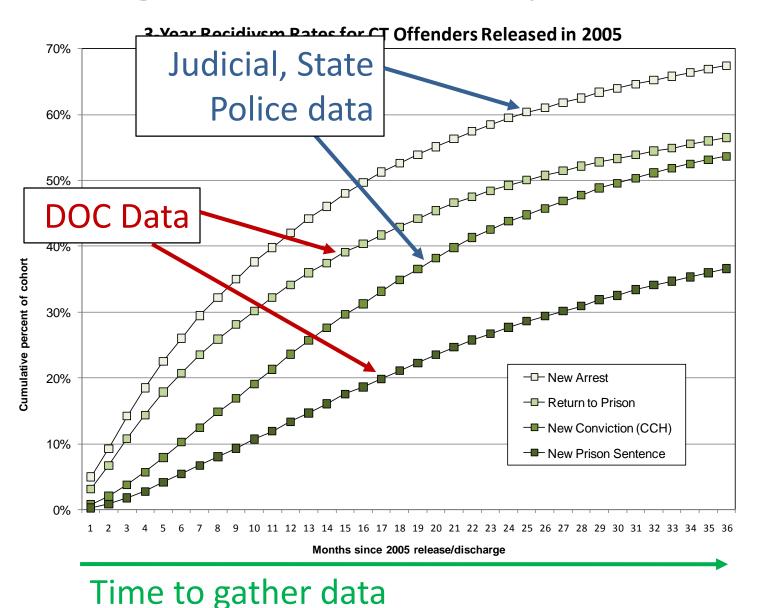
Measuring recidivism (3)

- In recent years OPM has published recidivism studies based on 2-year, 3-year and 5-year outcome data.
- We have tracked recidivism among sex offenders, high risk offenders, career criminals and gun felons.
- Our reports are available on the OPM website.
- OPM has developed <u>excellent benchmark</u> <u>recidivism data</u> for cohorts of offenders who were released in 2004, 2005 and 2008.

Measuring recidivism – Typical analysis

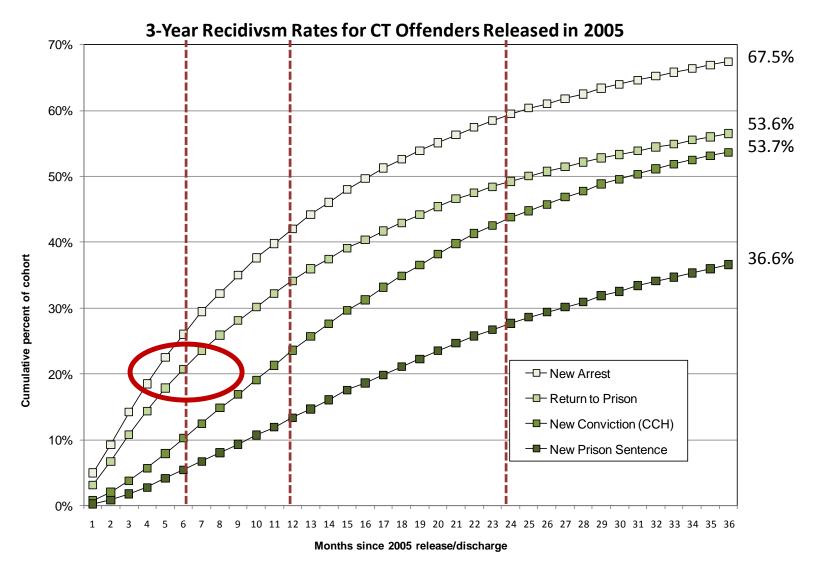


Measuring recidivism – Data Required + Time



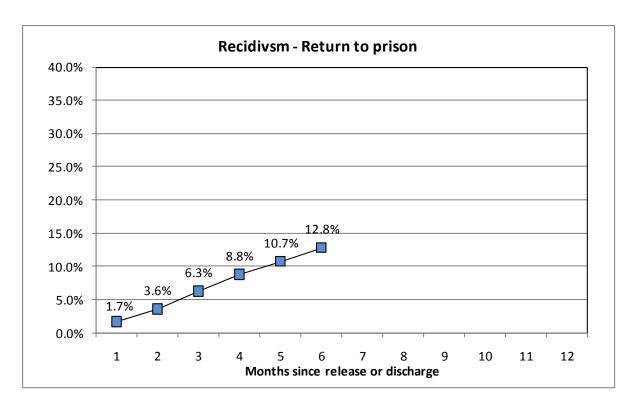
23

Measuring recidivism – 4 measures over time



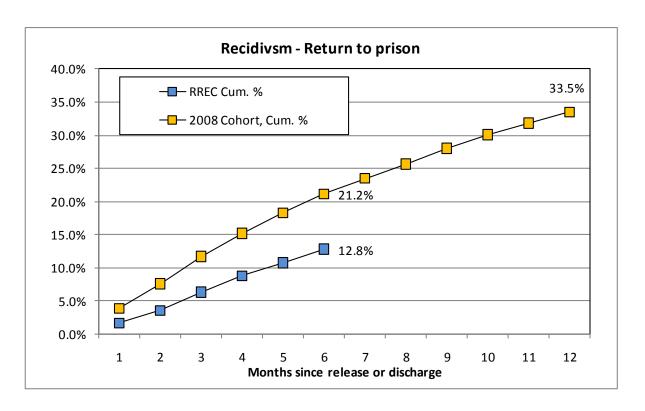
Predictive and stable

Recidivism – Return to prison w/in 6 months



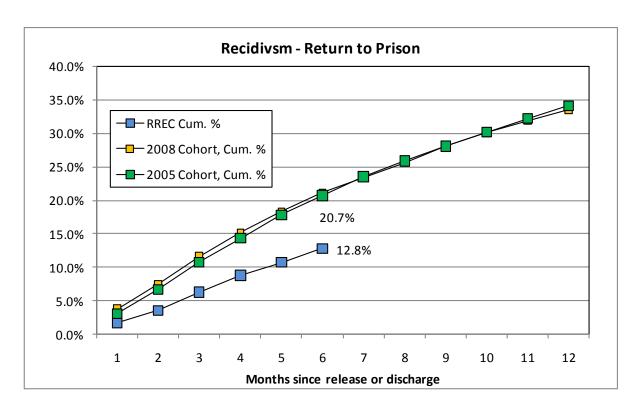
- 3,279 offenders who had earned RREC were released or discharged between October 1, 2011 and January 31, 2012.
 - □ 3,178 were awarded at least one day of RREC
- During the 6-month period following their discharge dates, 420 offenders were returned to prison (12.8%)
- By September 9, 2012 628 offenders in the group of 3,279 had returned to prison 769 times.

Recidivism – Return to prison w/in 6 months



- □ In 2008, 16,286 offenders were discharged or released from prison.
- ☐ In the 6 months follow there releases, 21% were returned to prison
- Offenders receiving RREC during October through January returned to prison at considerably lower rates than offenders in 2008.

Recidivism – Return to prison w/in 6 months



- □ 16,241 offenders were discharged or released from prison during 2005. These offenders returned to prison at rates similar to the rate for offenders in 2005.
- Offenders receiving RREC during October 2011 through January 2012 returned to prison at considerably lower rates than offenders in 2005 or 2008.

RREC – The Numbers (3)

3-year	6-month	6-month
2008	2008	RREC*
4,897	1,521	339
110	116	13
783	169	23
2,613	1,640	45
8,403	3,446	420
16,286	16.286	3.279
52%	21%	13%
30%	9%	10%
1%	3%	3%
5%	1%	1%
16%	10%	1%
58%	44%	81%
1%	3%	3%
9%	5%	5%
31%	48%	11%
100%	100%	100%
	2008 4,897 110 783 2,613 8,403 16,286 52% 30% 1% 5% 16% 16% 58% 1% 9% 31%	2008 2008 4,897 1,521 110 116 783 169 2,613 1,640 8,403 3,446 16,286 16.286 52% 21% 30% 9% 1% 3% 5% 1% 16% 10% 58% 44% 1% 3% 9% 5% 31% 48%

^{*}RREC - Releases and discharges, Oct. 1, 2011 through Jan. 31, 2012

^{**} Other includes non-prejudical returns and other jurisdictions

3-year	6-month	6-month
2008	2008	RREC*
4,897	1,521	339
110	116	13
783	169	23
2,613	1,640	45
8,403	3,446	420
16,286	16,286	3,279
52%	21%	13%
30%	9%	10%
1%	3%	3%
5%	1%	1%
16%	10%	1%
58%	44%	81%
1%	3%	3%
9%	5%	5%
31%	48%	11%
100%	100%	100%
	2008 4,897 110 783 2,613 8,403 16,286 52% 30% 1% 5% 16% 5% 16%	2008 2008 4,897 1,521 110 116 783 169 2,613 1,640 8,403 3,446 16,286 16,286 52% 21% 30% 9% 1% 3% 5% 1% 16% 10% 58% 44% 1% 3% 9% 5% 31% 48%

^{*}RREC - Releases and discharges, Oct. 1, 2011 through Jan. 31, 2012

^{**} Other includes non-prejudical returns and other jurisdictions

	3-year	6-month	6-month
Cohort	2008	2008	RREC*
New admits	4,897	1,521	339
Other**	110	116	13
New sentences	783	169	23
Tech/criminal violations	2,613	1,640	45
Returned to prison	8,403	3,446	420
Cohort	16,286	16,286	3,279
Rate	52%	21%	13%
Recidivism, rate by type			
Recid New admits	30%	9%	10%
Recid Other	1%	3%	3%
Recid New sentences	5%	1%	1%
Recid for Tech/criminal violations	16%	10%	1%
Recidivism, distribution by type			
New admit	58%	44%	81%
Other	1%	3%	3%
New sentence	9%	5%	5%
Crim. & tech. violations	31%	48%	11%
Recid RTP	100%	100%	100%

^{*}RREC - Releases and discharges, Oct. 1, 2011 through Jan. 31, 2012

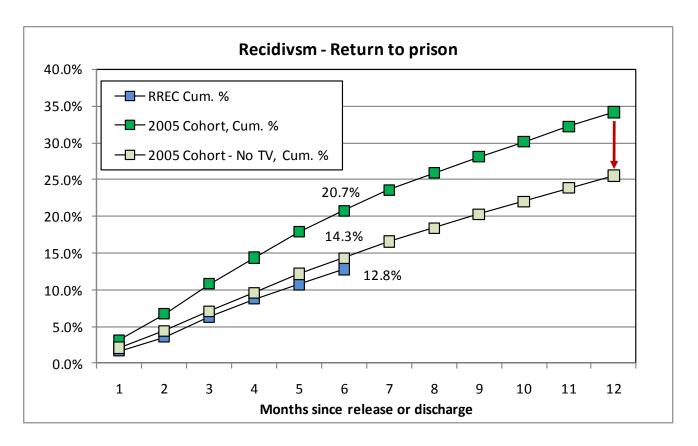
^{**} Other includes non-prejudical returns and other jurisdictions

6-month rate: 13% vs. 21%



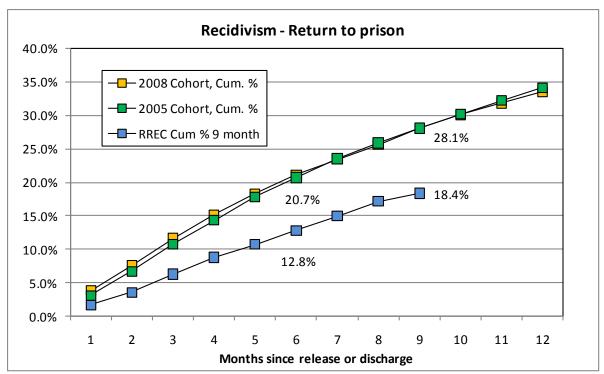
Comparing the recidivism rates for 2005 and RREC receivers, OPM tested what would happen if technical violations were not counted in the 2005 rate.

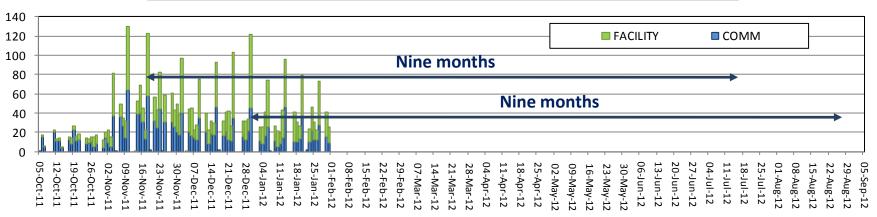
2005 recidivism w/o technical violations



- When technical violation were not added in, the 2005, 6month recidivism rate for returns to prison dropped from 20.7% to 14.3%.
 - Criminal violations in 2005 were still counted.

Nine month rates – 18% vs. 28%





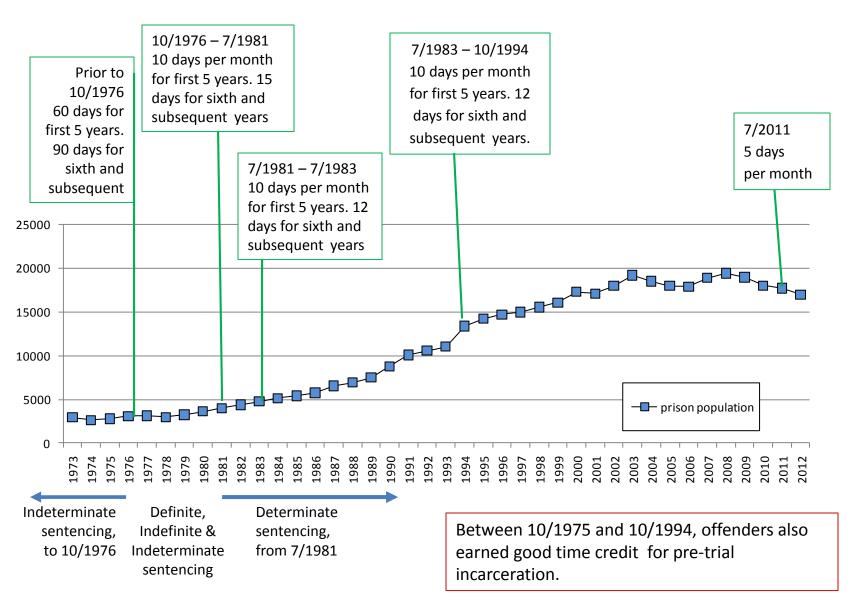
Summary of the analysis

- 6-month recidivism rates for offenders discharged with RREC were significantly lower than the rates for offenders discharged during 2005 and 2008.
- The <u>difference in rates</u> appears to be largely accounted for by the <u>drop in</u> the number of returns-to-prison for <u>technical violations</u>.
- When technical violations were removed the recidivism rates for both 2005 and 2008 cohorts declined to the near the level of RREC offenders.

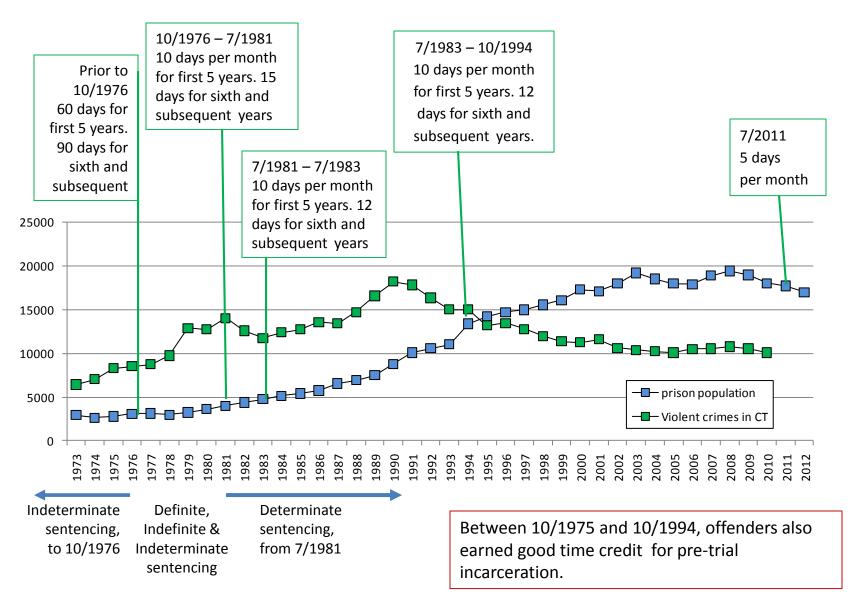
Sentence Credits: The Historical Perspective

- Connecticut's sentencing structure has evolved greatly over the past three decades.
- Currently, sentencing credits are more restrictive than at any time that these credits have been available.

Connecticut's prison population 1973-2012



Connecticut's prison population 1973-2012



Incentives and disincentives

- Inmate-on-inmate assaults declined by 11% from FY 10-11 to FY11-12.
- Disciplinary reports declined by 6% during the same period.
- Anecdotal evidence indicates that program participation is up significantly and programs waiting lists have been reduced.

RREC – The Details (1)

- The Risk Reduction Earned Credit (RREC) was implemented in accordance with Public Act 11-51.
- Purpose: to provide an incentive for sentenced offenders to
 - act in accordance with Department rules, and
 - participate in programming that will reduce the likelihood of re-offense.
- The Commissioner of Correction is authorized to award up to five days per month credit for good behavior combined with adherence to rehabilitative programming recommendations.

RREC – The Details (2)

- Only inmates sentenced to a crime committed on or after October 1, 1994 are eligible to earn RREC. Accused prisoners may not earn RREC regardless of whether they accrue Jail Credit.
- An inmate shall not earn credit, and may forfeit any or all credit earned (or credit that might be earned in the future), for:
 - institutional misconduct
 - refusing needed programming
 - refusing to provide DNA
 - being on escape or absconder status,
 - or placement on a restrictive status.

RREC – The Details (3)

- □ The maximum amount of days earned per month is five. Thus, the maximum number of days that can be earned for a year is 52.
- Inmates convicted of the following crimes are not eligible to receive RREC:
 - 53a-54a Murder
 - 53a-54b Capital Felony
 - 53a-54c Felony Murder
 - 53a-54d Arson Murder
 - 53a-70a Sexual Assault, First Degree with a Firearm
 - 53a-100aa Home Invasion

RREC – The Details (4)

- RREC shall not reduce the mandatory portion of a sentence. There are more than 60 criminal statutes that carry mandatory minimums of this type in Connecticut.
- Inmates earn credit on each separate sentence; however, an aggregate sentence will be reduced by no more than five days per month.

RREC – The Details (5)

- Retroactive credit at the rate of 5 days per month may have been applied if an inmate was serving a continuous sentence from April 1, 2006 or later through October 1, 2011 and met the conduct and programmatic criteria outlined above. By statute, the Department of Correction had until June 30, 2012 to complete the implementation of retroactive credit.
- Credits that are forfeited due to a disciplinary finding may be restored after a prolonged period of good behavior and program participation.

RREC – Implementation (1)

- □ The Department implemented the RREC program in October, 2011 and had until June 30, 2012 to complete implementation, including application of retroactive credits as authorized by the Public Act.
- Application of retroactive credit within the implementation period was prioritized, with the lowest level offenders evaluated first and the highest level offenders last.

RREC – Implementation (2)

- Approximately 4000 manual reviews for application of retroactive credit were completed.
- Implementation presented considerable logistical challenges which were compounded by an antiquated information system and the fact that our central inmate records remain paper- based.
- For example, because the Department's computer system cannot docket full statute numbers, DOC staff had to manually review about 9,500 files to determine which sentences met mandatory-sentence criteria.

RREC – Implementation (3)

- □ To accomplish the implementation in the given time frame, the Department diverted resources at the Correctional Counselor and Records ID Specialist levels and utilized overtime.
- In order to increase the number of class sessions available and reduce inmate waitlists for recommended programs, the Department utilized overtime, generally on second shift, and redeployed resources from two correctional facilities that closed. This practice has reduced waitlists substantially.

RREC – Implementation (4)

- □ The Department is establishing a Discharge Review Board that will:
 - Review all inmates discharging from facilities two weeks before discharge.
 - Ensure all credit has been applied correctly.
 - Ensure all programs have been accurately credited.
 - Ensure all non-compliance and disciplinary action has resulted in appropriate penalties
 - Review relevant victim impact information and suspend or reduce credit as appropriate.

RREC – Implementation (5)

- The Department is establishing a Discharge Review Board that will:
 - Ensure that dangerous offenders who are not in compliance with an Offender Accountability Plan, or who present a continued threat to public safety, receive negative RREC adjustments.
 - Integrate the new state-of the-art risk assessment tools (SCORES) into the discharge review process.