Cornell Scott-Hill Health Corporation

New Haven, CT

Connecticut Dept of Mental Health and Addiction Services Provider Quality Dashboard

Under Goal

▼ > 10% Under State Avg

Reporting Period: July 2018 - June 2019 (Data as of Sep 16, 2019)

Provider Activity

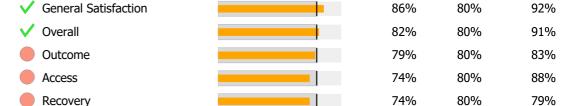




Clients by Level of Care

Program Type	Level of Care Type	#	%
Addiction			
	Residential Services	1,348	79.4%
	Recovery Support	144	8.5%
Medicat	ion Assisted Treatment	124	7.3%
	Employment Services	13	0.8%
Forensic SA			
	Case Management	35	2.1%
Mental Healt	h		
	Case Management	33	1.9%

Consumer Satisfaction Survey (Based on 416 FY18 Surveys) Question Domain Satisfied % vs Goal% Satisfied % Goal % State Avg Participation in Treatment 92% 88% 80% ✓ Quality and Appropriateness 87% 80% 93% Respect 86% 80% 91%



Satisfied %	Goal %	0-80%	80-100%	✓ Goal Met

Client Demographics

Age	#	%	State Avg	Gender	#	%	State Avg
18-25	100	6%	12%	Male	1,068	67%	60%
26-34	455	29%	24%	Female 📙	518	33%	40%
35-44	450	28%	21%	Transgender			0%
45-54	338	21%	20%				
55-64	225	14%	17%				
65+	19	1%	6%	Race	#	%	State Avg
•				White/Caucasian	1,109	70%	63%
Ethnicity	#	%	State Avg	Other	243	15%	13%
Non-Hispanic	1,273	80%	70%	Black/African American	206	13%	17%
Hisp-Puerto Rican	214	13%	12%	Unknown	9	1%	5%
Hispanic-Other	79	5%	7%	Am. Indian/Native Alaskan	6	0%	1%
Unknown	12	1%	10%	Multiple Races	6	0%	1%
l				Asian	5	0%	1%
Hispanic-Mexican	5	0%	1%	Hawaiian/Other Pacific Islander	3	0%	0%
Hispanic-Cuban	4	0%	0%	'			

▲ > 10% Over State Avg

Unique Clients State Avg

Arrest Diversion - New Haven

Cornell Scott-Hill Health Corporation

Forensic SA - Case Management - Outreach & Engagement

Connecticut Dept of Mental Health and Addiction Services

Program Quality Dashboard

Reporting Period: July 2018 - June 2019 (Data as of Sep 16, 2019)

Program Activity

Measure	Actual	1 Yr Ago	Variance %	
Unique Clients	35	19	84%	•
Admits	20	19	5%	
Discharges	21	4	425%	•
Service Hours	105	177	-41%	•

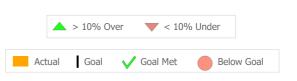
Data Submitted to DMHAS by Month

Jul Aug Sep Oct Nov Dec Jan Feb Mar Apr May Jun % Months Submitted

Admissions

Discharges

1 or more Records Submitted to DMHAS



^{*} State Avg based on 3 Active Outreach & Engagement Programs

MAT - Naltrexone - Ansonia

Cornell Scott-Hill Health Corporation

Addiction - Medication Assisted Treatment - Naltrexone

Connecticut Dept of Mental Health and Addiction Services Program Quality Dashboard

Goal %

State Avg

Actual vs Goal

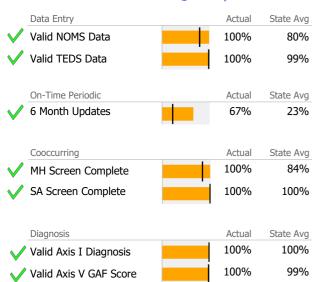
Reporting Period: July 2018 - June 2019 (Data as of Sep 16, 2019)

Actual %

Program Activity

Measure	Actual	1 Yr Ago	Variance %	
Unique Clients	5	1	400%	•
Admits	4	-		
Discharges	-	_		

Data Submission Quality



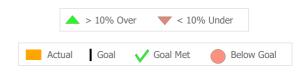
Discharge Outcomes

	Actual 70 V3 Goal 70	Actual	Actual 70	Goal 70	State Avg	Actual vs Goal	
Treatment Completed Successfully		N/A	N/A	50%	61%	N/A	
Recovery							
National Recovery Measures (NOMS)	Actual % vs Goal %	Actual	Actual %	Goal %	State Avg	Actual vs Goal	
✓ Not Arrested		5	100%	75%	79%	25%	<u> </u>
✓ Stable Living Situation		5	100%	95%	81%	5%	
✓ Abstinence/Reduced Drug Use		3	60%	55%	58%	5%	
✓ Self Help		3	60%	60%	39%	0%	
Employed		1	20%	50%	21%	-30%	
Improved/Maintained Axis V GAF Score	.	0	0%	75%	72%	-75%	

Actual

Actual % vs Goal %





^{*} State Avg based on 8 Active Naltrexone Programs

Outreach & Engage.Srvs 915-294

Cornell Scott-Hill Health Corporation

Mental Health - Case Management - Outreach & Engagement

Connecticut Dept of Mental Health and Addiction Services Program Quality Dashboard

Reporting Period: July 2018 - June 2019 (Data as of Sep 16, 2019)

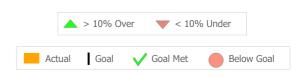
Program Activity

Measure	Actual	1 Yr Ago	Variance %	
Unique Clients	33	32	3%	
Admits	17	16	6%	
Discharges	17	14	21% 🔺	
Service Hours	300	336	-11% 🔻	

Service Engagement



	Jul	Aug	Sep	Oct	Nov	Dec	Jan	Feb	Mar	Apr	May	Jun	% Months Submitted
Admissions	5												67%
Discharges	5												75%
Services													75%
	1 or r	nore Reco	rds Subi	mitted to	DMHAS								



^{*} State Avg based on 45 Active Outreach & Engagement Programs

Recovery Coach - Meth

Cornell Scott-Hill Health Corporation

Addiction - Recovery Support - Peer Based Mentoring

Connecticut Dept of Mental Health and Addiction Services Program Quality Dashboard

Reporting Period: July 2018 - June 2019 (Data as of Sep 16, 2019)

Program Activity

Measure	Actual	1 Yr Ago	Variance %	
Unique Clients	144	50	188%	•
Admits	108	101	7%	
Discharges	138	60	130%	•
Service Hours	40	25	62%	•

		Jul	Aug	Sep	Oct	Nov	Dec	Jan	Feb	Mar	Apr	May	Jun	% Months Submitted
Admission	s													92%
Discharge	s													100%
Services														58%
	1	or mor	re Recor	rds Subr	nitted to	DMHAS								



^{*} State Avg based on 5 Active Peer Based Mentoring Programs

SCRC Residential Detox 986600

Cornell Scott-Hill Health Corporation

Addiction - Residential Services - Medically Monitored Detox 3.7D

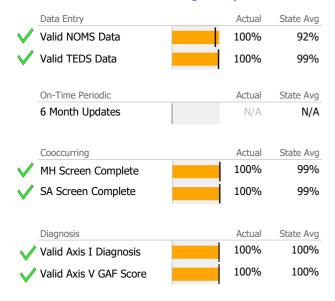
Connecticut Dept of Mental Health and Addiction Services Program Quality Dashboard

Reporting Period: July 2018 - June 2019 (Data as of Sep 16, 2019)

Program Activity

Measure	Actual	1 Yr Ago	Variance %
Unique Clients	1,348	1,407	-4%
Admits	1,731	1,835	-6%
Discharges	1,734	1,832	-5%
Bed Days	6,704	7,280	-8%

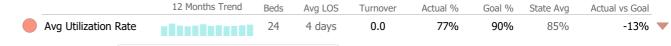
Data Submission Quality



Discharge Outcomes



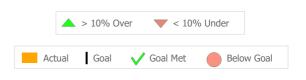
Bed Utilization



>110%

90-110%

	Jul	Aug	Sep	Oct	Nov	Dec	Jan	Feb	Mar	Apr	May	Jun	% Months Submitted
Admissions													100%
Discharges													100%
	1 or m	ore Reco	rds Subr	nitted to	DMHAS	S							



^{*} State Avg based on 9 Active Medically Monitored Detox 3.7D Programs

STR E MAT Employment

Cornell Scott-Hill Health Corporation

Addiction - Employment Services - Employment Services

Connecticut Dept of Mental Health and Addiction Services Program Quality Dashboard

Reporting Period: July 2018 - June 2019 (Data as of Sep 16, 2019)

Program Activity

Measure	Actual	1 Yr Ago	Variance %	
Unique Clients	13	1	1200%	•
Admits	12	2	500%	•
Discharges	-	1	-100%	•
Service Hours	3	_		

Recovery

Clients Receiving Services



9


69%

90%

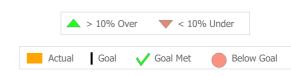
88%

-21% 🔻

Data Submission Quality







^{*} State Avg based on 15 Active Employment Services Programs

STR E MAT Recovery Coach

Cornell Scott-Hill Health Corporation

Addiction - Recovery Support - Peer Based Mentoring

Connecticut Dept of Mental Health and Addiction Services Program Quality Dashboard

Reporting Period: July 2018 - June 2019 (Data as of Sep 16, 2019)

Program Activity

Measure	Actual	1 Yr Ago	Variance %
Unique Clients	0		
Admits	-	-	
Discharges	-	-	

Data Submitted to DMHAS by Month
Jul Aug Sep Oct Nov Dec Jan Feb

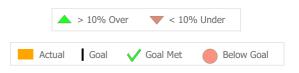
Admissions

Jul Aug Sep Oct Nov Dec Jan Feb Mar Apr May Jun % Months Submitted

O%

Discharges

1 or more Records Submitted to DMHAS



^{*} State Avg based on 5 Active Peer Based Mentoring Programs

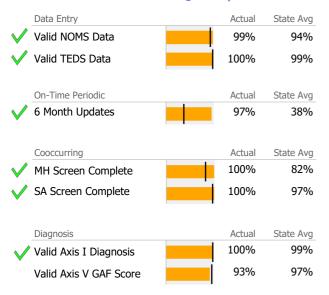
Reporting Period: July 2018 - June 2019 (Data as of Sep 16, 2019)

Addiction - Medication Assisted Treatment - Buprenorphine Maintenance

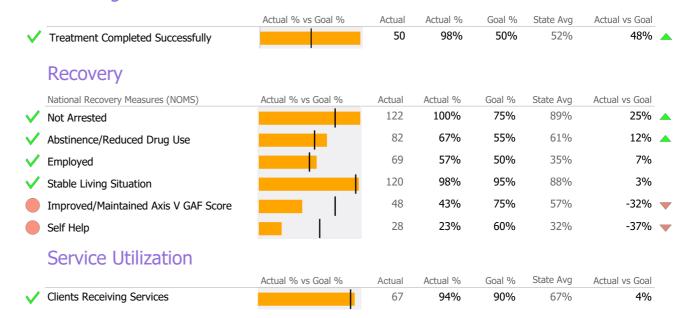
Program Activity

Measure	Actual	1 Yr Ago	Variance %	
Unique Clients	120	110	9%	
Admits	43	91	-53%	•
Discharges	51	31	65%	•
Service Hours	1,188	620	92%	•

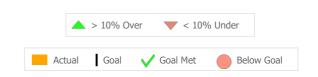
Data Submission Quality



Discharge Outcomes



	J	ul Aug	Sep	Oct	Nov	Dec	Jan	Feb	Mar	Apr	May	Jun	% Months Submitted
Admissions													83%
Discharges													100%
Services													75%
	1 0	r more Reco	ords Subi	mitted to	DMHAS								



^{*} State Avg based on 23 Active Buprenorphine Maintenance Programs