The Village for Families and Children Inc.

Hartford, CT

Monthly Trend

Connecticut Dept of Mental Health and Addiction Services
Provider Quality Dashboard

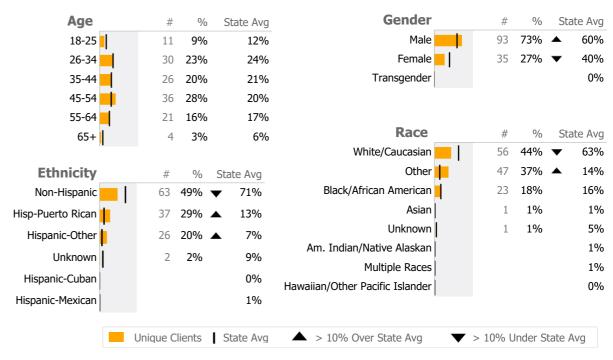
Reporting Period: July 2018 - March 2019 (Data as of Jun 26, 2019)

Provider Activity Measure Actual 1 Yr Ago Variance % Unique Clients 128 25 412%





Client Demographics



Survey Data Not Available

MAT - Naltrexone - Hartford

The Village for Families and Children Inc.

Addiction - Medication Assisted Treatment - Naltrexone

Connecticut Dept of Mental Health and Addiction Services Program Quality Dashboard

Reporting Period: July 2018 - March 2019 (Data as of Jun 26, 2019)

Program Activity

Measure	Actual	1 Yr Ago	Variance %	
Unique Clients	15	1	1400%	•
Admits	11	2	450%	•
Discharges	4	_		

Data Submission Quality

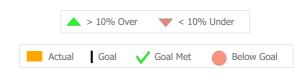
Data Entry		Actual	State Avg
✓ Valid NOMS Data		85%	79%
✓ Valid TEDS Data	·	100%	99%
On-Time Periodic		Actual	State Avg
6 Month Updates		0%	9%
Cooccurring		Actual	State Avg
MH Screen Complete		0%	81%
SA Screen Complete		100%	100%
Diagnosis		Actual	State Avg
Valid Axis I Diagnosis		93%	98%
Valid Axis V GAF Score		93%	95%

Discharge Outcomes

		Actual % vs Goal %	Actual	Actual %	Goal %	State Avg	Actual vs Goal	
	Treatment Completed Successfully		1	25%	50%	56%	-25%	
	Recovery							
	National Recovery Measures (NOMS)	Actual % vs Goal %	Actual	Actual %	Goal %	State Avg	Actual vs Goal	
/	Abstinence/Reduced Drug Use		9	60%	55%	58%	5%	
	Not Arrested		11	73%	75%	77%	-2%	
	Stable Living Situation		12	80%	95%	84%	-15%	_
	Self Help		5	33%	60%	42%	-27%	
V	Improved/Maintained Axis V GAF Score		7	88%	75%	57%	13%	
	Employed		1	7%	50%	19%	-43%	

Data Submitted to DMHAS by Month

2 0.00	Jul	Aug	Sep	Oct	Nov	Dec	Jan	Feb	Mar	% Months Submitted
Admissions										78%
Discharges										33%
	1 or mo	ore Record	ls Sub	mitted t	o DMHAS	5				



^{*} State Avg based on 8 Active Naltrexone Programs

STR E MAT Employment

The Village for Families and Children Inc.

Addiction - Employment Services - Employment Services

Connecticut Dept of Mental Health and Addiction Services Program Quality Dashboard

Reporting Period: July 2018 - March 2019 (Data as of Jun 26, 2019)

Program Activity

Measure	Actual	1 Yr Ago	Variance %
Unique Clients	0		
Admits	-	-	
Discharges	-	-	
Service Hours	_	_	

Recovery

National Recovery Measures (NOMS)	Actual % vs Goal %	Actual	Actual %	Goal %	State Avg	Actual vs Goal	
Employed		N/A	N/A	35%	29%	-35%	~

Service Utilization

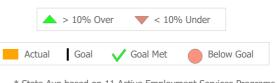
	Actual % vs Goal %	Actual	Actual %	Goal %	State Avg	Actual vs Goal
Clients Receiving Services		N/A	N/A	90%	80%	N/A

Data Submission Quality

Data Entry	Actual	State Avg
Valid NOMS Data	N/A	96%
On-Time Periodic	Actual	State Avg
6 Month Updates	N/A	37%

Data Submitted to DMHAS by Month

	Jul	Aug	Sep	Oct	Nov	Dec	Jan	Feb	Mar	% Months Submitted
Admissions										0%
Discharges										0%
	1 or mo	ore Reco	rds Subn	nitted to	DMHAS					



^{*} State Avg based on 11 Active Employment Services Programs

STR E MAT Recovery Coach

The Village for Families and Children Inc.

Addiction - Recovery Support - Peer Based Mentoring

Connecticut Dept of Mental Health and Addiction Services Program Quality Dashboard

Reporting Period: July 2018 - March 2019 (Data as of Jun 26, 2019)

Program Activity

Measure	Actual	1 Yr Ago	Variance %
Unique Clients	0		
Admits	-	-	
Discharges	-	-	

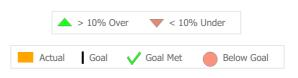
Data Submitted to DMHAS by Month
Jul Aug Sep Oct Nov Dec Jan Feb Mar % Months Submitted Admissions

0%

0%

Discharges

1 or more Records Submitted to DMHAS



^{*} State Avg based on 5 Active Peer Based Mentoring Programs

STR E-MAT

The Village for Families and Children Inc.

Addiction - Medication Assisted Treatment - Buprenorphine Maintenance

Connecticut Dept of Mental Health and Addiction Services Program Quality Dashboard

Reporting Period: July 2018 - March 2019 (Data as of Jun 26, 2019)

Program Activity

Measure	Actual	1 Yr Ago	Variance %	
Unique Clients	122	25	388%	•
Admits	82	25	228%	•
Discharges	48	3	1500%	•
Service Hours	2,310	152		

Data Submission Quality

Data Entry		Actual	State Avg
Valid NOMS Data		89%	93%
✓ Valid TEDS Data		100%	99%
On-Time Periodic		Actual	State Avg
6 Month Updates		0%	37%
Cooccurring		Actual	State Avg
MH Screen Complete		0%	84%
✓ SA Screen Complete	-	100%	99%
Diagnosis		Actual	State Avg
✓ Valid Axis I Diagnosis		99%	99%
✓ Valid Axis V GAF Score		99%	97%
*			

Discharge Outcomes



Data Submitted to DMHAS by Month

	Jul	Aug	Sep	Oct	Nov	Dec	Jan	Feb	Mar	% Months Submitted
Admissions										100%
Discharges										100%
Services										89%
	1 or r	nore Reco	rds Subi	mitted to	DMHAS	,				



^{*} State Avg based on 22 Active Buprenorphine Maintenance Programs

Women's REACH Program

The Village for Families and Children Inc.

Addiction - Case Management - Outreach & Engagement

Connecticut Dept of Mental Health and Addiction Services Program Quality Dashboard

Reporting Period: July 2018 - March 2019 (Data as of Jun 26, 2019)

Program Activity

Measure	Actual	1 Yr Ago	Variance %
Unique Clients	0		
Admits	-	-	
Discharges	-	-	
Service Hours	-	-	

Data Submitted to DMHAS by Month

	Jul	Aug	Sep	Oct	Nov	Dec	Jan	Feb	Mar	% Months Submitted
Admissions										0%
Discharges										0%
	_				DANIAG					

1 or more Records Submitted to DMHAS



^{*} State Avg based on 12 Active Outreach & Engagement Programs