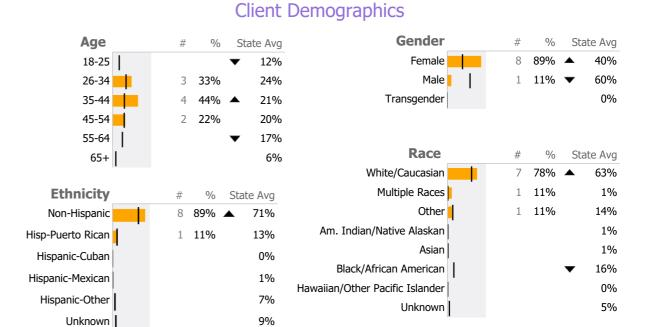
Thames River Community Services

Norwich, CT

Connecticut Dept of Mental Health and Addiction Services Provider Quality Dashboard

Reporting Period: July 2018 - March 2019 (Data as of Jun 19, 2019)

Provider Activity 1 Yr Ago Variance % Monthly Trend Measure Actual **Unique Clients** 9 10 -10% 0% Admits 1 1 Discharges 1 **-100%** ▼ Service Hours 218 215 1% ▲ > 10% Over 1 Yr Ago > 10% Under 1Yr Ago Clients by Level of Care Program Type Level of Care Type % **Mental Health** Case Management 9 100.0%



Survey Data Not Available

▲ > 10% Over State Avg

> 10% Under State Avg

Unique Clients State Avg

Next Step Scattered Site Program

Thames River Community Services

Mental Health - Case Management - Supportive Housing - Scattered Site

Connecticut Dept of Mental Health and Addiction Services Program Quality Dashboard

10%

Reporting Period: July 2018 - March 2019 (Data as of Jun 19, 2019)

100%

90%

97%

Program Activity

Measure	Actual	1 Yr Ago	Variance %	
Unique Clients	9	10	-10%	
Admits	1	1	0%	
Discharges	-	1	-100%	•
Service Hours	218	215	1%	

Recovery

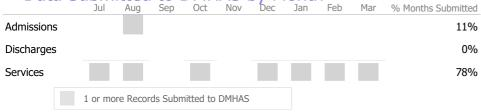
Clients Receiving Services

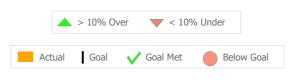
		Actual % vs Goal %	Actual	Actual %	Goal %	State Avg	Actual vs Goal	
	Service Utilization							
/	Stable Living Situation		9	100%	85%	86%	15%	
	National Recovery Measures (NOMS)	Actual % vs Goal %	Actual	Actual %	Goal %	State Avg	Actual vs Goal	

Data Submission Quality



Data Submitted to DMHAS by Month





^{*} State Avg based on 96 Active Supportive Housing – Scattered Site Programs