Supportive Environmental Living Facility Inc-SELF

Waterbury, CT

Connecticut Dept of Mental Health and Addiction Services Provider Quality Dashboard

Reporting Period: July 2018 - March 2019 (Data as of Jun 19, 2019)

Provider Activity

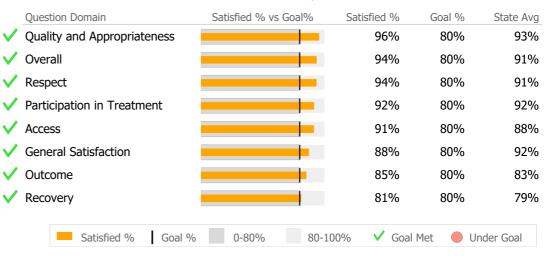




Clients by Level of Care

Program Type	Level of Care Type	#	%	
Mental Health				
	Residential Services		56	100.0%

Consumer Satisfaction Survey (Based on 48 FY18 Surveys)



Client Demographics

Age		#	%	Sta	ate Avg	Gender		#	%	State Avg
18-25		2	4%		12%	Male		35	63%	60%
26-34		5	9%	\blacksquare	24%	Female		21	38%	40%
35-44		10	18%		21%	Transgender				0%
45-54		14	25%		20%					
55-64		21	38%	•	17%					
65+		4	7%		6%	Race		#	%	State Avg
						White/Caucasian		37	66%	63%
Ethnicity		#	%	State	e Avg	Black/African American		14	25%	16%
Non-Hispanic		51	91%	•	71%	Other		3	5%	14%
Hispanic-Other		3	5%		7%	Hawaiian/Other Pacific Islander		1	2%	0%
Hisp-Puerto Rican		1	2%	•	13%	Unknown		1	2%	5%
Unknown		1	2%	•	9%	Am. Indian/Native Alaskan				1%
I		1	270			Asian				1%
Hispanic-Cuban					0%	Multiple Races				1%
Hispanic-Mexican					1%	·				
,										
I	U	nique C	lients	Sta	ite Avg	▲ > 10% Over State Avg	V >	> 10% U	nder St	ate Avg

19 Fourth St.ResSup 518-260

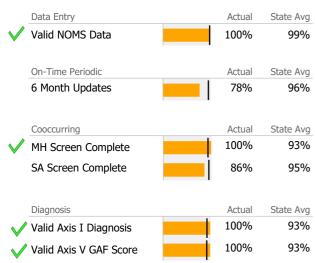
Supportive Environmental Living Facility Inc-SELF Mental Health - Residential Services - Residential Support Connecticut Dept of Mental Health and Addiction Services Program Quality Dashboard

Reporting Period: July 2018 - March 2019 (Data as of Jun 19, 2019)

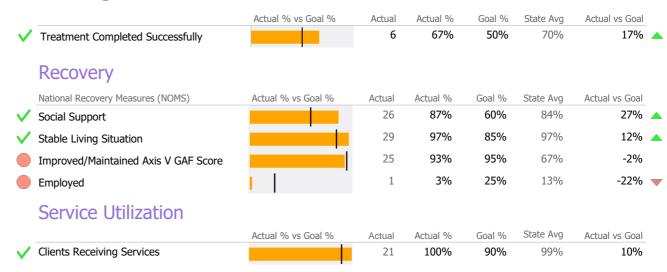
Program Activity

Measure	Actual	1 Yr Ago	Variance %	
Unique Clients	29	28	4%	
Admits	7	5	40%	•
Discharges	9	6	50%	•
Service Hours	1,084	1,010	7%	

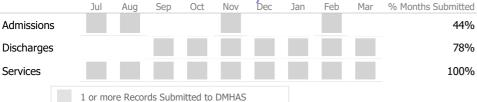
Data Submission Quality



Discharge Outcomes



Data Submitted to DMHAS by Month





^{*} State Avg based on 25 Active Residential Support Programs

19 Fourth St.SupRes 518-251

Supportive Environmental Living Facility Inc-SELF

Mental Health - Residential Services - Supervised Apartments

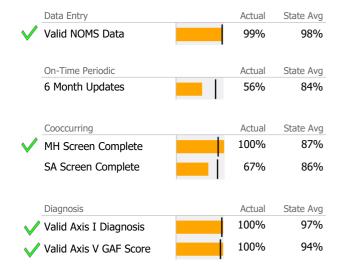
Connecticut Dept of Mental Health and Addiction Services Program Quality Dashboard

Reporting Period: July 2018 - March 2019 (Data as of Jun 19, 2019)

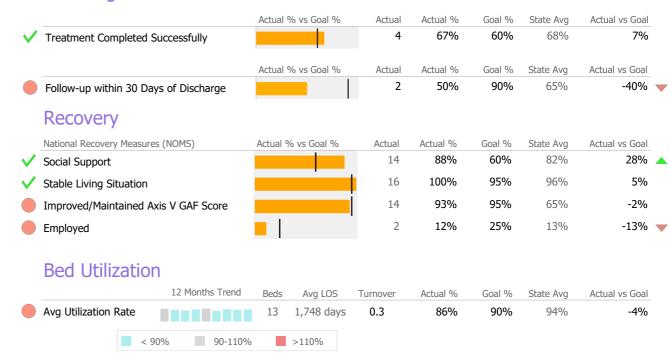
Program Activity

Measure	Actual	1 Yr Ago	Variance %	
Unique Clients	16	15	7%	
Admits	3	3	0%	
Discharges	6	3	100%	•
Bed Days	3,071	3,395	-10%	

Data Submission Quality



Discharge Outcomes



Data Submitted to DMHAS by Month





^{*} State Avg based on 79 Active Supervised Apartments Programs

47 PierpontStGeriSupRes518-252

Supportive Environmental Living Facility Inc-SELF

Mental Health - Residential Services - Supervised Apartments

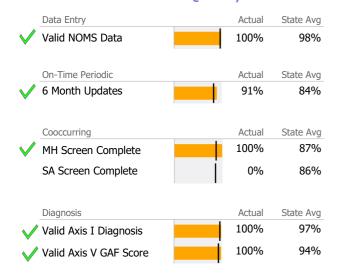
Connecticut Dept of Mental Health and Addiction Services Program Quality Dashboard

Reporting Period: July 2018 - March 2019 (Data as of Jun 19, 2019)

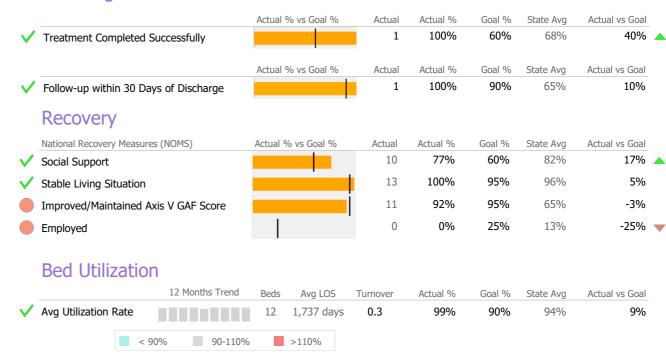
Program Activity

Measure	Actual	1 Yr Ago	Variance %	
Unique Clients	13	13	0%	
Admits	2	1	100%	•
Discharges	1	1	0%	
Bed Days	3,253	3,267	0%	

Data Submission Quality

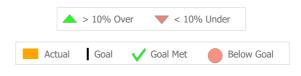


Discharge Outcomes



Data Submitted to DMHAS by Month





^{*} State Avg based on 79 Active Supervised Apartments Programs