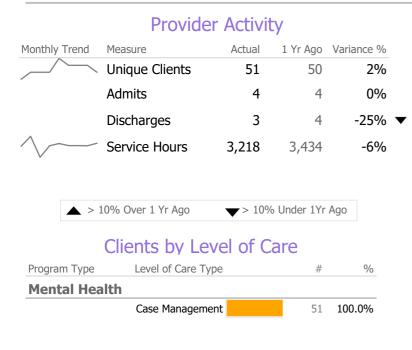
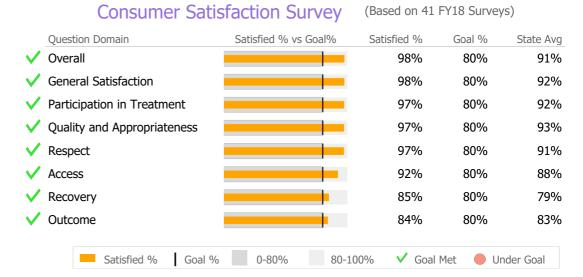
St. Vincent DePaul Place Middletown Inc.

Middletown, CT

Connecticut Dept of Mental Health and Addiction Services Provider Quality Dashboard

Reporting Period: July 2018 - March 2019 (Data as of Jun 19, 2019)





Client Demographics

Age 18-25 | 26-34 | 35-44 | 45-54 | 55-64 | 65+ |

Ethnicity Non-Hispanic Hisp-Puerto Rican Hispanic-Cuban Hispanic-Mexican Hispanic-Other Unknown

	#	%	State A	vg	Gender		#	%	Sta	ate Avg
			▼ 12	2%	Male		38	75%		60%
	5	10%	▼ 24	1%	Female		13	25%	▼	40%
	1	2%	▼ 21	%	Transgender					0%
	11	22%	20)%						
	23	45%	▲ 17	7%						
	11	22%	▲ €	5%	Race		#	%	Sta	ate Avg
					White/Caucasian		38	75%		63%
	#	%	State Av	g	Black/African American	•	13	25%		16%
	49	96%	▲ 71%	6	Am. Indian/Native Alaskan					1%
	2	4%	139	6	Asian					1%
			0%	6	Multiple Races					1%
					Hawaiian/Other Pacific Islander					0%
			19		Other	1			▼	14%
			79	6	Unknown	ľ				5%
			9%	6		l				
Unique Clients State Avg					\blacktriangle > 10% Over State Avg \checkmark > 10% Under State Avg				Avg	

Liberty Commons 314290

St. Vincent DePaul Place Middletown Inc. Mental Health - Case Management - Supportive Housing – Development

Recovery

Connecticut Dept of Mental Health and Addiction Services

Program Quality Dashboard


Reporting Period: July 2018 - March 2019 (Data as of Jun 19, 2019)

Program Activity

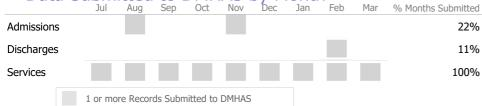
Measure	Actual	1 Yr Ago	Variance %	
Unique Clients	21	24	-13% 🔻	
Admits	2	3	-33% 🔻	
Discharges	1	3	-67% 🔻	
Service Hours	1,149	1,180	-3%	

National Recovery Measures (NOMS) Actual % vs Goal % Actual Actual % Goal % State Avg Actual vs Goal 21 100% 85% 92% 15% 🔺 Stable Living Situation \checkmark Service Utilization Actual % vs Goal % Actual % Goal % State Avg Actual vs Goal Actual **Clients Receiving Services** 20 100% 90% 95% 10%

Data Submission Quality



Data Submitted to DMHAS by Month



	>	10% Ove	r	V < 1	0% Und	er	
Actu	al	Goal	~	Goal Met		Belo	w Goal

* State Avg based on 66 Active Supportive Housing – Development Programs

Next Step Supportive Hsg314551

St. Vincent DePaul Place Middletown Inc.

Mental Health - Case Management - Supportive Housing - Scattered Site

Recovery

Connecticut Dept of Mental Health and Addiction Services

Program Quality Dashboard

Reporting Period: July 2018 - March 2019 (Data as of Jun 19, 2019)

Program Activity

Measure	Actual	1 Yr Ago	Variance %	
Unique Clients	30	26	15% 🔺	
Admits	2	1	100% 🔺	
Discharges	2	1	100% 🔺	
Service Hours	2,070	2,254	-8%	

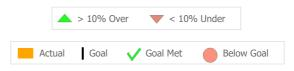
National Recovery Measures (NOMS) Actual % vs Goal % Actual % Goal % Actual vs Goal Actual State Avg 26 87% 85% 86% 2% Stable Living Situation Service Utilization State Avg Actual % vs Goal % Actual Actual % Goal % Actual vs Goal **Clients Receiving Services** 28 100% 90% 97% 10% \checkmark

Data Submission Quality



Data Submitted to DMHAS by Month





* State Avg based on 96 Active Supportive Housing – Scattered Site Programs