Office of Forensic Evaluation

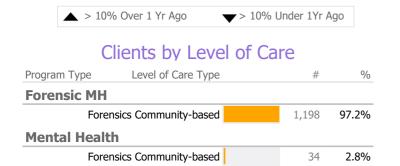
Middletown, CT

Connecticut Dept of Mental Health and Addiction Services Provider Quality Dashboard

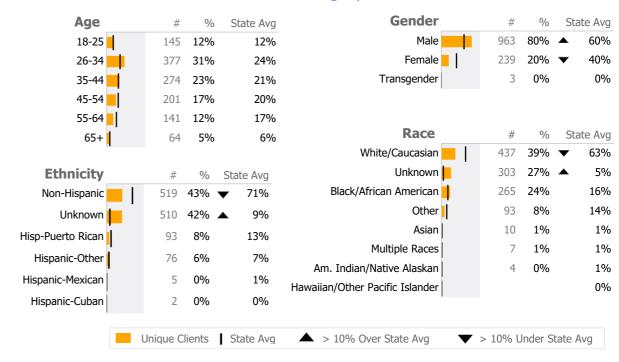
Reporting Period: July 2018 - March 2019 (Data as of Jun 19, 2019)

Provider Activity





Client Demographics



Survey Data Not Available

OFE - Bridgeport

Office of Forensic Evaluation

Forensic MH - Forensics Community-based - Office of Forensic Evaluation

Connecticut Dept of Mental Health and Addiction Services

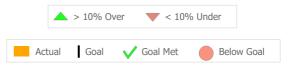
Program Quality Dashboard

Reporting Period: July 2018 - March 2019 (Data as of Jun 19, 2019)

Program Activity

Measure	Actual	1 Yr Ago	Variance %
Unique Clients	232	225	3%
Admits	227	228	0%
Discharges	226	211	7%

	Jul	Aug	Sep	Oct	Nov	Dec	Jan	Feb	Mar	% Months Submitted
Admissions										100%
Discharges										100%
	1 or mo	ore Recor	ds Subn	nitted to	DMHAS	;				



^{*} State Avg based on 5 Active Office of Forensic Evaluation Programs

OFE - Bridgeport2

Office of Forensic Evaluation

Mental Health - Forensics Community-based - Office of Forensic Evaluation

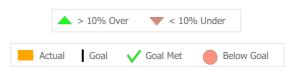
Connecticut Dept of Mental Health and Addiction Services Program Quality Dashboard

Reporting Period: July 2018 - March 2019 (Data as of Jun 19, 2019)

Program Activity

Measure	Actual	1 Yr Ago	Variance %	
Unique Clients	10	11	-9%	
Admits	9	11	-18%	•
Discharges	8	13	-38%	•





^{*} State Avg based on 6 Active Office of Forensic Evaluation Programs

OFE - Bridgeport3

Office of Forensic Evaluation

Mental Health - Forensics Community-based - Office of Forensic Evaluation

Connecticut Dept of Mental Health and Addiction Services Program Quality Dashboard

Reporting Period: July 2018 - March 2019 (Data as of Jun 19, 2019)

Program Activity

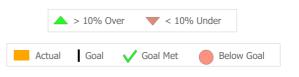
Measure	Actual	1 Yr Ago	Variance %
Unique Clients	0		
Admits	-	-	
Discharges	-	-	

Data Submitted to DMHAS by Month
Jul Aug Sep Oct Nov Dec Jan Feb Mar % Months Submitted

Admissions

Discharges

O%



^{*} State Avg based on 6 Active Office of Forensic Evaluation Programs

OFE - Central Ops

Office of Forensic Evaluation

Forensic MH - Forensics Community-based - Office of Forensic Evaluation

Connecticut Dept of Mental Health and Addiction Services Program Quality Dashboard

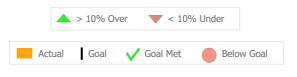
Reporting Period: July 2018 - March 2019 (Data as of Jun 19, 2019)

Program Activity

Measure	Actual	1 Yr Ago	Variance %
Unique Clients	2	2	0%
Admits	-	-	
Discharges	-	-	

Data Submitted to DMHAS by Month Jul Aug Sep Oct Nov Dec Jan Feb Mar % Months Submitted

Admissions 0%
Discharges 0%



^{*} State Avg based on 5 Active Office of Forensic Evaluation Programs

OFE - Central Ops 3

Office of Forensic Evaluation

Mental Health - Forensics Community-based - Office of Forensic Evaluation

Connecticut Dept of Mental Health and Addiction Services Program Quality Dashboard

Reporting Period: July 2018 - March 2019 (Data as of Jun 19, 2019)

Program Activity


Measure	Actual	1 Yr Ago	Variance %
Unique Clients	0		
Admits	-	-	
Discharges	-	-	

Data Submitted to DMHAS by Month
Jul Aug Sep Oct Nov Dec Jan Feb Mar % Months Submitted

Admissions

O%

Discharges



^{*} State Avg based on 6 Active Office of Forensic Evaluation Programs

OFE - Central Ops2

Office of Forensic Evaluation

Mental Health - Forensics Community-based - Office of Forensic Evaluation

Connecticut Dept of Mental Health and Addiction Services Program Quality Dashboard

Reporting Period: July 2018 - March 2019 (Data as of Jun 19, 2019)

Program Activity

Measure	Actual	1 Yr Ago	Variance %
Unique Clients	0		
Admits	-	-	
Discharges	-	-	

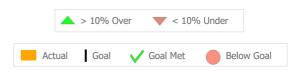
Data Submitted to DMHAS by Month
Jul Aug Sep Oct Nov Dec Jan Feb Mar % Months Submitted Admissions

0%

0%

1 or more Records Submitted to DMHAS

Discharges



^{*} State Avg based on 6 Active Office of Forensic Evaluation Programs

OFE - Hartford

Office of Forensic Evaluation

Forensic MH - Forensics Community-based - Office of Forensic Evaluation

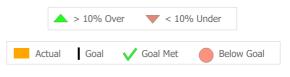
Connecticut Dept of Mental Health and Addiction Services Program Quality Dashboard

Reporting Period: July 2018 - March 2019 (Data as of Jun 19, 2019)

Program Activity

Measure	Actual	1 Yr Ago	Variance %	
Unique Clients	384	335	15%	•
Admits	244	204	20%	•
Discharges	246	218	13%	•

			OHIL	Dy I'I		וויוט	LU	IILLCU	Jubii	Data
% Months Submitted	Mar	Feb	Jan	Dec	Nov	Oct	Sep	Aug	Jul	
100%										Admissions
100%										Discharges
				S	DMHA	mitted to	ds Sub	ore Record	1 or m	



^{*} State Avg based on 5 Active Office of Forensic Evaluation Programs

OFE - Hartford2

Office of Forensic Evaluation

Mental Health - Forensics Community-based - Office of Forensic Evaluation

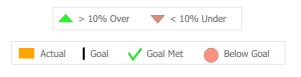
Connecticut Dept of Mental Health and Addiction Services Program Quality Dashboard

Reporting Period: July 2018 - March 2019 (Data as of Jun 19, 2019)

Program Activity

Measure	Actual	1 Yr Ago	Variance %	
Unique Clients	18	18	0%	
Admits	8	11	-27%	•
Discharges	10	11	-9%	

	Data	Jubii	IILLCU	LU	וויוט		Dy I.	IUIIL	.1 1		
		Jul	Aug	Sep	Oct	Nov	Dec	Jan	Feb	Mar	% Months Submitted
Adr	missions										67%
Dis	charges										67%
		1 or m	ore Recor	ds Sub	mitted t	o DMHA	S				



^{*} State Avg based on 6 Active Office of Forensic Evaluation Programs

OFE - Hartford3

Office of Forensic Evaluation

Mental Health - Forensics Community-based - Office of Forensic Evaluation

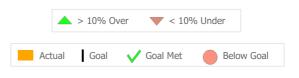
Connecticut Dept of Mental Health and Addiction Services Program Quality Dashboard

Reporting Period: July 2018 - March 2019 (Data as of Jun 19, 2019)

Program Activity

Measure	Actual	1 Yr Ago	Variance %
Unique Clients	3	3	0%
Admits	-	-	
Discharges	1	1	0%





^{*} State Avg based on 6 Active Office of Forensic Evaluation Programs

OFE - New Haven

Office of Forensic Evaluation

Forensic MH - Forensics Community-based - Office of Forensic Evaluation

Connecticut Dept of Mental Health and Addiction Services Program Quality Dashboard

Reporting Period: July 2018 - March 2019 (Data as of Jun 19, 2019)

Program Activity

Measure	Actual	1 Yr Ago	Variance %	
Unique Clients	529	500	6%	
Admits	161	130	24%	•
Discharges	131	130	1%	

Data	Jubili	ILLEU	LU	וויוט		Dy I	'IOIIL	.1 1		
	Jul	Aug	Sep	Oct	Nov	Dec	Jan	Feb	Mar	% Months Submitted
Admissions										100%
Discharges										100%
	1 or mo	re Record	ls Sub	mitted t	o DMHA	S				



^{*} State Avg based on 5 Active Office of Forensic Evaluation Programs

OFE - New Haven2

Office of Forensic Evaluation

Mental Health - Forensics Community-based - Office of Forensic Evaluation

Connecticut Dept of Mental Health and Addiction Services Program Quality Dashboard

Reporting Period: July 2018 - March 2019 (Data as of Jun 19, 2019)

Program Activity

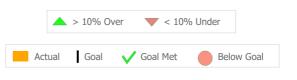
Measure	Actual	1 Yr Ago	Variance %
Unique Clients	1		
Admits	1	-	
Discharges	-	-	

Data Submitted to DMHAS by Month
Jul Aug Sep Oct Nov Dec Jan Feb Mar % Months Submitted

Admissions

Discharges

1 or more Records Submitted to DMHAS



^{*} State Avg based on 6 Active Office of Forensic Evaluation Programs

OFE - New Haven3

Office of Forensic Evaluation

Mental Health - Forensics Community-based - Office of Forensic Evaluation

Connecticut Dept of Mental Health and Addiction Services Program Quality Dashboard

Reporting Period: July 2018 - March 2019 (Data as of Jun 19, 2019)

Program Activity

Measure	Actual	1 Yr Ago	Variance %
Unique Clients	0		
Admits	-	-	
Discharges	-	-	


Data Submitted to DMHAS by Month

Jul Aug Sep Oct Nov Dec Jan Feb Mar % Months Submitted

Admissions

Discharges

O%



^{*} State Avg based on 6 Active Office of Forensic Evaluation Programs

OFE - Norwich

Office of Forensic Evaluation

Forensic MH - Forensics Community-based - Office of Forensic Evaluation

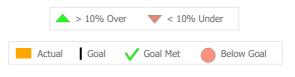
Connecticut Dept of Mental Health and Addiction Services Program Quality Dashboard

Reporting Period: July 2018 - March 2019 (Data as of Jun 19, 2019)

Program Activity

Measure	Actual	1 Yr Ago	Variance %	
Unique Clients	150	122	23%	•
Admits	141	109	29%	•
Discharges	128	112	14%	•

Data	Jubili	itteu	LU	וויוש		Dy I	· IOI IC	.1 1		
	Jul	Aug	Sep	Oct	Nov	Dec	Jan	Feb	Mar	% Months Submitted
Admissions										100%
Discharges										100%
	1 or mo	re Record	ds Sub	mitted t	o DMHA	S				



^{*} State Avg based on 5 Active Office of Forensic Evaluation Programs

OFE - Norwich 2

Office of Forensic Evaluation

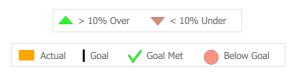
Mental Health - Forensics Community-based - Office of Forensic Evaluation

Connecticut Dept of Mental Health and Addiction Services
Program Quality Dashboard
Reporting Period: July 2018 - March 2019 (Data as of Jun 19, 2019)

Program Activity

Measure	Actual	1 Yr Ago	Variance %
Unique Clients	2	2	0%
Admits	1	1	0%
Discharges	2	2	0%





^{*} State Avg based on 6 Active Office of Forensic Evaluation Programs

OFE - Norwich 3

Office of Forensic Evaluation

Mental Health - Forensics Community-based - Office of Forensic Evaluation

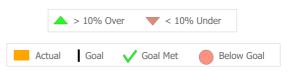
Connecticut Dept of Mental Health and Addiction Services
Program Quality Dashboard

Reporting Period: July 2018 - March 2019 (Data as of Jun 19, 2019)

Program Activity

Measure	Actual	1 Yr Ago	Variance %	
Unique Clients	0	1		•
Admits	-	-		
Discharges	_	1	-100%	•

Data Submitted to DMHAS by Month Jul Aug Sep Oct Nov Dec Jan Feb Mar % Months Submitted Admissions Discharges O%



^{*} State Avg based on 6 Active Office of Forensic Evaluation Programs