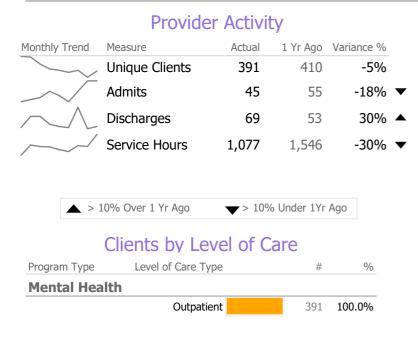
New Milford Hospital

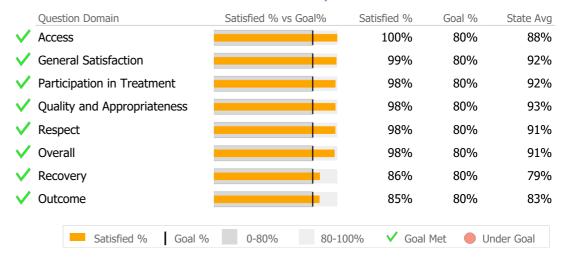
New Milford, CT

Connecticut Dept of Mental Health and Addiction Services Provider Quality Dashboard

Reporting Period: July 2018 - March 2019 (Data as of Jun 19, 2019)



Consumer Satisfaction Survey (Based on 130 FY18 Surveys)



Client Demographics

Age	#	%	State Avg	Gender	#	%	State Avg
18-25	27	7%	12%	Female	246	63%	▲ 40%
26-34	84	22%	24%	Male 📒 📔	145	37%	▼ 60%
35-44	57	15%	21%	Transgender			0%
45-54	74	19%	20%				
55-64	95	24%	17%				
65+	53	14%	6%	Race	#	%	State Avg
				White/Caucasian	375	96%	▲ 63%
Ethnicity	#	%	State Avg	Black/African American	9	2%	▼ 16%
Non-Hispanic	375	96%	▲ 71%	Am. Indian/Native Alaskan	2	1%	1%
Hispanic-Other	9	2%	7%	Other	2	1%	▼ 14%
Hisp-Puerto Rican	4	1%	▼ 13%	Unknown	2	1%	5%
Unknown	2	1%	9%	Multiple Races	1	0%	1%
				Asian			1%
Hispanic-Mexican	1	0%	1%	Hawaiian/Other Pacific Islander			0%
Hispanic-Cuban			0%				
	Jnique C	lients	State Avg	▲ > 10% Over State Avg	> 10% L	Inder S	tate Avg


Connecticut Dept of Mental Health and Addiction Services Program Quality Dashboard

Reporting Period: July 2018 - March 2019 (Data as of Jun 19, 2019)

Program Activity

Measure	Actual	1 Yr Ago	Variance %	
Unique Clients	391	410	-5%	
Admits	45	55	-18%	•
Discharges	69	53	30%	
Service Hours	1,077	1,546	-30%	▼

Data Submission Quality





Discharge Outcomes

	Actual % vs Goal %	Actual	Actual %	Goal %	State Avg	Actual vs Goal	_
Treatment Completed Successfully		4	6%	50%	52%	-44%	
Recovery							
National Recovery Measures (NOMS)	Actual % vs Goal %	Actual	Actual %	Goal %	State Avg	Actual vs Goal	
Social Support		371	94%	60%	67%	34%	-
Employed		153	39%	30%	25%	9%	
Stable Living Situation		384	97%	95%	85%	2%	
Improved/Maintained Axis V GAF Score	– 1 [–]	69	19%	75%	51%	-56%	
Service Utilization							
	Actual % vs Goal %	Actual	Actual %	Goal %	State Avg	Actual vs Goal	_
Clients Receiving Services		283	87%	90%	86%	-3%	
Convice Engagement							
Service Engagement							
	Actual % vs Goal %	Actual	Actual %	Goal %	State Avg	Actual vs Goal	_

Data Submitted to DMHAS by Month



