Mercy Housing and Shelter Corporation


Hartford, CT

Connecticut Dept of Mental Health and Addiction Services Provider Quality Dashboard

Reporting Period: July 2018 - March 2019 (Data as of Jun 19, 2019)

Provider Activity

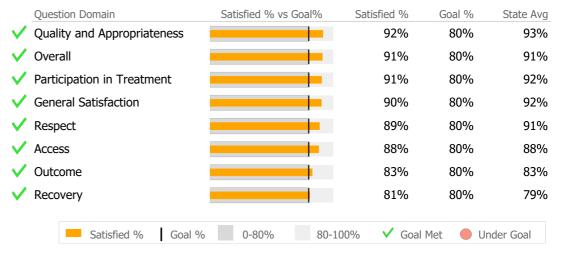




Clients by Level of Care

Program Type	#	%	
Mental Heal	th		
	Case Management	129	44.0%
	Crisis Services	28	9.6%
	14	4.8%	
Addiction			
	Residential Services	74	25.3%
	Case Management	48	16.4%

Consumer Satisfaction Survey (Based on 136 FY18 Surveys)



Client Demographics

Age	#	%	State Avg	Gender	#	%	State Avg
18-25	9	3%	12%	Female	148	51%	4 0%
26-34	63	22%	24%	Male	143	49%	▼ 60%
35-44	60	21%	21%	Transgender			0%
45-54	75	26%	20%				
55-64	70	24%	17%				
65+	15	5%	6%	Race	#	%	State Avg
				Black/African American	164	56%	▲ 16%
Ethnicity	#	%	State Avg	White/Caucasian 📙 📗	87	30%	▼ 63%
Non-Hispanic	231	79%	71%	Other I	29	10%	14%
Hisp-Puerto Rican	39	13%	13%	Unknown	7	2%	5%
Hispanic-Other	20	7%	7%	Am. Indian/Native Alaskan	3	1%	1%
Hispanic-Mexican	1	0%	1%	Hawaiian/Other Pacific Islander	2	1%	0%
				Asian			1%
Unknown	1	0%	9%	Multiple Races			1%
Hispanic-Cuban			0%	'			
	Unique C	`lients	State Avg	▲ > 10% Over State Avg	> 10% \	Inder St	tate Avo

BOS 193 Units Middletown

Mercy Housing and Shelter Corporation

Mental Health - Case Management - Supportive Housing - Scattered Site

Connecticut Dept of Mental Health and Addiction Services
Program Quality Dashboard

Reporting Period: July 2018 - March 2019 (Data as of Jun 19, 2019)

Program Activity

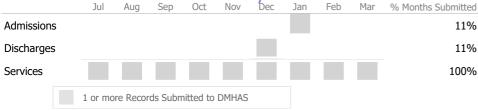
Measure	Actual	1 Yr Ago	Variance %	
Unique Clients	15	15	0%	
Admits	1	1	0%	
Discharges	1	1	0%	
Service Hours	324	209	55%	•

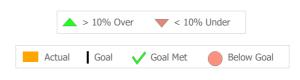
Recovery

/	Clients Receiving Services		14	100%	90%	97%	10%
		Actual % vs Goal %	Actual	Actual %	Goal %	State Avg	Actual vs Goal
	Service Utilization						
/	Stable Living Situation		13	87%	85%	86%	2%
	National Recovery Measures (NOMS)	Actual % vs Goal %	Actual	Actual %	Goal %	State Avg	Actual vs Goal

Data Submission Quality

Data Entry	Actual	State Avg
✓ Valid NOMS Data	100%	98%
On-Time Periodic	Actual	State Avg
6 Month Updates	92%	89%





^{*} State Avg based on 96 Active Supportive Housing – Scattered Site Programs

Community Respite 615201


Mercy Housing and Shelter Corporation Mental Health - Crisis Services - Respite Bed Connecticut Dept of Mental Health and Addiction Services Program Quality Dashboard

Reporting Period: July 2018 - March 2019 (Data as of Jun 19, 2019)

Program Activity

Measure	Actual	1 Yr Ago	Variance %	
Unique Clients	28	23	22%	•
Admits	24	19	26%	•
Discharges	21	18	17%	•
Bed Days	1,171	1,232	-5%	

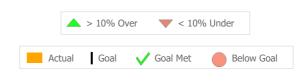
Discharge Outcomes



Bed Utilization







^{*} State Avg based on 10 Active Respite Bed Programs

Hartford Supportive Housing 9 203

Mercy Housing and Shelter Corporation

Mental Health - Case Management - Supportive Housing - Scattered Site

Connecticut Dept of Mental Health and Addiction Services Program Quality Dashboard

Goal %

90%

State Avg

97%

Actual vs Goal

10%

Reporting Period: July 2018 - March 2019 (Data as of Jun 19, 2019)

Actual %

100%

Actual

9

Program Activity

Measure	Actual	1 Yr Ago	Variance %
Unique Clients	10	10	0%
Admits	-	-	
Discharges	1	-	
Service Hours	134	232	-42% ▼

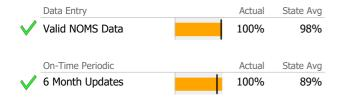
Recovery

Clients Receiving Services



Actual % vs Goal %

Data Submission Quality



Data Submitted to DMHAS by Month





* State Avg based on 96 Active Supportive Housing – Scattered Site Programs

Homeless Outreach 615294

Mercy Housing and Shelter Corporation

Mental Health - Case Management - Outreach & Engagement

Connecticut Dept of Mental Health and Addiction Services Program Quality Dashboard

Reporting Period: July 2018 - March 2019 (Data as of Jun 19, 2019)

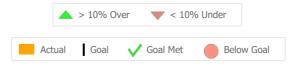
Program Activity

Measure	Actual	1 Yr Ago	Variance %
Unique Clients	54	55	-2%
Admits	32	31	3%
Discharges	27	27	0%
Service Hours	370	287	29% 🔺

Service Engagement



	Jui	Aug	Sep	OCT	IVOV	Dec	Jan	reb	Mar	% Months Submitted
Admissions										100%
Discharges										78%
Services										100%
1 or more Records Submitted to DMHAS										



^{*} State Avg based on 42 Active Outreach & Engagement Programs

Mercy House 903832

Mercy Housing and Shelter Corporation

Addiction - Residential Services - AIDS Residential

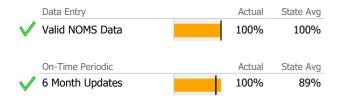
Connecticut Dept of Mental Health and Addiction Services Program Quality Dashboard

Reporting Period: July 2018 - March 2019 (Data as of Jun 19, 2019)

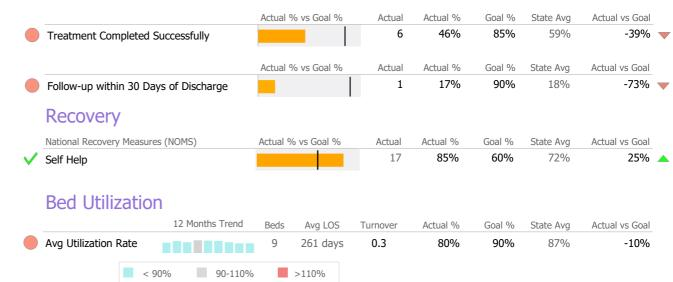
Program Activity

Measure	Actual	1 Yr Ago	Variance %	
Unique Clients	18	17	6%	
Admits	12	8	50%	•
Discharges	13	10	30%	•
Bed Days	1,982	2,175	-9%	

Data Submission Quality




Discharge Outcomes



Data Submitted to DMHAS by Month





> 10% Over

^{*} State Avg based on 3 Active AIDS Residential Programs

Middletown Supportive Housing HUD 22

Mercy Housing and Shelter Corporation

Mental Health - Case Management - Supportive Housing - Scattered Site

Connecticut Dept of Mental Health and Addiction Services Program Quality Dashboard

Goal %

90%

State Avg

97%

Actual vs Goal

10%

Reporting Period: July 2018 - March 2019 (Data as of Jun 19, 2019)

Actual %

100%

Actual

20

Program Activity

Measure	Actual	1 Yr Ago	Variance %	
Unique Clients	22	24	-8%	
Admits	-	1	-100%	•
Discharges	2	2	0%	
Service Hours	434	632	-31%	•

Recovery

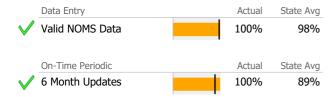
National Recovery Measures (NOMS)

Clients Receiving Services

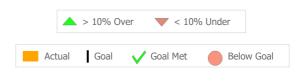
/	Stable Living Situation		20	91%	85%	86%	6%
	Service Utilization						
		Actual % vs Goal %	Actual	Actual %	Goal %	State Avg	Actual vs Goal

Actual % vs Goal %

Data Submission Quality







^{*} State Avg based on 96 Active Supportive Housing – Scattered Site Programs

Next Step Supportive Hsg615551

Mercy Housing and Shelter Corporation

Mental Health - Case Management - Supportive Housing - Scattered Site

Connecticut Dept of Mental Health and Addiction Services Program Quality Dashboard

90%

97%

10%

Reporting Period: July 2018 - March 2019 (Data as of Jun 19, 2019)

Program Activity

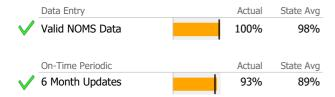
Measure	Actual	1 Yr Ago	Variance %
Unique Clients	19	19	0%
Admits	-	-	
Discharges	4	2	100% 🔺
Service Hours	362	355	2%

Recovery

Clients Receiving Services

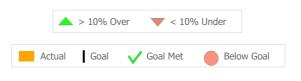
	National Recovery Measures (NOMS)	Actual % vs Goal %	Actual	Actual %	Goal %	State Avg	Actual vs Goal
V	Stable Living Situation		17	89%	85%	86%	4%
	Service Utilization						
		Actual % vs Goal %	Actual	Actual %	Goal %	State Avg	Actual vs Goal

Data Submission Quality



Data Submitted to DMHAS by Month





^{*} State Avg based on 96 Active Supportive Housing – Scattered Site Programs

15

100%

Next Step Supportive Hsg615553

Mercy Housing and Shelter Corporation

Mental Health - Case Management - Supportive Housing - Scattered Site

Connecticut Dept of Mental Health and Addiction Services Program Quality Dashboard

Goal %

90%

State Avg

97%

Actual vs Goal

10%

Reporting Period: July 2018 - March 2019 (Data as of Jun 19, 2019)

Program Activity

Measure	Actual	1 Yr Ago	Variance %
Unique Clients	9	9	0%
Admits	-	-	
Discharges	-	-	
Service Hours	180	140	28% 🔺

Recovery

Clients Receiving Services

National Recovery Measures (NOMS)	Actual % vs Goal %	Actual	Actual %	Goal %	State Avg	Actual vs Goal	
Stable Living Situation		9	100%	85%	86%	15%	_
Service Utilization							

Actual

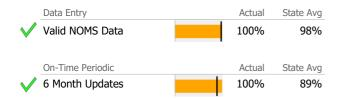
9

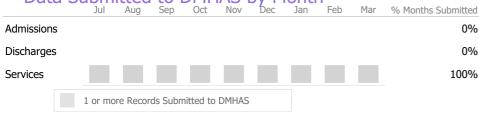
Actual %

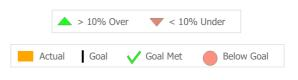
100%

Actual % vs Goal %

Data Submission Quality







^{*} State Avg based on 96 Active Supportive Housing – Scattered Site Programs

Recovery House 903737

Mercy Housing and Shelter Corporation

Addiction - Residential Services - Recovery House

Connecticut Dept of Mental Health and Addiction Services Program Quality Dashboard


Reporting Period: July 2018 - March 2019 (Data as of Jun 19, 2019)

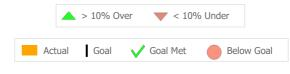
Program Activity

Measure	Actual	1 Yr Ago	Variance %	
Unique Clients	57	26	119%	•
Admits	47	19	147%	•
Discharges	45	20	125%	•
Bed Days	4,917	1,666	195%	•

Discharge Outcomes







^{*} State Avg based on 12 Active Recovery House Programs

Shelter 903450

Mercy Housing and Shelter Corporation

Addiction - Residential Services - Shelter

Connecticut Dept of Mental Health and Addiction Services Program Quality Dashboard Reporting Period: July 2018 - March 2019 (Data as of Jun 19, 2019)

Program Activity

Measure	Actual	1 Yr Ago	Variance %
Unique Clients	0		
Admits	-	-	
Discharges	-	-	

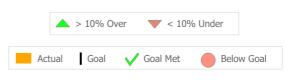
Data Submitted to DMHAS by Month
Jul Aug Sep Oct Nov Dec Jan Feb Mar % Months Submitted

Admissions

Discharges

O%

1 or more Records Submitted to DMHAS



^{*} State Avg based on 3 Active Shelter Programs

Supportive Housing CM 903200

Mercy Housing and Shelter Corporation

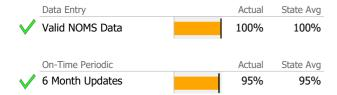
Addiction - Case Management - Supportive Housing - Scattered Site

Connecticut Dept of Mental Health and Addiction Services
Program Quality Dashboard
Reporting Period: July 2018 - March 2019 (Data as of Jun 19, 2019)

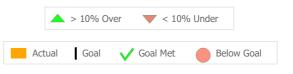
Program Activity

Measure	Actual	1 Yr Ago	Variance %	
Unique Clients	48	51	-6%	
Admits	-	1	-100%	•
Discharges	4	3	33%	•
Service Hours	671	1,001	-33%	•

Data Submission Quality



	Jul	Aug	Sep	Oct	Nov	Dec	Jan	Feb	Mar	% Months Submitted
Admissions										0%
Discharges										33%
Services										100%
	1 or m	ore Record	ds Subn	nitted to	DMHAS					



^{*} State Avg based on 1 Active Supportive Housing – Scattered Site Programs

The Residence 615250

Mercy Housing and Shelter Corporation

Mental Health - Residential Services - Supervised Apartments

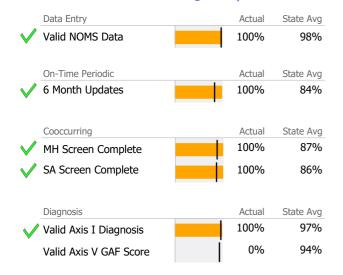
Connecticut Dept of Mental Health and Addiction Services Program Quality Dashboard

Reporting Period: July 2018 - March 2019 (Data as of Jun 19, 2019)

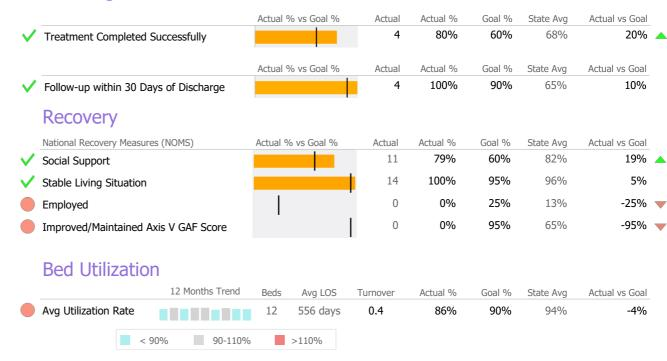
Program Activity

Measure	Actual	1 Yr Ago	Variance %	
Unique Clients	14	14	0%	
Admits	3	4	-25%	•
Discharges	5	5	0%	
Bed Days	2,823	3,028	-7%	

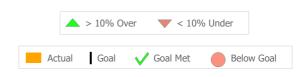
Data Submission Quality



Discharge Outcomes







^{*} State Avg based on 79 Active Supervised Apartments Programs