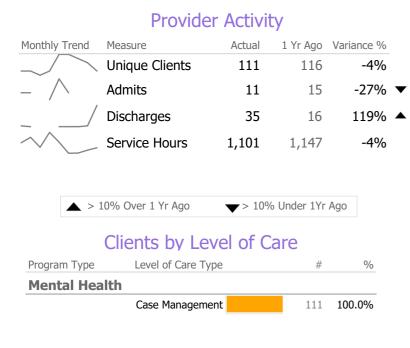
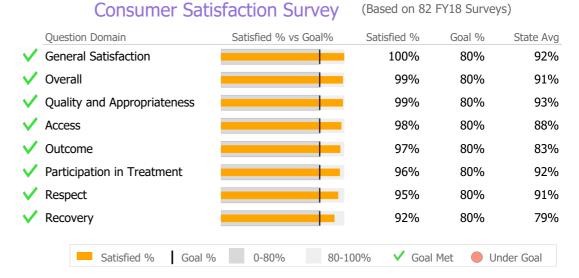
## Liberty Community Services

New Haven, CT

## Connecticut Dept of Mental Health and Addiction Services Provider Quality Dashboard

Reporting Period: July 2018 - March 2019 (Data as of Jun 25, 2019)





## **Client Demographics**

Age 18-25 | 26-34 | 35-44 | 45-54 | 55-64 | 65+ |

Ethnicity Non-Hispanic Hisp-Puerto Rican Hispanic-Other Unknown Hispanic-Cuban Hispanic-Mexican

	#	%	State Avg	Gender		#	%	State Avg
			<b>▼</b> 12%	Male		74	67%	60%
	7	6%	<b>▼</b> 24%	Female		37	33%	40%
	13	12%	21%	Transgender				0%
İ.	36	32%	<b>▲</b> 20%					
	45	41%	<b>▲</b> 17%					
-	10	9%	6%	Race		#	%	State Avg
				White/Caucasian		48	43%	▼ 63%
	#	%	State Avg	Black/African American		43	39%	<b>▲</b> 16%
	83	75%	71%	Other	•	18	16%	14%
	19	17%	13%	Multiple Races		2	2%	1%
	8	7%	7%	Am. Indian/Native Alaskan				1%
	1	1%	9%	Asian				1%
	1	170		Hawaiian/Other Pacific Islander				0%
			0%	Unknown				5%
			1%	l				
	Unique C	lients	State Avg	> 10% Over State Avg	$\bullet$	> 10% U	nder St	tate Avg

#### **BOS - 134**

Liberty Community Services Mental Health - Case Management - Supportive Housing – Scattered Site Connecticut Dept of Mental Health and Addiction Services

#### Program Quality Dashboard

Reporting Period: July 2018 - March 2019 (Data as of Jun 25, 2019)

# **Program Activity**

Measure	Actual	1 Yr Ago	Variance %
Unique Clients	0		
Admits	-	-	
Discharges	-	-	
Service Hours	-	-	

## Recovery

National Recovery Measures (NOMS)	Actual % vs Goal %	Actual	Actual %	Goal %	State Avg	Actual vs Goal	
Stable Living Situation		N/A	N/A	85%	86%	-85%	-
Service Utilization							
	Actual % vs Goal %	Actual	Actual %	Goal %	State Avg	Actual vs Goal	
Clients Receiving Services		N/A	N/A	90%	97%	N/A	

# Data Submission Quality

Data Entry	Actual	State Avg
Valid NOMS Data	N/A	98%
On-Time Periodic	Actual	State Avg
6 Month Updates	N/A	89%

## Data Submitted to DMHAS by Month

		Jul	Aug	Sep	Oct	Nov	Dec	Jan	Feb	Mar	% Months Submitted
Admission	S										0%
Discharge	S										0%
1 or more Records Submitted to DMHAS											

	> 10% 0	ver 🔻 < 10°	% Under	
Actual	Goal	🗸 Goal Met	Belov	v Goal

#### **BOS 193 Units New Haven**

Liberty Community Services

Mental Health - Case Management - Supportive Housing - Scattered Site

Connecticut Dept of Mental Health and Addiction Services

#### Program Quality Dashboard

Actual vs Goal

9%

Reporting Period: July 2018 - March 2019 (Data as of Jun 25, 2019)

# **Program Activity**

Measure	Actual	1 Yr Ago	Variance %
Unique Clients	17	20	-15% 🔻
Admits	1	4	-75% 🔻
Discharges	1	4	-75% 🔻
Service Hours	361	345	5%

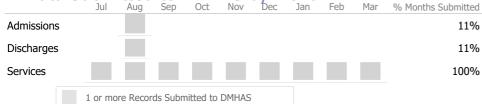
# National Recovery Mature (NOMS) Actual % vs Goal % Actual % Goal % State Avg Stable Living Situation 16 94% 85% 86% Service Utilization

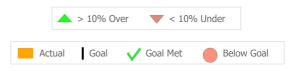
		Actual % vs Goal %	Actual	Actual %	Goal %	State Avg	Actual vs Goal
$\checkmark$ (	Clients Receiving Services		16	100%	90%	97%	10%

# Data Submission Quality



## Data Submitted to DMHAS by Month





#### **Cannon House**

Liberty Community Services Mental Health - Case Management - Supportive Housing – Development Connecticut Dept of Mental Health and Addiction Services

#### Program Quality Dashboard

Reporting Period: July 2018 - March 2019 (Data as of Jun 25, 2019)

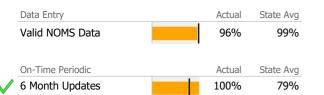
# **Program Activity**

Measure	Actual	1 Yr Ago	Variance %	
Unique Clients	19	20	-5%	
Admits	4	3	33% 🔺	
Discharges	2	6	-67% 🔻	
Service Hours	196	221	-11% 🔻	

### Recovery

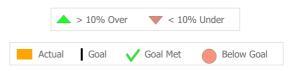
	· ·						
	National Recovery Measures (NOMS)	Actual % vs Goal %	Actual	Actual %	Goal %	State Avg	Actual vs Goal
$\checkmark$	Stable Living Situation		17	89%	85%	92%	4%
	Service Utilization						
		Actual % vs Goal %	Actual	Actual %	Goal %	State Avg	Actual vs Goal
$\checkmark$	Clients Receiving Services		17	100%	90%	95%	10%

# Data Submission Quality



## Data Submitted to DMHAS by Month





\* State Avg based on 66 Active Supportive Housing – Development Programs

#### Liberty SAMSHA Apartments

Liberty Community Services Mental Health - Case Management - Supportive Housing – Scattered Site Connecticut Dept of Mental Health and Addiction Services

#### Program Quality Dashboard

Reporting Period: July 2018 - March 2019 (Data as of Jun 25, 2019)

# **Program Activity**

Measure	Actual	1 Yr Ago	Variance %
Unique Clients	58	57	2%
Admits	5	5	0%
Discharges	29	5	480% 🔺
Service Hours	202	187	8%

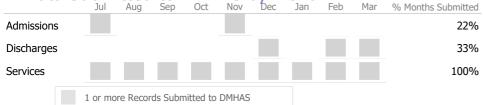
## Recovery

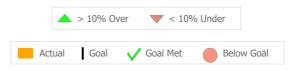
	,							
	National Recovery Measures (NOMS)	Actual % vs Goal %	Actual	Actual %	Goal %	State Avg	Actual vs Goal	
	Stable Living Situation		41	71%	85%	86%	-14%	
	Service Utilization							
		Actual % vs Goal %	Actual	Actual %	Goal %	State Avg	Actual vs Goal	
$\checkmark$	Clients Receiving Services		28	97%	90%	97%	7%	

# Data Submission Quality



## Data Submitted to DMHAS by Month





Liberty Community Services

Mental Health - Case Management - Supportive Housing - Scattered Site

Connecticut Dept of Mental Health and Addiction Services

#### Program Quality Dashboard

Reporting Period: July 2018 - March 2019 (Data as of Jun 25, 2019)

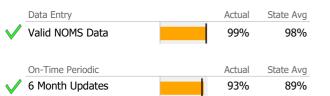
# **Program Activity**

Measure	Actual	1 Yr Ago	Variance %
Unique Clients	18	19	-5%
Admits	1	3	-67% 🔻
Discharges	3	1	200% 🔺
Service Hours	342	395	-13% 🔻

#### Recovery

	National Recovery Measures (NOMS)	Actual % vs Goal %	Actual	Actual %	Goal %	State Avg	Actual vs Goal
$\checkmark$	Stable Living Situation		17	94%	85%	86%	9%
	Service Utilization						
		Actual % vs Goal %	Actual	Actual %	Goal %	State Avg	Actual vs Goal
$\checkmark$	Clients Receiving Services		15	100%	90%	97%	10%

# Data Submission Quality



## Data Submitted to DMHAS by Month



