Kuhn Employment Opportunities Inc.


Meriden, CT

Connecticut Dept of Mental Health and Addiction Services
Provider Quality Dashboard

Reporting Period: July 2018 - March 2019 (Data as of Jun 19, 2019)

Provider Activity

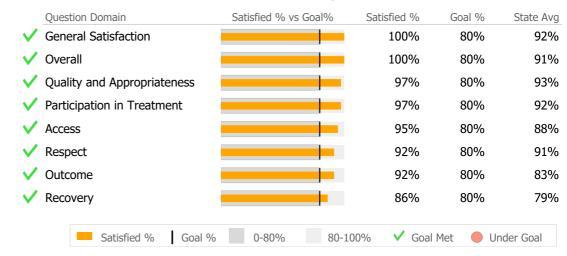




Clients by Level of Care

Program Type	#	%		
Mental Health	1			
	Employment Services		145	100.0%

Consumer Satisfaction Survey (Based on 42 FY18 Surveys)



Client Demographics

Age	#	%	State Avg	Gender	#	%	State Avg
18-25	8	6%	12%	Male	73	51%	60%
26-34	29	20%	24%	Female	71	49%	40%
35-44	25	17%	21%	Transgender			0%
45-54	38	26%	20%				
55-64	37	26%	17%				
65+	8	6%	6%	Race	#	%	State Avg
				White/Caucasian	112	77%	▲ 63%
Ethnicity	#	%	State Avg	Black/African American	22	15%	16%
Non-Hispanic	133	92%	▲ 71%	Other	10	7%	14%
Hisp-Puerto Rican	7	5%	13%	Unknown	1	1%	5%
Hispanic-Other	3	2%	7%	Am. Indian/Native Alaskan			1%
Unknown	2	1%	9%	Asian			1%
•		170		Multiple Races			1%
Hispanic-Cuban			0%	Hawaiian/Other Pacific Islander			0%
Hispanic-Mexican			1%	'			
	Unique C	Clients	State Avg	▲ > 10% Over State Avg	> 10% l	Jnder St	tate Avg

Supported Employment 370270

Kuhn Employment Opportunities Inc.

Mental Health - Employment Services - Employment Services

Connecticut Dept of Mental Health and Addiction Services Program Quality Dashboard

Reporting Period: July 2018 - March 2019 (Data as of Jun 19, 2019)

Program Activity

Measure	Actual	1 Yr Ago	Variance %	
Unique Clients	134	121	11%	•
Admits	47	32	47%	•
Discharges	45	31	45%	•
Service Hours	1,701	1,431	19%	•

Recovery

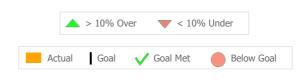
	National Recovery Measures (NOMS)	Actual % vs Goal %	Actual	Actual %	Goal %	State Avg	Actual vs Goal
V	Employed		47	35%	35%	42%	0%
	Service Utilization						
		Actual % vs Goal %	Actual	Actual %	Goal %	State Avg	Actual vs Goal
/	Clients Receiving Services		86	96%	90%	97%	6%

Data Submission Quality

Data Entry	Actual	State Avg
✓ Valid NOMS Data	100%	97%
On-Time Periodic	Actual	State Avg
√ 6 Month Updates	100%	88%

Data Submitted to DMHAS by Month

		Jul	Aug	Sep	Oct	Nov	Dec	Jan	Feb	Mar	% Months Submitted
Admissions											100%
Discharges											78%
Services											100%
	1	or mo	re Recor	ds Subr	nitted to	DMHAS					



^{*} State Avg based on 43 Active Employment Services Programs

Voc Mentor Program 307-272

Kuhn Employment Opportunities Inc.

Mental Health - Employment Services - Employment Services

Connecticut Dept of Mental Health and Addiction Services Program Quality Dashboard

90%

97%

10%

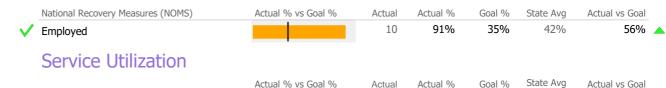
Reporting Period: July 2018 - March 2019 (Data as of Jun 19, 2019)

Program Activity

Measure	Actual	1 Yr Ago	Variance %	
Unique Clients	11	13	-15%	lacktriangle
Admits	-	2	-100%	•
Discharges	1	1	0%	
Service Hours	95	155	-39%	•

Recovery

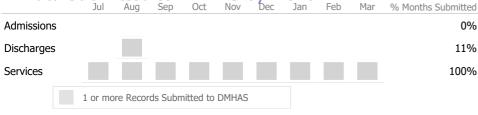
Clients Receiving Services

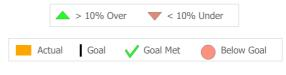


Data Submission Quality

Data Entry	Actual	State Avg
✓ Valid NOMS Data	100%	97%
On-Time Periodic	Actual	State Avg
√ 6 Month Updates	100%	88%

Data Submitted to DMHAS by Month





^{*} State Avg based on 43 Active Employment Services Programs

10

100%