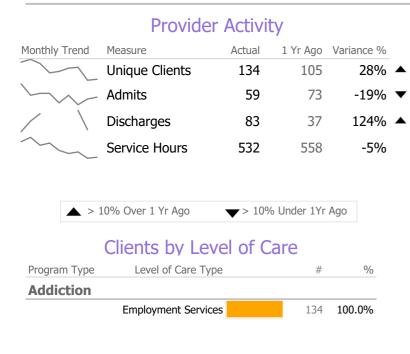
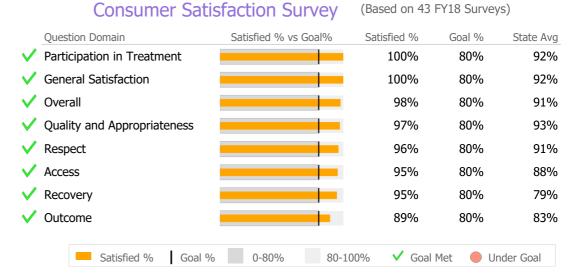
John J. Driscoll United Labor Agency Inc.

Middletown, CT

Connecticut Dept of Mental Health and Addiction Services Provider Quality Dashboard

Reporting Period: July 2018 - March 2019 (Data as of Jun 19, 2019)





Client Demographics

Age	#	%	State Avg	Gender	#	%	State Avg
18-25	4	3%	12%	Male 🗾	89	66%	60%
26-34	25	19%	24%	Female 📒	45	34%	40%
35-44	33	25%	21%	Transgender			0%
45-54	39	29%	20%				
55-64	31	23%	17%				
65+	2	1%	6%	Race	#	%	State Avg
				White/Caucasian	73	54%	63%
Ethnicity	#	%	State Avg	Black/African American 📙	43	32%	▲ 16%
Non-Hispanic	117	87%	▲ 71%	Other 📘	16	12%	14%
Hisp-Puerto Rican	17	13%	13%	Am. Indian/Native Alaskan	1	1%	1%
Hispanic-Cuban			0%	Unknown	1	1%	5%
			1%	Asian			1%
Hispanic-Mexican				Multiple Races			1%
Hispanic-Other			7%	Hawaiian/Other Pacific Islander			0%
Unknown			9%				
	Unique C	lients	State Avg	▲ > 10% Over State Avg	> 10% L	Inder S	tate Avg

Riverview Ctr Voc Reh 863270

John J. Driscoll United Labor Agency Inc. Addiction - Employment Services - Employment Services Connecticut Dept of Mental Health and Addiction Services


Program Quality Dashboard

Reporting Period: July 2018 - March 2019 (Data as of Jun 19, 2019)

Program Activity

Measure	Actual	1 Yr Ago	Variance %	
Unique Clients	134	105	28%	
Admits	59	73	-19%	▼
Discharges	83	37	124%	
Service Hours	532	558	-5%	

Data Submission Quality

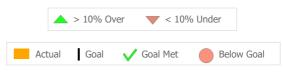


Data Submitted to DMHAS by Month



Recovery

/	Clients Receiving Services		54	100%	90%	80%	10%
		Actual % vs Goal %	Actual	Actual %	Goal %	State Avg	Actual vs Goal
	Service Utilization						
/	Employed		77	56%	35%	29%	21%
	National Recovery Measures (NOMS)	Actual % vs Goal %	Actual	Actual %	Goal %	State Avg	Actual vs Goal



* State Avg based on 11 Active Employment Services Programs