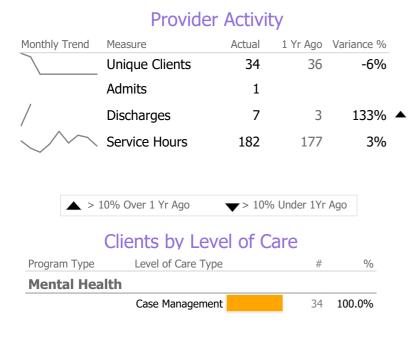
Homes with Hope (formerly Interfaith Housing) Unknown, NA

Connecticut Dept of Mental Health and Addiction Services Provider Quality Dashboard

Reporting Period: July 2018 - March 2019 (Data as of Jun 19, 2019)



Client Demographics

Age		#	%	Sta	ate Avg	Gender	#	%	State Av	/g
18-25				▼	12%	Male 🗾	23	68%	604	%
26-34		2	6%	▼	24%	Female <mark>—</mark>	11	32%	409	%
35-44		2	6%	▼	21%	Transgender			00	%
45-54 📕		9	26%		20%					
55-64 📕		17	50%		17%					
65+		4	12%		6%	Race	#	%	State Av	/g
						White/Caucasian	25	74%	▲ 63°	%
Ethnicity		#	%	Stat	e Avg	Black/African American	5	15%	169	%
Non-Hispanic		30	88%		71%	Unknown	2	6%	59	%
Unknown		2	6%		9%	Multiple Races	1	3%	19	%
Hispanic-Other		1	3%		7%	Other	1	3%	▼ 14 ⁰	%
Hisp-Puerto Rican		1	3%		13%	Am. Indian/Native Alaskan			19	%
		Ť	570			Asian			19	%
Hispanic-Cuban					0%	Hawaiian/Other Pacific Islander			0	%
Hispanic-Mexican					1%					
,										
	l	Jnique C	lients	Sta	ate Avg	▲ > 10% Over State Avg ▼	> 10% L	Inder S	tate Avg	

Survey Data Not Available

Next Step Dev Fair St126550

Homes with Hope (formerly Interfaith Housing) Mental Health - Case Management - Supportive Housing – Development

Recovery

Connecticut Dept of Mental Health and Addiction Services

Program Quality Dashboard

Reporting Period: July 2018 - March 2019 (Data as of Jun 19, 2019)

Program Activity

Measure	Actual	1 Yr Ago	Variance %
Unique Clients	7	7	0%
Admits	-	-	
Discharges	-	-	
Service Hours	42	-	

	National Recovery Measures (NOMS)	Actual % vs Goal %	Actual	Actual %	Goal %	State Avg	Actual vs Goal
	Stable Living Situation		2	29%	85%	92%	-56%
	Service Utilization						
		Actual % vs Goal %	Actual	Actual %	Goal %	State Avg	Actual vs Goal
\checkmark	Clients Receiving Services		7	100%	90%	95%	10%

Data Submission Quality

Data Entry	Actual	State Avg
Valid NOMS Data	80%	99%
On-Time Periodic	Actual	State Avg
6 Month Updates	0%	79%

Data Submitted to DMHAS by Month

		Jul	Aug	Sep	Oct	Nov	Dec	Jan	Feb	Mar	% Months Submitted
Admissions	5										0%
Discharges	5										0%
Services											67%
		1 or mo	re Recor	ds Subm	nitted to	DMHAS					



* State Avg based on 66 Active Supportive Housing – Development Programs

Next Step Dev. Hales Court, Westport

Homes with Hope (formerly Interfaith Housing)

Mental Health - Case Management - Supportive Housing - Development

Connecticut Dept of Mental Health and Addiction Services

Program Quality Dashboard

Reporting Period: July 2018 - March 2019 (Data as of Jun 19, 2019)

Program Activity

Measure	Actual	1 Yr Ago	Variance %
Unique Clients	14	13	8%
Admits	1	-	
Discharges	2	-	
Service Hours	64	-	

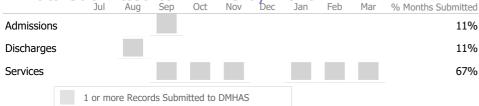
Recovery

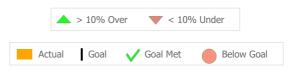
\checkmark	Clients Receiving Services		12	100%	90%	95%	10%	
		Actual % vs Goal %	Actual	Actual %	Goal %	State Avg	Actual vs Goal	
	Service Utilization							
	Stable Living Situation		5	36%	85%	92%	-49% 🔻	
	National Recovery Measures (NOMS)	Actual % vs Goal %	Actual	Actual %	Goal %	State Avg	Actual vs Goal	

Data Submission Quality

Data Entry	Actual	State Avg
Valid NOMS Data	96%	99%
On-Time Periodic	Actual	State Avg
6 Month Updates	0%	79%

Data Submitted to DMHAS by Month





* State Avg based on 66 Active Supportive Housing – Development Programs

Next Steps SupportiveHsg126551

Homes with Hope (formerly Interfaith Housing)

Mental Health - Case Management - Supportive Housing - Development

Connecticut Dept of Mental Health and Addiction Services

Program Quality Dashboard

Reporting Period: July 2018 - March 2019 (Data as of Jun 19, 2019)


Program Activity

Measure	Actual	1 Yr Ago	Variance %
Unique Clients	12	15	-20% 🔻
Admits	-	-	
Discharges	5	3	67% 🔺
Service Hours	73	177	-59% 🔻

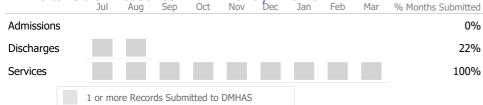
Recovery

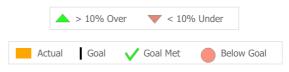
	National Recovery Measures (NOMS)	Actual % vs Goal %	Actual	Actual %	Goal %	State Avg	Actual vs Goal
\checkmark	Stable Living Situation		11	92%	85%	92%	7%
	Service Utilization						
		Actual % vs Goal %	Actual	Actual %	Goal %	State Avg	Actual vs Goal
\checkmark	Clients Receiving Services		7	100%	90%	95%	10%

Data Submission Quality



Data Submitted to DMHAS by Month





* State Avg based on 66 Active Supportive Housing – Development Programs

Permanent Supportive Housing

Homes with Hope (formerly Interfaith Housing) Mental Health - Case Management - Supportive Housing – Scattered Site

Connecticut Dept of Mental Health and Addiction Services Program Quality Dashboard

Reporting Period: July 2018 - March 2019 (Data as of Jun 19, 2019)

Program Activity

Measure	Actual	1 Yr Ago	Variance %
Unique Clients	1	1	0%
Admits	-	-	
Discharges	-	-	
Service Hours	4	-	

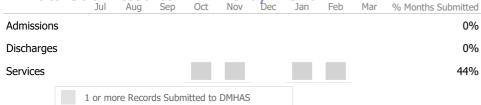
Recovery

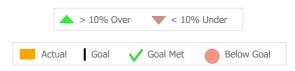
/							
National Recovery Measures (NOMS)	Actual % vs Goal %	Actual	Actual %	Goal %	State Avg	Actual vs Goal	
Stable Living Situation		1	100%	85%	86%	15%	
Service Utilization							
	Actual % vs Goal %	Actual	Actual %	Goal %	State Avg	Actual vs Goal	
Clients Receiving Services		1	100%	90%	97%	10%	
	Stable Living Situation Service Utilization	Stable Living Situation Service Utilization Actual % vs Goal %	Stable Living Situation 1 Service Utilization Actual % vs Goal % Actual	Stable Living Situation 1 100% Service Utilization Actual % vs Goal % Actual %	Stable Living Situation 1 100% 85% Service Utilization Actual % vs Goal % Actual % Goal %	Stable Living Situation 1 100% 85% 86% Service Utilization Actual % vs Goal % Actual % Goal % State Avg	Stable Living Situation 1 100% 85% 86% 15% 4 Service Utilization Actual % vs Goal % Actual % Goal % State Avg Actual vs Goal %

Data Submission Quality

Data Entry	Actua	al State Avg
Valid NOMS Data	100%	6 98%
On-Time Periodic	Actua	al State Avg
6 Month Updates	0%	% 89%

Data Submitted to DMHAS by Month





* State Avg based on 96 Active Supportive Housing – Scattered Site Programs