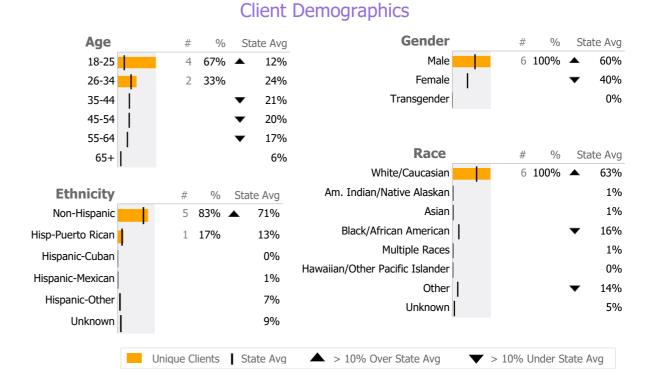
FOCUS Center for Autism Inc

Unknown, NA

Connecticut Dept of Mental Health and Addiction Services
Provider Quality Dashboard

Reporting Period: July 2018 - March 2019 (Data as of Jun 19, 2019)

Provider Activity Monthly Trend 1 Yr Ago Variance % Measure Actual **Unique Clients** 6 6 0% Admits Discharges Service Hours **Bed Days** 0% 1,644 1,644 ▲ > 10% Over 1 Yr Ago > 10% Under 1Yr Ago Clients by Level of Care Program Type Level of Care Type % **Mental Health** 6 **Residential Services** 100.0%



Survey Data Not Available

YAS Group Residence 712241

FOCUS Center for Autism Inc

Mental Health - Residential Services - Supervised Apartments

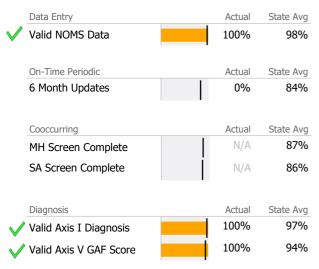
Connecticut Dept of Mental Health and Addiction Services Program Quality Dashboard

Reporting Period: July 2018 - March 2019 (Data as of Jun 19, 2019)

Program Activity

Measure	Actual	1 Yr Ago	Variance %	
Unique Clients	6	6	0%	
Admits	-	-		
Discharges	-	-		
Bed Days	1,644	1,644	0%	

Data Submission Quality



Discharge Outcomes

		Actual % vs Goal %	Actual	Actual %	Goal %	State Avg	Actual vs Goal
	Treatment Completed Successfully		N/A	N/A	60%	68%	N/A
		Actual % vs Goal %	Actual	Actual %	Goal %	State Avg	Actual vs Goal
	Follow-up within 30 Days of Discharge		N/A	N/A	90%	65%	N/A
	Recovery						
	National Recovery Measures (NOMS)	Actual % vs Goal %	Actual	Actual %	Goal %	State Avg	Actual vs Goal
V	Social Support		5	83%	60%	82%	23%
V	Stable Living Situation		6	100%	95%	96%	5%
	Employed		1	17%	25%	13%	-8%
	Improved/Maintained Axis V GAF Score		4	67%	95%	65%	-28%
	Bed Utilization						
	12 Months Trend	Beds Avg LOS	Turnover	Actual %	Goal %	State Avg	Actual vs Goal
/	Avg Utilization Rate	6 1,806 days	0.3	100%	90%	94%	10%
	< 90% 90-110%	>110%					

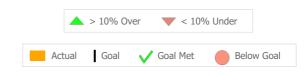
Data Submitted to DMHAS by Month

Admissions

Discharges

Oct Nov Dec Jan Feb Mar % Months Submitted

0%



^{*} State Avg based on 79 Active Supervised Apartments Programs