Family Centered Services of CT (CCCC)

New Haven, CT

Connecticut Dept of Mental Health and Addiction Services Provider Quality Dashboard

Reporting Period: July 2018 - March 2019 (Data as of Jun 19, 2019)

Provider Activity





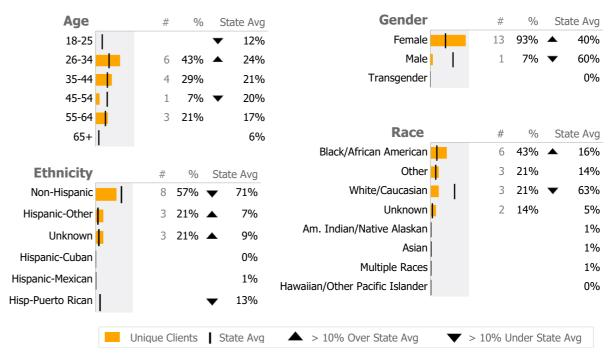
Clients by Level of Care

Program Type	Level of Care Type	#	%
Mental Health			
	Case Management	14	100.0%

Consumer Satisfaction Survey (Based on 10 FY18 Surveys)



Client Demographics



Dwight St. Parent Supp 914-291

Family Centered Services of CT (CCCC)

Mental Health - Case Management - Standard Case Management

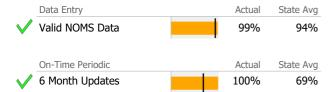
Connecticut Dept of Mental Health and Addiction Services Program Quality Dashboard

Reporting Period: July 2018 - March 2019 (Data as of Jun 19, 2019)

Program Activity

Measure	Actual	1 Yr Ago	Variance %	
Unique Clients	14	17	-18%	lacktriangle
Admits	6	4	50%	•
Discharges	2	8	-75%	•
Service Hours	370	512	-28%	•

Data Submission Quality

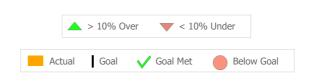


Discharge Outcomes



Data Submitted to DMHAS by Month





^{*} State Avg based on 25 Active Standard Case Management Programs