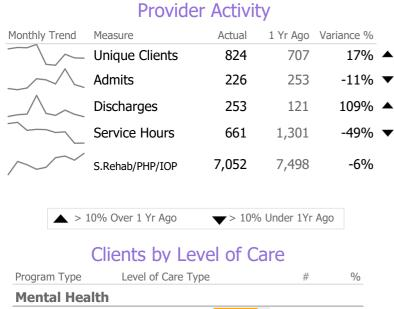
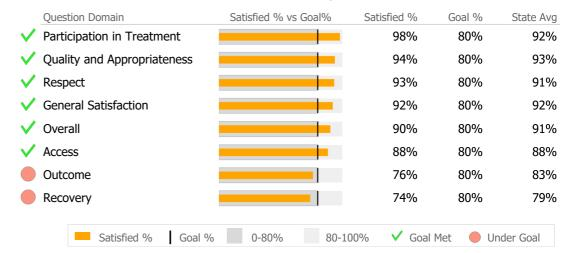
Reporting Period: July 2018 - March 2019 (Data as of Jun 19, 2019)





Consumer Satisfaction Survey (Based on 51 FY18 Surveys)



Client Demographics

Age	#	%	State Avg	Gender	#	%	State Avg
18-25	41	5%	12%	Male	500	61%	60%
26-34	114	14%	24%	Female	321	39%	40%
35-44	117	14%	21%	Transgender			0%
45-54	204	25%	20%				
55-64	216	27%	17%				
65+	118	15%	6%	Race	#	%	State Avg
				White/Caucasian 📒 📔	319	39%	▼ 63%
Ethnicity	#	%	State Avg	Black/African American 📙	303	37%	▲ 16%
Non-Hispanic	542	66%	71%	Other 📘	123	15%	14%
Hispanic-Other	108	13%	7%	Unknown	59	7%	5%
Hisp-Puerto Rican	97	12%	13%	Multiple Races	10	1%	1%
Unknown	52	6%	9%	Am. Indian/Native Alaskan	7	1%	1%
				Hawaiian/Other Pacific Islander	2	0%	0%
Hispanic-Mexican	17	2%	1%	Asian	1	0%	1%
Hispanic-Cuban	8	1%	0%				
	Jnique C	lients	State Avg	▲ > 10% Over State Avg	> 10% L	Inder St	ate Avg

Reporting Period: July 2018 - March 2019 (Data as of Jun 19, 2019)

Program Activity

Measure	Actual	1 Yr Ago	Variance %	
Unique Clients	46	88	-48% 🔻	
Admits	25	61	-59% 🔻	
Discharges	37	63	-41% 🔻	
Service Hours	300	889	-66% 🔻	

Data Submission Quality

Data Entry	Actua	State Avg
Valid NOMS Data	100%	92%
Valid TEDS Data	100%	88%
On-Time Periodic	Actua	State Avg
V 6 Month Updates	56%	25%
Cooccurring	Actua	l State Avg
V MH Screen Complete	100%	95%
V SA Screen Complete	100%	99%
Diagnosis	Actua	State Avg
Valid Axis I Diagnosis	100%	99%

Discharge Outcomes

		Actual % vs Goal %	Actual	Actual %	Goal %	State Avg	Actual vs Goal	
\checkmark	Treatment Completed Successfully		20	54%	50%	54%	4%	
	Recovery							
	National Recovery Measures (NOMS)	Actual % vs Goal %	Actual	Actual %	Goal %	State Avg	Actual vs Goal	
\checkmark	Abstinence/Reduced Drug Use		39	75%	55%	51%	20%	
\checkmark	Not Arrested		50	96%	75%	83%	21%	
	Stable Living Situation		49	94%	95%	81%	-1%	
	Employed		15	29%	50%	41%	-21%	
	Improved/Maintained Axis V GAF Score	I	23	50%	75%	57%	-25%	
	Self Help	— [``	15	29%	60%	31%	-31%	-
	Service Utilization							
		Actual % vs Goal %	Actual	Actual %	Goal %	State Avg	Actual vs Goal	
\checkmark	Clients Receiving Services		15	100%	90%	60%	10%	
	Service Engagement							
	Outpatient	Actual % vs Goal %	Actual	Actual %	Goal %	State Avg	Actual vs Goal	
\checkmark	2 or more Services within 30 days		21	91%	75%	65%	16%	

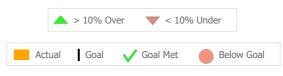
Data Submitted to DMHAS by Month

Valid Axis V GAF Score



100%

97%



* State Avg based on 113 Active Standard Outpatient Programs

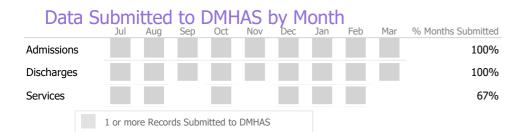
Mental Health - Case Management - Outreach & Engagement

Program Activity

Measure	Actual	1 Yr Ago	Variance %
Unique Clients	48	30	60% 🔺
Admits	37	16	131% 🔺
Discharges	32	23	39% 🔺
Service Hours	175	186	-6%

Service Engagement





	> 10% 0	ver v < 10 ⁰	% Under	
Actual	Goal	V Goal Met	Below G	ioal

* State Avg based on 42 Active Outreach & Engagement Programs

Next Step Supportive Hsg105551

Family and Childrens Agency Inc Mental Health - Case Management - Supportive Housing – Scattered Site Connecticut Dept of Mental Health and Addiction Services

Program Quality Dashboard Reporting Period: July 2018 - March 2019 (Data as of Jun 19, 2019)

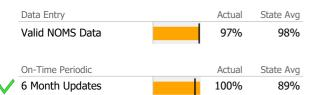
Program Activity

Measure	Actual	1 Yr Ago	Variance %	
Unique Clients	11	14	-21% 🔻	
Admits	2	5	-60% 🔻	
Discharges	2	5	-60% 🔻	
Service Hours	87	111	-21% 🔻	

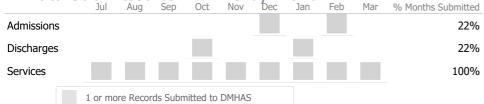
Recovery

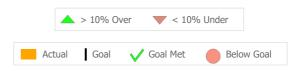
	/						
	National Recovery Measures (NOMS)	Actual % vs Goal %	Actual	Actual %	Goal %	State Avg	Actual vs Goal
	Stable Living Situation		9	82%	85%	86%	-3%
	Service Utilization						
		Actual % vs Goal %	Actual	Actual %	Goal %	State Avg	Actual vs Goal
\checkmark	Clients Receiving Services		9	100%	90%	97%	10%

Data Submission Quality



Data Submitted to DMHAS by Month





* State Avg based on 96 Active Supportive Housing – Scattered Site Programs

Addiction - IOP - Standard IOP

Connecticut Dept of Mental Health and Addiction Services Program Quality Dashboard

Reporting Period: July 2018 - March 2019 (Data as of Jun 19, 2019)

Program Activity

Measure	Actual	1 Yr Ago	Variance %	
Unique Clients	0	26	▼	
Admits	-	15	-100% 🔻	
Discharges	-	28	-100% 🔻	
Service Hours	-	94	-100% 🔻	

Data Submission Quality

Data Entry	Actual	State Avg
Valid NOMS Data	N/A	95%
Valid TEDS Data	N/A	97%
On-Time Periodic	Actual	State Avg
6 Month Updates	N/A	0%
Cooccurring	Actual	State Avg
MH Screen Complete	N/A	91%
SA Screen Complete	N/A	91%

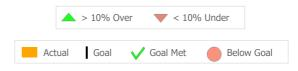
Discharge Outcomes

	Actual % vs Goal %	Actual	Actual %	Goal %	State Avg	Actual vs Goal
Treatment Completed Successfully		N/A	N/A	50%	66%	N/A
	Actual % vs Goal %	Actual	Actual %	Goal %	State Avg	Actual vs Goal
Follow-up within 30 Days of Discharge		N/A	N/A	90%	62%	N/A
Recovery						
National Recovery Measures (NOMS)	Actual % vs Goal %	Actual	Actual %	Goal %	State Avg	Actual vs Goal
Abstinence/Reduced Drug Use		N/A	N/A	55%	64%	-55%
Employed	Ĺ	N/A	N/A	50%	28%	-50%
Improved/Maintained Axis V GAF Score		N/A	N/A	75%	59%	-75%
Not Arrested	İ	N/A	N/A	75%	77%	-75%
Self Help		N/A	N/A	60%	42%	-60%
Stable Living Situation	· 1	N/A	N/A	95%	87%	-95%
Service Utilization						
	Actual % vs Goal %	Actual	Actual %	Goal %	State Avg	Actual vs Goal
Clients Receiving Services		N/A	N/A	90%	63%	N/A

Data Submitted to DMHAS by Month

	Jul	Aug	Sep	Oct	Nov	Dec	Jan	Feb	Mar	% Months Submitted
Admissions										0%
Discharges										0%

1 or more Records Submitted to DMHAS



* State Avg based on 48 Active Standard IOP Programs

Program Activity

Measure	Actual	1 Yr Ago	Variance %	
Unique Clients	107	14	664%	
Admits	86	14	514%	
Discharges	86	-		
Service Hours	99	21		

Service Engagement





	> 10% 0	ver v < 100	% Under	
Actual	Goal	V Goal Met	Below	Goal

* State Avg based on 42 Active Outreach & Engagement Programs

Connecticut Dept of Mental Health and Addiction Services Program Quality Dashboard

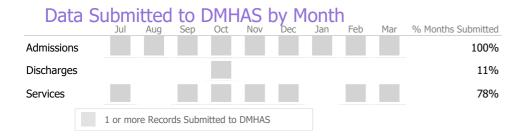
Reporting Period: July 2018 - March 2019 (Data as of Jun 19, 2019)

Program Activity

Measure	Actual	1 Yr Ago	Variance %
Unique Clients	644	581	11% 🔺
Admits	76	142	-46% 🔻
Discharges	96	2	4700% 🔺
Service Hours	-		-100% 🔻
Social Rehab/PHP/IOP Days	7,052	7,198	-2%

Service Utilization







* State Avg based on 33 Active Social Rehabilitation Programs