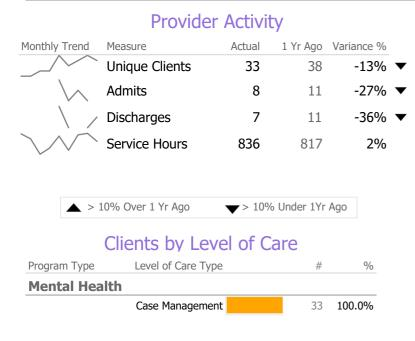
### **Community Health Center Inc.**

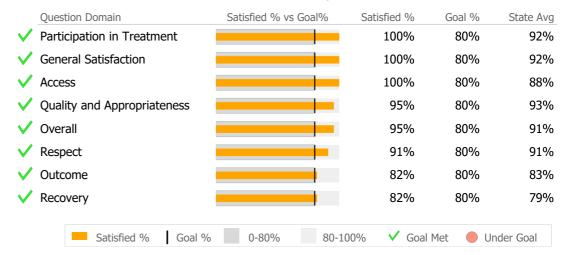
Middletown, CT

Connecticut Dept of Mental Health and Addiction Services Provider Quality Dashboard

Reporting Period: July 2018 - March 2019 (Data as of Jun 19, 2019)



### Consumer Satisfaction Survey (Based on 22 FY18 Surveys)



### **Client Demographics**

Age 18-25 26-34 35-44 45-54 55-64 65+

Ethnicity Non-Hispanic Hispanic-Other Unknown Hispanic-Cuban Hispanic-Mexican Hisp-Puerto Rican

	#	%	State Avg	Gender		#	%	Sta	ate Avg
	1	3%	12%	Female		19	58%		40%
İ.	5	15%	24%	Male		14	42%	▼	60%
Í	3	9%	<b>▼</b> 21%	Transgender					0%
1	7	21%	20%						
	13	39%	<b>▲</b> 17%						
	4	12%	6%	Race		#	%	Sta	ate Avg
				White/Caucasian		28	85%		63%
	#	%	State Avg	Black/African American		4	12%		16%
	29	88%	▲ 71%	Other		1	3%	▼	14%
ı .	2	6%	7%	Am. Indian/Native Alaskan					1%
1	2	6%	9%	Asian					1%
			0%	Multiple Races					1%
				Hawaiian/Other Pacific Islander					0%
			1%	Unknown	ĺ				5%
			▼ 13%		I				
Unique Clients   State Avg $\blacktriangle$ > 10% Over State Avg $\checkmark$ > 10% Under State Avg									

#### Case Management 302294

Community Health Center Inc. Mental Health - Case Management - Outreach & Engagement

## **Program Activity**

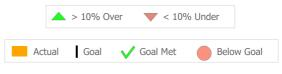
Measure	Actual	1 Yr Ago	Variance %
Unique Clients	33	38	-13% 🔻
Admits	8	11	-27% 🔻
Discharges	7	11	-36% 🔻
Service Hours	836	817	2%

# Service Engagement



## Data Submitted to DMHAS by Month





\* State Avg based on 42 Active Outreach & Engagement Programs