Connecticut Dept of Mental Health and Addiction Services Provider Quality Dashboard

Reporting Period: July 2018 - March 2019 (Data as of Jun 19, 2019)

Provider Activity



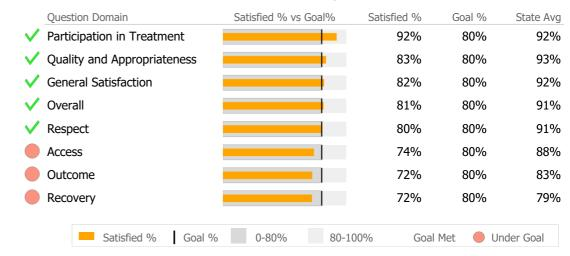


Clients by Level of Care

evel of Care Type	#	%
Community-based	839	55.4%
Case Management	424	28.0%
Outpatient	227	15.0%
Case Management	24	1.6%
	Case Management Outpatient	Community-based 839 Case Management 424 Outpatient 227

Consumer Satisfaction Survey (Based of

(Based on 140 FY18 Surveys)



Client Demographics

Age	#	%	State Avg	Gender	#	%	State Avg
18-25	276	19%	12%	Male	918	63%	60%
26-34	407	28%	24%	Female	546	37%	40%
35-44	327	22%	21%	Transgender			0%
45-54	247	17%	20%				
55-64	160	11%	17%				
65+	47	3%	6%	Race	#	%	State Avg
				Other 	528	36%	1 4%
Ethnicity	#	%	State Avg	Black/African American 📙	417	28%	▲ 16%
Non-Hispanic	539	37%	▼ 71%	White/Caucasian	413	28%	▼ 63%
Hisp-Puerto Rican	515	35%	13 %	Unknown	87	6%	5%
Hispanic-Other	253	17%	7%	Asian	17	1%	1%
Unknown	109	7%	9%	Am. Indian/Native Alaskan	1	0%	1%
•				Hawaiian/Other Pacific Islander	1	0%	0%
Hispanic-Mexican	40	3%	1%	Multiple Races			1%
Hispanic-Cuban	8	1%	0%	•			
	Unique C	lients	State Avg	▲ > 10% Over State Avg	▼ > 10% U	Jnder S	tate Avg

Cathedral Green Next Steps Supportive Hsg 551

Catholic Charities - Inst for the Hispanic Family

Mental Health - Case Management - Supportive Housing - Development

Connecticut Dept of Mental Health and Addiction Services Program Quality Dashboard

State Avg

95%

Actual vs Goal

10%

Goal %

90%

Reporting Period: July 2018 - March 2019 (Data as of Jun 19, 2019)

Actual %

100%

Program Activity

Measure	Actual	1 Yr Ago	Variance %
Unique Clients	14	14	0%
Admits	-	-	
Discharges	-	-	
Service Hours	154	180	-14% 🔻

Recovery

Clients Receiving Services

	National Recovery Measures (NOMS)	Actual % vs Goal %	Actual	Actual %	Goal %	State Avg	Actual vs Goal	
/	Stable Living Situation		14	100%	85%	92%	15%	_
	Service Utilization							

Actual

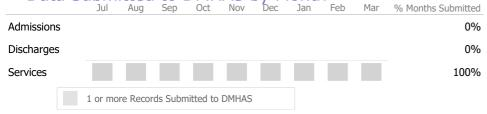
14

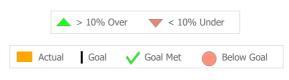
Actual % vs Goal %

Data Submission Quality

Data Entry	Actual	State Avg
✓ Valid NOMS Data	100%	99%
On-Time Periodic	Actual	State Avg
6 Month Updates	21%	79%

Data Submitted to DMHAS by Month





^{*} State Avg based on 66 Active Supportive Housing – Development Programs

Hispanic Alcohol Program 630200

Catholic Charities - Inst for the Hispanic Family Addiction - Outpatient - Standard Outpatient

Connecticut Dept of Mental Health and Addiction Services Program Quality Dashboard

Reporting Period: July 2018 - March 2019 (Data as of Jun 19, 2019)

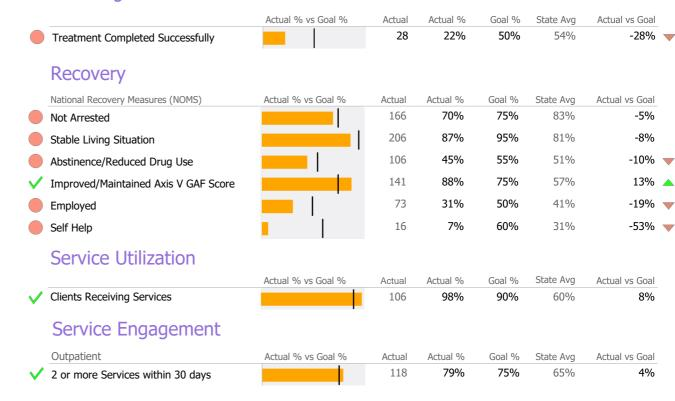
Program Activity

Measure	Actual	1 Yr Ago	Variance %	
Unique Clients	227	304	-25%	•
Admits	153	180	-15%	•
Discharges	129	228	-43%	•
Service Hours	1,267	2,043	-38%	•

Data Submission Quality

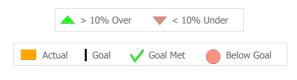
Data Entry	Actual	State Avg
Valid NOMS Data	88%	92%
✓ Valid TEDS Data	89%	88%
On-Time Periodic	Actual	State Avg
√ 6 Month Updates	97%	25%
	•	
Cooccurring	Actual	State Avg
✓ MH Screen Complete	97%	95%
SA Screen Complete	97%	99%
Diagnosis	Actual	State Avg
✓ Valid Axis I Diagnosis	100%	99%
✓ Valid Axis V GAF Score	98%	97%

Discharge Outcomes



Data Submitted to DMHAS by Month

	Jul	Aug	Sep	Oct	Nov	Dec	Jan	Feb	Mar	% Months Submitted
Admissions										100%
Discharges										100%
Services										100%
	1 or mo	re Recoi	rds Subn	nitted to	DMHAS					



^{*} State Avg based on 113 Active Standard Outpatient Programs

Latino Outreach Hartford 630296

Catholic Charities - Inst for the Hispanic Family

Addiction - Case Management - Outreach & Engagement

Connecticut Dept of Mental Health and Addiction Services Program Quality Dashboard

Reporting Period: July 2018 - March 2019 (Data as of Jun 19, 2019)

Program Activity

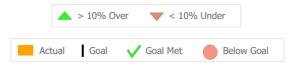
Measure	Actual	1 Yr Ago	Variance %	
Unique Clients	424	247	72%	•
Admits	234	191	23%	•
Discharges	170	75	127%	•
Service Hours	814	381	114%	•

Service Engagement



Data Submitted to DMHAS by Month

	Jui	Aug	Sep	OCL	IVOV	Dec	Jan	гер	Mai	% Months Submitted
Admissions										100%
Discharges										100%
Services										100%
	1 or mo	ore Reco	rds Subm	itted to	DMHAS					



^{*} State Avg based on 12 Active Outreach & Engagement Programs

PTIP Hartford 630705

Catholic Charities - Inst for the Hispanic Family
Forensic SA - Forensics Community-based - Pre-trial Intervention Programs

Connecticut Dept of Mental Health and Addiction Services Program Quality Dashboard

Reporting Period: July 2018 - March 2019 (Data as of Jun 19, 2019)

Program Activity

Measure	Actual	1 Yr Ago	Variance %	
Unique Clients	839	886	-5%	
Admits	494	514	-4%	
Discharges	590	471	25% 🔺	•

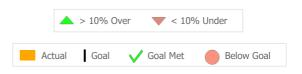
Data Submitted to DMHAS by Month

Jul Aug Sep Oct Nov Dec Jan Feb Mar % Months Submitted

Admissions 100%

Discharges 100%





^{*} State Avg based on 15 Active Pre-trial Intervention Programs Programs

St. Francis Xavier

Catholic Charities - Inst for the Hispanic Family

Mental Health - Case Management - Supportive Housing - Development

Connecticut Dept of Mental Health and Addiction Services Program Quality Dashboard

90%

95%

10%

Reporting Period: July 2018 - March 2019 (Data as of Jun 19, 2019)

Program Activity

Measure	Actual	1 Yr Ago	Variance %
Unique Clients	10	10	0%
Admits	1	-	
Discharges	-	-	
Service Hours	147	200	-26% 🔻

Recovery

Clients Receiving Services

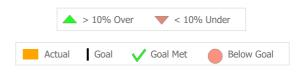


Data Submission Quality

Data Entry	Actual	State Avg
✓ Valid NOMS Data	100%	99%
On-Time Periodic	Actual	State Avg
6 Month Updates	0%	79%

Data Submitted to DMHAS by Month





^{*} State Avg based on 66 Active Supportive Housing – Development Programs

10

100%