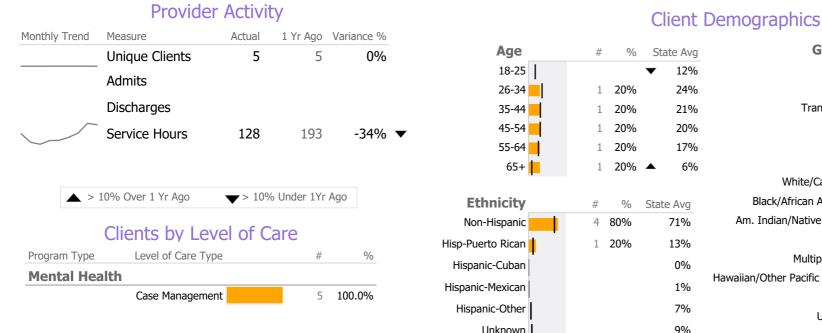
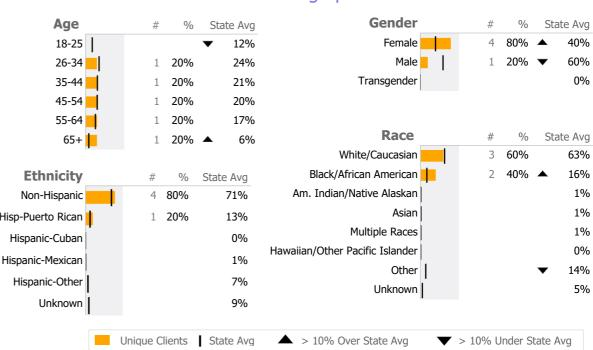
#### Beth El Center Inc.

Milford, CT

Connecticut Dept of Mental Health and Addiction Services Provider Quality Dashboard

Reporting Period: July 2018 - March 2019 (Data as of Jun 19, 2019)





Survey Data Not Available

#### **Next Steps Supportive Housing - Pilots**

Beth El Center Inc.

Mental Health - Case Management - Supportive Housing - Development

Connecticut Dept of Mental Health and Addiction Services Program Quality Dashboard

Goal %

90%

State Avg

95%

Actual vs Goal

10%

Reporting Period: July 2018 - March 2019 (Data as of Jun 19, 2019)

Actual %

100%

Actual

5

# **Program Activity**

Measure	Actual	1 Yr Ago	Variance %
Unique Clients	5	5	0%
Admits	-	-	
Discharges	-	-	
Service Hours	128	193	-34% <b>▼</b>

## Recovery

Clients Receiving Services

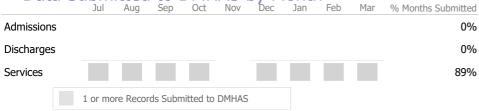
	National Recovery Measures (NOMS)	Actual % vs Goal %	Actual	Actual %	Goal %	State Avg	Actual vs Goal	
<b>/</b>	Stable Living Situation		5	100%	85%	92%	15%	_
	Service Utilization							

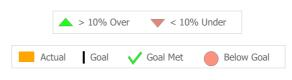
Actual % vs Goal %

#### **Data Submission Quality**

Data Entry	Actual	State Avg
✓ Valid NOMS Data	100%	99%
On-Time Periodic	Actual	State Avg
√ 6 Month Updates	100%	79%

## Data Submitted to DMHAS by Month





<sup>\*</sup> State Avg based on 66 Active Supportive Housing – Development Programs