Supportive Environmental Living Facility Inc-SELF

Waterbury, CT

Connecticut Dept of Mental Health and Addiction Services Provider Quality Dashboard

Reporting Period: July 2018 - December 2018 (Data as of Mar 19, 2019)

Provider Activity





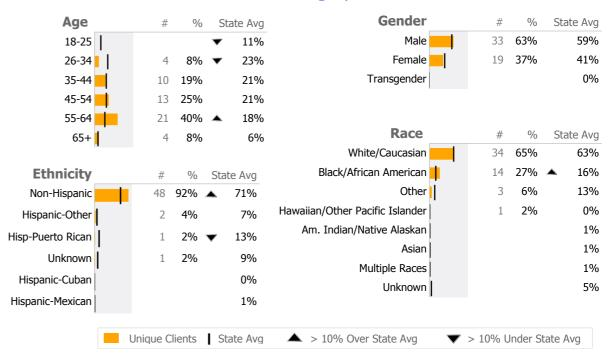
Clients by Level of Care

Program Type	Level of Care Type	#	%	
Mental Health				
	Residential Services		52	100.0%

Consumer Satisfaction Survey (Based on 48 FY18 Surveys)



Client Demographics



19 Fourth St.ResSup 518-260

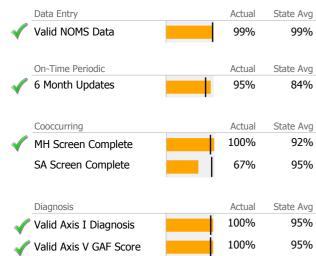
Supportive Environmental Living Facility Inc-SELF Mental Health - Residential Services - Residential Support Connecticut Dept of Mental Health and Addiction Services Program Quality Dashboard

Reporting Period: July 2018 - December 2018 (Data as of Mar 19, 2019)

Program Activity

Measure	Actual	1 Yr Ago	Variance %	
Unique Clients	26	26	0%	
Admits	3	3	0%	
Discharges	4	5	-20%	•
Service Hours	715	680	5%	

Data Submission Quality



Data Submitted to DMHAS by Month

Data	Ju							
		Jul	Aug	Sep	Oct	Nov	Dec	% Months Submitted
Admissions								50%
Discharges								67%
Services								100%
	1	or mo	ore Record	ls Sub	mitted to	DMHA:	S	

Discharge Outcomes

		Actual % vs Goal %	Actual	Actual %	Goal %	State Avg	Actual vs Goal	
√	Treatment Completed Successfully		2	50%	50%	71%	0%	
	Recovery							
	National Recovery Measures (NOMS)	Actual % vs Goal %	Actual	Actual %	Goal %	State Avg	Actual vs Goal	
1	Social Support		23	88%	60%	82%	28%	_
1	Stable Living Situation		25	96%	85%	95%	11%	_
	Improved/Maintained Axis V GAF Score		21	88%	95%	65%	-7%	
	Employed		1	4%	25%	13%	-21%	V
	Service Utilization							
		Actual % vs Goal %	Actual	Actual %	Goal %	State Avg	Actual vs Goal	
\checkmark	Clients Receiving Services		22	100%	90%	98%	10%	



^{*} State Avg based on 39 Active Residential Support Programs

19 Fourth St.SupRes 518-251

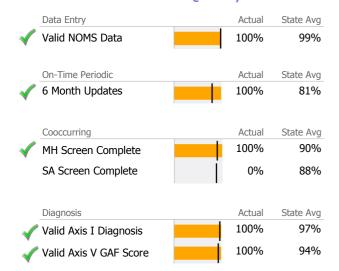
Supportive Environmental Living Facility Inc-SELF Mental Health - Residential Services - Supervised Apartments Connecticut Dept of Mental Health and Addiction Services Program Quality Dashboard

Reporting Period: July 2018 - December 2018 (Data as of Mar 19, 2019)

Program Activity

Measure	Actual	1 Yr Ago	Variance %
Unique Clients	14	14	0%
Admits	1	2	-50% ▼
Discharges	3	2	50% 🔺
Bed Days	2,120	2,333	-9%

Data Submission Quality

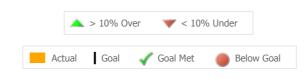


Data Submitted to DMHAS by Month

Dala	Subii	IILLEU	ιO	חויום	IAS	Dy I	IOHUH
	Jul	Aug	Sep	Oct	Nov	Dec	% Months Submitted
Admissions							17%
Discharges							50%
	1 or mo	ore Record	ls Sub	mitted to	DMHA	S	

Discharge Outcomes





^{*} State Avg based on 62 Active Supervised Apartments Programs

47 PierpontStGeriSupRes518-252

Supportive Environmental Living Facility Inc-SELF

Mental Health - Pesidential Services - Supervised Ana

Mental Health - Residential Services - Supervised Apartments

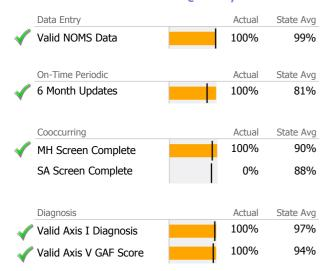
Connecticut Dept of Mental Health and Addiction Services Program Quality Dashboard

Reporting Period: July 2018 - December 2018 (Data as of Mar 19, 2019)

Program Activity

Measure	Actual	1 Yr Ago	Variance %
Unique Clients	13	12	8%
Admits	2	-	
Discharges	1	-	
Bed Days	2,173	2,208	-2%

Data Submission Quality



Discharge Outcomes









^{*} State Avg based on 62 Active Supervised Apartments Programs