Reporting Period: July 2018 - December 2018 (Data as of Mar 19, 2019)

# **Provider Activity**





## Clients by Level of Care

Program Type	Level of Care Type	#	%
<b>Mental Health</b>			
	Other	111	47.2%
	Housing Services	74	31.5%
	Case Management	30	12.8%
	Residential Services	20	8.5%

### Consumer Satisfaction Survey (Based on 26 FY18 Surveys)



### Client Demographics

Age	#	%	State Ave	Gender		#	%	State Avg
18-25	99	43%	<b>11%</b>	Male Male		124	54%	59%
26-34	26	11%	<b>▼</b> 23%	Female F		107	46%	41%
35-44	27	12%	21%	Transgender				0%
45-54	32	14%	21%					
55-64	36	16%	18%	1				
65+	12	5%	6%	Race		#	%	State Avg
				Black/African American 📙		111	48%	<b>1</b> 6%
<b>Ethnicity</b>	#	%	State Avg	White/Caucasian		67	29%	<b>▼</b> 63%
Non-Hispanic	157	68%	71%	Other		44	19%	13%
Hisp-Puerto Rican	58	25%	<b>13%</b>	Unknown		6	3%	5%
Hispanic-Other	10	4%	7%	Am. Indian/Native Alaskan		2	1%	1%
Unknown	7	3%	9%	Asian		2	1%	1%
· ·	/	3 70		Multiple Races				1%
Hispanic-Cuban			0%	Hawaiian/Other Pacific Islander				0%
Hispanic-Mexican			1%					
	Unique C	lients	State Avg	▲ > 10% Over State Avg	<b>*</b> >	10% U	nder St	cate Avg

#### **Housing Coordination 616266**

My Sisters' Place

Mental Health - Housing Services - Housing Coordination

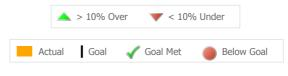
Connecticut Dept of Mental Health and Addiction Services Program Quality Dashboard

Reporting Period: July 2018 - December 2018 (Data as of Mar 19, 2019)

# **Program Activity**

Measure	Actual	1 Yr Ago	Variance %
Unique Clients	74	74	0%
Admits	-	-	
Discharges	-	-	

Data Submitted to DMHAS by Month
Jul Aug Sep Oct Nov Dec % Months Submitted 0% Admissions Discharges 0% 1 or more Records Submitted to DMHAS



<sup>\*</sup> State Avg based on 6 Active Housing Coordination Programs

#### **Mary Seymour Place 616290**

My Sisters' Place

Mental Health - Case Management - Supportive Housing - Development

Connecticut Dept of Mental Health and Addiction Services Program Quality Dashboard

Reporting Period: July 2018 - December 2018 (Data as of Mar 19, 2019)

# **Program Activity**

Measure	Actual	1 Yr Ago	Variance %	
Unique Clients	16	17	-6%	
Admits	-	1	-100%	•
Discharges	1	1	0%	
Service Hours	907	592	53%	•

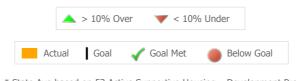
## Recovery

<b>√</b>	Clients Receiving Services		15	100%	90%	96%	10%	
		Actual % vs Goal %	Actual	Actual %	Goal %	State Avg	Actual vs Goal	
	Service Utilization							
4	Stable Living Situation		16	100%	85%	93%	15%	_
	National Recovery Measures (NOMS)	Actual % vs Goal %	Actual	Actual %	Goal %	State Avg	Actual vs Goal	

## **Data Submission Quality**

Data Entry	Actual	State Avg
Valid NOMS Data	99%	99%
On-Time Periodic	Actual	State Avg
6 Month Updates	100%	85%

Data	Jul	Aug	Sep	Oct	Nov	Dec	% Months Submitted
Admissions							0%
Discharges							17%
Services							100%
	1 or mo	re Record	ds Subn	nitted to	DMHAS		



<sup>\*</sup> State Avg based on 52 Active Supportive Housing – Development Programs

#### **Residential Support 616260**

My Sisters' Place

Mental Health - Residential Services - Residential Support

# Connecticut Dept of Mental Health and Addiction Services Program Quality Dashboard

Reporting Period: July 2018 - December 2018 (Data as of Mar 19, 2019)

# **Program Activity**

Measure	Actual	1 Yr Ago	Variance %	
Unique Clients	20	19	5%	
Admits	3	4	-25%	•
Discharges	3	3	0%	
Service Hours	1,062	764	39%	•

# **Data Submission Quality**

Data Entry	Ac	tual	State Avg
Valid NOMS Data	9	7%	99%
On-Time Periodic	Ac	tual	State Avg
6 Month Updates	10	0%	84%
Caracina	٨	-t 1	Chaha Assa
Cooccurring	AC	tual	State Avg
MH Screen Complete	3	3%	92%
SA Screen Complete		0%	95%
Diagnosis	Ac	tual	State Avg
✓ Valid Axis I Diagnosis	10	0%	95%
√ Valid Axis V GAF Score	10	0%	95%

### Data Submitted to DMHAS by Month

	Ju	Jul	Aug	Sep		Oct	Nov		Dec	% Months Submitted
Admissions										50%
Discharges										17%
Services										100%
	1	or mo	ore Record	ls Sub	mit	ted to	o DMHA	S		

## Discharge Outcomes





<sup>\*</sup> State Avg based on 39 Active Residential Support Programs

### **Shelter Project Outreach616294**

My Sisters' Place

Mental Health - Case Management - Outreach & Engagement

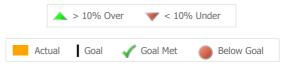
Connecticut Dept of Mental Health and Addiction Services
Program Quality Dashboard

Reporting Period: July 2018 - December 2018 (Data as of Mar 19, 2019)

# **Program Activity**

Measure	Actual	1 Yr Ago	Variance %	
Unique Clients	0	1		•
Admits	-	-		
Discharges	-	1	-100%	•
Service Hours	-	_		

	Jul	Aug	Sep	Oct		Dec	% Months Submitted
Admissions							0%
Discharges							0%
	1 or mo	re Pecor	de Suhn	nitted to	DMHAS		



<sup>\*</sup> State Avg based on 39 Active Outreach & Engagement Programs

#### **Sue Ann Shay Place**

My Sisters' Place

Mental Health - Case Management - Supportive Housing - Development

Connecticut Dept of Mental Health and Addiction Services Program Quality Dashboard

Reporting Period: July 2018 - December 2018 (Data as of Mar 19, 2019)

# **Program Activity**

Measure	Actual	1 Yr Ago	Variance %	
Unique Clients	14	11	27%	•
Admits	2	1	100%	•
Discharges	-	2	-100%	•
Service Hours	274	214	28%	•

## Recovery

	National Recovery Measures (NOMS)	Actual % vs Goal %	Actual	Actual %	Goal %	State Avg	Actual vs Goal
$\checkmark$	Stable Living Situation		13	93%	85%	93%	8%
	Service Utilization						
		Actual % vs Goal %	Actual	Actual %	Goal %	State Avg	Actual vs Goal
1	Clients Receiving Services		14	100%	90%	96%	10%

# **Data Submission Quality**

Data Entry	Actual	State Avg
√ Valid NOMS Data	100%	99%
On-Time Periodic	Actual	State Avg
√ 6 Month Updates	100%	85%

	Jul	Aug	Sep	Oct	Nov	Dec	% Months Submitted
Admissions							33%
Discharges							0%
Services							100%
	1 or mo	re Record	ls Subn	nitted to	DMHAS		



Mental Health - Other - Fiduciary

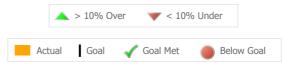
Connecticut Dept of Mental Health and Addiction Services
Program Quality Dashboard

Reporting Period: July 2018 - December 2018 (Data as of Mar 19, 2019)

# **Program Activity**

Measure	Actual	1 Yr Ago	Variance %	
Unique Clients	111	113	-2%	
Admits	14	17	-18%	•
Discharges	15	4	275%	•
Service Hours	_	-		

	Jul	Aug Ser	o Oct	Nov D	ec % Months Submitted
Admissions					100%
Discharges					100%
Services					0%
	1 or mor	e Records Su	ıbmitted to	DMHAS	



<sup>\*</sup> State Avg based on 3 Active Fiduciary Programs