Friendship Service Center

New Britain, CT

Connecticut Dept of Mental Health and Addiction Services Provider Quality Dashboard

Reporting Period: July 2018 - December 2018 (Data as of Mar 19, 2019)

Provider Activity d Measure Actual 1

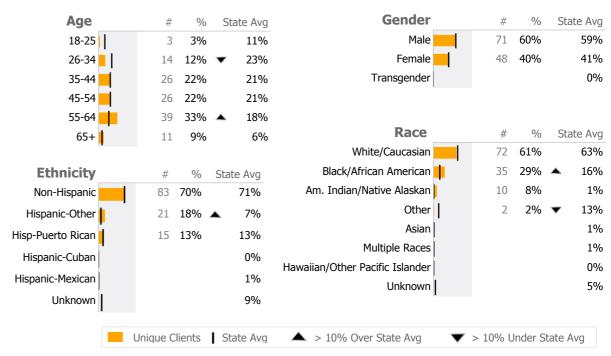




Clients by Level of Care

Program Type	Level of Care Type	#	%
Mental Health			
	Case Management	96	79.3%
Addiction			
	Residential Services	25	20.7%

Client Demographics



Survey Data Not Available

HAL - Home At Last

Friendship Service Center

Mental Health - Case Management - Supportive Housing - Scattered Site

Connecticut Dept of Mental Health and Addiction Services Program Quality Dashboard

Reporting Period: July 2018 - December 2018 (Data as of Mar 19, 2019)

Program Activity

Measure	Actual	1 Yr Ago	Variance %
Unique Clients	10	10	0%
Admits	-	-	
Discharges	-	-	
Service Hours	-	-	

Recovery

Stable Living Situation		0	0%	85%	85%	-85%	_
National Recovery Measures (NOMS)	Actual % vs Goal %	Actual	Actual %	Goal %	State Avg	Actual vs Goal	

Service Utilization

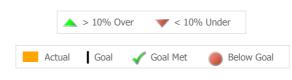
	Actual % vs Goal %	Actual	Actual %	Goal %	State Avg	Actual vs Goal	
Clients Receiving Services		0	0%	90%	95%	N/A	V

Data Submission Quality

Data Entry	Actua	l State Avg
Valid NOMS Data	N/A	97%
On-Time Periodic	Actua	l State Avg
6 Month Updates	0%	88%

Data Submitted to DMHAS by Month

	Jul	Aug	Sep	Oct	Nov	Dec	% Months Submitted
Admissions							0%
Discharges							0%
Services							0%
	1 or mo	re Record	ds Subm	itted to	DMHAS		



^{*} State Avg based on 74 Active Supportive Housing – Scattered Site Programs

Next Steps Housing

Friendship Service Center

Mental Health - Case Management - Supportive Housing - Development

Connecticut Dept of Mental Health and Addiction Services Program Quality Dashboard

Reporting Period: July 2018 - December 2018 (Data as of Mar 19, 2019)

0%

90%

96%

N/A 🤝

Program Activity

Measure	Actual	1 Yr Ago	Variance %
Unique Clients	19	19	0%
Admits	-	-	
Discharges	-	-	
Service Hours	-	-	

Recovery

Clients Receiving Services

National Recovery Measures (NOMS)	Actual % vs Goal %	Actual	Actual %	Goal %	State Avg	Actual vs Goal	
Stable Living Situation		0	0%	85%	93%	-85% 🔻	
Service Utilization							
	Actual % vs Goal %	Actual	Actual %	Goal %	State Avg	Actual vs Goal	

0

Data Submission Quality

Data Entry	Actual	State Avg
Valid NOMS Data	N/A	99%
On-Time Periodic	Actual	State Avg
6 Month Updates	0%	85%

Data Submitted to DMHAS by Month

	Jul	Aug	Sep	Oct	Nov	% Months Submitted
Admissions						0%
Discharges						0%
Services						0%
	1 or mo	ore Record	ds Subn	nitted to	DMHAS	



PATH - Outreach and Eng

Friendship Service Center

Mental Health - Case Management - Outreach & Engagement

Connecticut Dept of Mental Health and Addiction Services Program Quality Dashboard

Reporting Period: July 2018 - December 2018 (Data as of Mar 19, 2019)

Program Activity

Measure	Actual	1 Yr Ago	Variance %	
Unique Clients	67	81	-17%	\blacksquare
Admits	10	15	-33%	•
Discharges	21	37	-43%	•

Service Engagement

Homeless Outreach	Actual % vs Goal %	Actual	Actual %	Goal %	State Avg	Actual vs Goal
at least 1 Service within 180 days		8	80%	50%	94%	30%

Data Submitted to DMHAS by Month

Data	Jubili						IOHUH
	Jul	Aug	Sep	Oct	Nov	Dec	% Months Submitted
Admissions							100%
Discharges							83%



^{*} State Avg based on 39 Active Outreach & Engagement Programs

Shelter 603850

Friendship Service Center

Addiction - Residential Services - Shelter

Connecticut Dept of Mental Health and Addiction Services Program Quality Dashboard

Reporting Period: July 2018 - December 2018 (Data as of Mar 19, 2019)

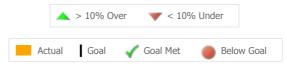
Program Activity

Measure	Actual	1 Yr Ago	Variance %
Unique Clients	25	25	0%
Admits	-	-	
Discharges	-	-	
Bed Days	18,400	4,600	300% 🔺

Data Submitted to DMHAS by Month

	Jul	Aug	Sep	Oct	Nov	Dec	% Months Submitted
Admissions							0%
Discharges							0%

1 or more Records Submitted to DMHAS



* State Avg based on 4 Active Shelter Programs