Cornell Scott-Hill Health Corporation


New Haven, CT

Connecticut Dept of Mental Health and Addiction Services Provider Quality Dashboard

Reporting Period: July 2018 - December 2018 (Data as of Mar 19, 2019)

Provider Activity

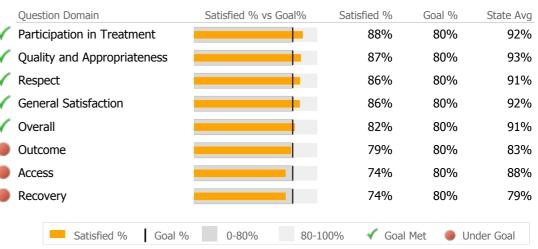




Clients by Level of Care

Program Type	Level of Care Type	#	%
Addiction			
	Residential Services	787	74.5%
	Recovery Support	126	11.9%
Medicati	on Assisted Treatment	103	9.8%
	Employment Services	1	0.1%
Mental Healtl	า		
	Case Management	21	2.0%
Forensic SA	-		
	Case Management	18	1.7%

Consumer Satisfaction Survey (Based on 416 FY18 Surveys)



Client Demographics

Age	#	%	State Avg	Gender	#	%	State Avg
18-25	61	6%	11%	Male	671	67%	59%
26-34	292	29%	23%	Female <mark>—</mark>	334	33%	41%
35-44	305	30%	21%	Transgender			0%
45-54	192	19%	21%				
55-64	142	14%	18%				
65+	13	1%	6%	Race	#	%	State Avg
				White/Caucasian	719	72%	63%
Ethnicity	#	%	State Avg	Other	150	15%	13%
Non-Hispanic	810	81%	71%	Black/African American	118	12%	16%
Hisp-Puerto Rican	130	13%	13%	Unknown	7	1%	5%
Hispanic-Other	51	5%	7%	Am. Indian/Native Alaskan	4	0%	1%
Unknown	10	1%	9%	Multiple Races	4	0%	1%
l l				Hawaiian/Other Pacific Islander	2	0%	0%
Hispanic-Cuban	3	0%	0%	Asian	1	0%	1%
Hispanic-Mexican	1	0%	1%	'			
	Unique (Clients	State Avg	▲ > 10% Over State Avg	> 10% \	Jnder St	ate Avg

Arrest Diversion - New Haven

Cornell Scott-Hill Health Corporation

Forensic SA - Case Management - Outreach & Engagement

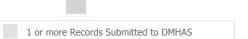
Connecticut Dept of Mental Health and Addiction Services Program Quality Dashboard

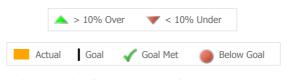
Reporting Period: July 2018 - December 2018 (Data as of Mar 19, 2019)

Program Activity

Measure	Actual	1 Yr Ago	Variance %
Unique Clients	18		
Admits	3	-	
Discharges	8	-	
Service Hours	12	_	

Data Submitted to DMHAS by Month
Jul Aug Sep Oct Nov Dec % Months Submitted Admissions 33% Discharges 67% 17% Services





^{*} State Avg based on 0 Active Outreach & Engagement Programs

MAT - Naltrexone - Ansonia

Cornell Scott-Hill Health Corporation

Addiction - Medication Assisted Treatment - Naltrexone

Connecticut Dept of Mental Health and Addiction Services Program Quality Dashboard

Reporting Period: July 2018 - December 2018 (Data as of Mar 19, 2019)

Program Activity

Measure	Actual	1 Yr Ago	Variance %
Unique Clients	0		
Admits	-	-	
Discharges	_	_	

Data Submission Quality

	_	-	
Data Entry		Actual	State Avg
Valid NOMS Data		N/A	72%
Valid TEDS Data		N/A	100%
On-Time Periodic		Actual	State Avg
6 Month Updates		N/A	0%
Cooccurring		Actual	State Avg
MH Screen Complete		N/A	67%
SA Screen Complete		N/A	100%

Discharge Outcomes

		Actual % vs Goal %	Actual	Actual %	Goal %	State Avg	Actual vs Goal	
Treatment Complete	ed Successfully		N/A	N/A	50%	17%	N/A	
Recovery								
National Recovery Meas	sures (NOMS)	Actual % vs Goal %	Actual	Actual %	Goal %	State Avg	Actual vs Goal	
Abstinence/Reduced	Drug Use		N/A	N/A	55%	68%	-55%	V
Employed			N/A	N/A	50%	14%	-50%	_
Improved/Maintaine	d Axis V GAF Score		N/A	N/A	75%	50%	-75%	
Not Arrested			N/A	N/A	75%	77%	-75%	_
Self Help			N/A	N/A	60%	50%	-60%	_
Stable Living Situation	on		N/A	N/A	95%	82%	-95%	_

Data Submitted to DMHAS by Month
Jul Aug Sep Oct Nov Dec % Months Submitted

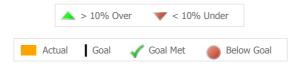
Admissions

Discharges

Jul Aug Sep Oct Nov Dec % Months Submitted

0%

0%



^{*} State Avg based on 0 Active Naltrexone Programs

Outreach & Engage.Srvs 915-294

Cornell Scott-Hill Health Corporation

Mental Health - Case Management - Outreach & Engagement

Connecticut Dept of Mental Health and Addiction Services
Program Quality Dashboard

Reporting Period: July 2018 - December 2018 (Data as of Mar 19, 2019)

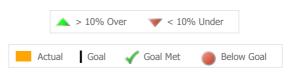
Program Activity

Measure	Actual	1 Yr Ago	Variance %	
Unique Clients	21	27	-22%	•
Admits	4	11	-64%	•
Discharges	5	8	-38%	•
Service Hours	73	205	-64%	•

Service Engagement







^{*} State Avg based on 39 Active Outreach & Engagement Programs

Recovery Coach - Meth

Cornell Scott-Hill Health Corporation

Addiction - Recovery Support - Peer Based Mentoring

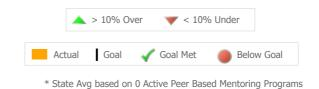
Connecticut Dept of Mental Health and Addiction Services Program Quality Dashboard

Reporting Period: July 2018 - December 2018 (Data as of Mar 19, 2019)

Program Activity

Measure	Actual	1 Yr Ago	Variance %	
Unique Clients	126	18	600%	•
Admits	38	19	100%	•
Discharges	68	-		
Service Hours	13	4		

Data	Jul		Sep Oct	Nov Dec	% Months Submitted
Admissions					83%
Discharges					100%
Services					33%
	1 or mo	re Records	s Submitted to	DMHAS	



SCRC Residential Detox 986600

Cornell Scott-Hill Health Corporation

Addiction - Residential Services - Medically Monitored Detox 3.7D

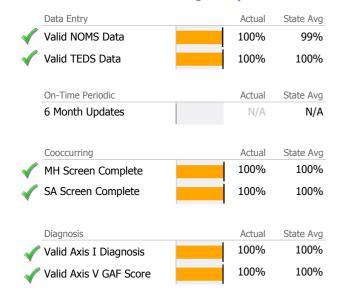
Connecticut Dept of Mental Health and Addiction Services Program Quality Dashboard

Reporting Period: July 2018 - December 2018 (Data as of Mar 19, 2019)

Program Activity

Measure	Actual	1 Yr Ago	Variance %
Unique Clients	787	756	4%
Admits	912	897	2%
Discharges	925	902	3%
Bed Days	3,538	3,750	-6%

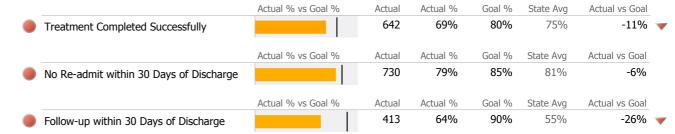
Data Submission Quality



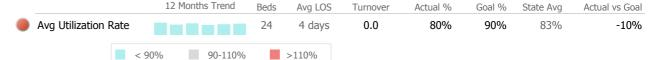
Data Submitted to DMHAS by Month

		Jul	Aug	Sep	Oct	Nov	Dec	% Months Submitted
Admissions	5							100%
Discharges	6							100%
1 or more Records Submitted to DMHAS								

Discharge Outcomes



Bed Utilization





^{*} State Avg based on 8 Active Medically Monitored Detox 3.7D Programs

STR E MAT Employment

Cornell Scott-Hill Health Corporation

Addiction - Employment Services - Employment Services

Connecticut Dept of Mental Health and Addiction Services Program Quality Dashboard

Reporting Period: July 2018 - December 2018 (Data as of Mar 19, 2019)

Program Activity

Measure	Actual	1 Yr Ago	Variance %
Unique Clients	1		
Admits	-	-	
Discharges	-	-	
Service Hours	_	_	

Recovery

National Recovery Measures (NOMS)	Actual % vs Goal %	Actual	Actual %	Goal %	State Avg	Actual vs Goal	
Employed		0	0%	35%	31%	-35%	V

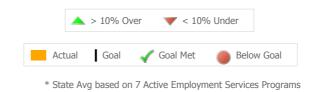
Service Utilization

	Actual % vs Goal %	Actual	Actual %	Goal %	State Avg	Actual vs Goal	
Clients Receiving Services		0	0%	90%	78%	N/A	7

Data Submission Quality

Data Entry	Actual	State Avg
Valid NOMS Data	N/A	99%
On-Time Periodic	Actual	State Avg
6 Month Updates	0%	56%

Data	Jul	Aug	Sep	Oct		Dec	% Months Submitted
Admissions							0%
Discharges							0%
Services							0%
	1 or more Records Submitted to DMHAS						



STR E MAT Recovery Coach

Cornell Scott-Hill Health Corporation

Addiction - Recovery Support - Peer Based Mentoring

Connecticut Dept of Mental Health and Addiction Services Program Quality Dashboard

Reporting Period: July 2018 - December 2018 (Data as of Mar 19, 2019)

Program Activity

Measure	Actual	1 Yr Ago	Variance %
Unique Clients	0		
Admits	-	-	
Discharges	-	-	

Data Submitted to DMHAS by Month
Jul Aug Sep Oct Nov Dec % Months Submitted

Admissions 0%
Discharges 0%

1 or more Records Submitted to DMHAS



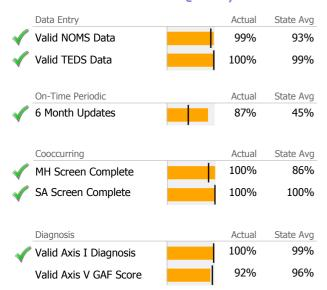
^{*} State Avg based on 0 Active Peer Based Mentoring Programs

Reporting Period: July 2018 - December 2018 (Data as of Mar 19, 2019)

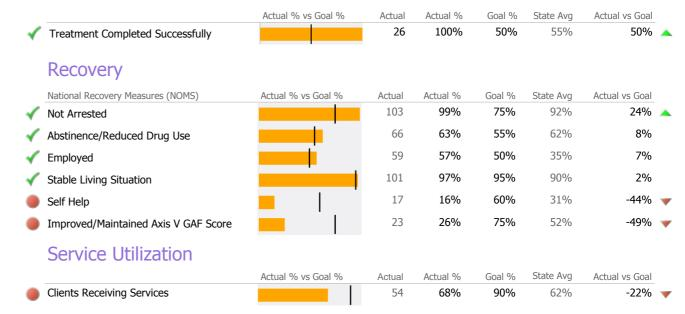
Program Activity

Measure	Actual	1 Yr Ago	Variance %	
Unique Clients	103	59	75%	•
Admits	25	40	-38%	•
Discharges	26	4	550%	•
Service Hours	300	81		

Data Submission Quality



Discharge Outcomes







^{*} State Avg based on 5 Active Buprenorphine Maintenance Programs