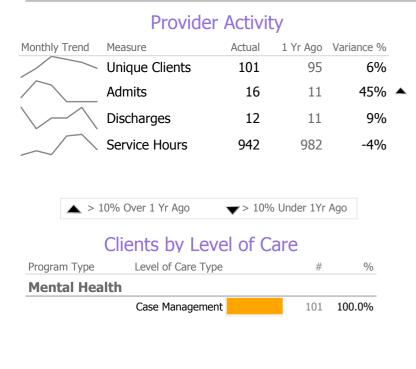
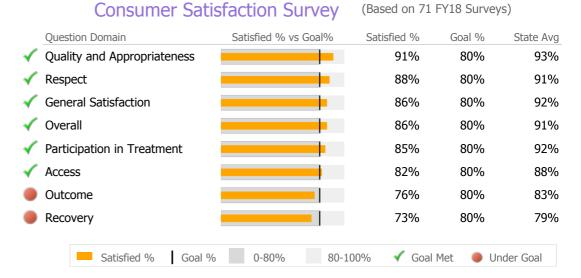
Central CT Coast YMCA

New Haven, CT

Connecticut Dept of Mental Health and Addiction Services Provider Quality Dashboard

Reporting Period: July 2018 - December 2018 (Data as of Mar 19, 2019)





Client Demographics

Age	#	%	State Avg	Gender	#	%	State Avg
18-25	4	4%	11%	Male 🗾	62	61%	59%
26-34	10	10%	▼ 23%	Female	39	39%	41%
35-44	21	21%	21%	Transgender			0%
45-54	31	31%	21%				
55-64	28	28%	18%				
65+	7	7%	6%	Race	#	%	State Avg
				White/Caucasian	53	52%	▼ 63%
Ethnicity	#	%	State Avg	Black/African American 📙	31	31%	▲ 16%
Non-Hispanic	54	53%	v 71%	Other <mark>-</mark>	13	13%	13%
Hisp-Puerto Rican	22	22%	13%	Unknown	2	2%	5%
Hispanic-Other	21	21%	▲ 7%	Am. Indian/Native Alaskan	1	1%	1%
Unknown	4	4%	9%	Asian	1	1%	1%
1		170		Multiple Races			1%
Hispanic-Cuban			0%	Hawaiian/Other Pacific Islander			0%
Hispanic-Mexican			1%				
-	Unique (Clients	State Avg	▲ > 10% Over State Avg ▼	" > 10% L	Jnder S	tate Avg

Crescent Apts. -290 Central CT Coast YMCA

Mental Health - Case Management - Supportive Housing – Development

Connecticut Dept of Mental Health and Addiction Services


Reporting Period: July 2018 - December 2018 (Data as of Mar 19, 2019)

Program Quality Dashboard

Program Activity

Measure	Actual	1 Yr Ago	Variance %
Unique Clients	21	21	0%
Admits	2	2	0%
Discharges	2	3	-33% 🔻
Service Hours	232	283	-18% 🔻

Data Submission Quality



Data Submitted to DMHAS by Month

		Jul	Aug	Sep	Oct	Nov	Dec	% Months Submitted
Admission	s							17%
Discharge	S							33%
Services								83%
		1 or mo	re Recor	ds Subm	itted to	DMHAS		

Recovery

	'						
	National Recovery Measures (NOMS)	Actual % vs Goal %	Actual	Actual %	Goal %	State Avg	Actual vs Goal
	Stable Living Situation		17	81%	85%	93%	-4%
	Service Utilization						
		Actual % vs Goal %	Actual	Actual %	Goal %	State Avg	Actual vs Goal
\checkmark	Clients Receiving Services		19	100%	90%	96%	10%

▲ > 10% Over ▼ < 10% Under

Fairfield Apts. - 291

Central CT Coast YMCA Mental Health - Case Management - Supportive Housing – Development Connecticut Dept of Mental Health and Addiction Services

Program Quality Dashboard

Reporting Period: July 2018 - December 2018 (Data as of Mar 19, 2019)

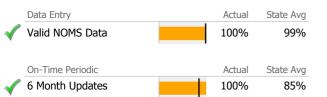
Program Activity

Measure	Actual	1 Yr Ago	Variance %
Unique Clients	18	18	0%
Admits	1	1	0%
Discharges	3	1	200% 🔺
Service Hours	189	205	-8%


Recovery

	National Recovery Measures (NOMS)	Actual % vs Goal %	Actual	Actual %	Goal %	State Avg	Actual vs Goal
\checkmark	Stable Living Situation		16	89%	85%	93%	4%
	Service Utilization						
		Actual % vs Goal %	Actual	Actual %	Goal %	State Avg	Actual vs Goal
\checkmark	Clients Receiving Services		15	100%	90%	96%	10%

Data Submission Quality



Data Submitted to DMHAS by Month



	> 10% Ov	ver 🔻 < 109	% Under
Actual	Goal	🞻 Goal Met	Below Goal

Franklin Apartments 128292

Central CT Coast YMCA Mental Health - Case Management - Supportive Housing – Development Connecticut Dept of Mental Health and Addiction Services

Program Quality Dashboard

Reporting Period: July 2018 - December 2018 (Data as of Mar 19, 2019)

Program Activity

Measure	Actual	1 Yr Ago	Variance %	
Unique Clients	24	27	-11%	▼
Admits	2	3	-33%	•
Discharges	-	3	-100%	•
Service Hours	233	228	2%	


Recovery

/							
National Recovery Measures (NOMS)	Actual % vs Goal %	Actual	Actual %	Goal %	State Avg	Actual vs Goal	
Stable Living Situation		24	100%	85%	93%	15%	
Service Utilization							
	Actual % vs Goal %	Actual	Actual %	Goal %	State Avg	Actual vs Goal	
Clients Receiving Services		24	100%	90%	96%	10%	
	Stable Living Situation Service Utilization	Stable Living Situation Service Utilization Actual % vs Goal %	Stable Living Situation 24 Service Utilization Actual % vs Goal %	Stable Living Situation 24 100% Service Utilization Actual % vs Goal % Actual % Actual %	Stable Living Situation 24 100% 85% Service Utilization Actual % vs Goal % Actual % Actual % Goal %	Stable Living Situation 24 100% 85% 93% Service Utilization Actual % vs Goal % Actual % Goal % State Avg	Stable Living Situation 24 100% 85% 93% 15% Service Utilization Actual % vs Goal % Actual % Goal % State Avg Actual vs Goal

Data Submission Quality



Data Submitted to DMHAS by Month



		> 10% Ov	rer	V < 10	% Under	
A	ctual	Goal	\checkmark	Goal Met	Belo	w Goal

Harrison Apartments

Central CT Coast YMCA Mental Health - Case Management - Supportive Housing – Development Connecticut Dept of Mental Health and Addiction Services Program Quality Dashboard

Reporting Period: July 2018 - December 2018 (Data as of Mar 19, 2019)

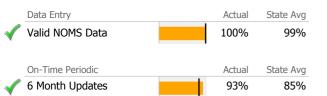
Program Activity

Measure	Actual	1 Yr Ago	Variance %
Unique Clients	15	16	-6%
Admits	-	-	
Discharges	-	-	
Service Hours	113	92	23% 🔺

Recovery

	/						
	National Recovery Measures (NOMS)	Actual % vs Goal %	Actual	Actual %	Goal %	State Avg	Actual vs Goal
\checkmark	Stable Living Situation		14	93%	85%	93%	8%
	Service Utilization						
		Actual % vs Goal %	Actual	Actual %	Goal %	State Avg	Actual vs Goal
	Clients Receiving Services		13	87%	90%	96%	-3%

Data Submission Quality



Data Submitted to DMHAS by Month



		> 10% Ov	er	▼ < 10	% Under	
ļ	Actual	Goal	\checkmark	Goal Met	Belo	w Goal

SAMSHA Apartments

Central CT Coast YMCA Mental Health - Case Management - Supportive Housing – Scattered Site Connecticut Dept of Mental Health and Addiction Services Program Quality Dashboard

Reporting Period: July 2018 - December 2018 (Data as of Mar 19, 2019)

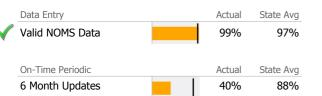
Program Activity

Measure	Actual	1 Yr Ago	Variance %	
Unique Clients	23	13	77%	
Admits	11	5	120%	
Discharges	7	4	75%	
Service Hours	175	174	1%	


Recovery

· ·							
National Recovery Measures (NOMS)	Actual % vs Goal %	Actual	Actual %	Goal %	State Avg	Actual vs Goal	
Stable Living Situation		15	65%	85%	85%	-20%	
Service Utilization							
	Actual % vs Goal %	Actual	Actual %	Goal %	State Avg	Actual vs Goal	
Clients Receiving Services		14	88%	90%	95%	-2%	

Data Submission Quality



Data Submitted to DMHAS by Month



	> 10% 0	ver 🔻 < 10%	% Under
Actual	Goal	🧹 Goal Met	Below Goal

* State Avg based on 74 Active Supportive Housing – Scattered Site Programs