Reporting Period: July 2018 - December 2018 (Data as of Mar 19, 2019)

Provider Activity





Clients by Level of Care

Program Type	Level of Care Type	#	%
Addiction			
	Case Management	1,054	73.3%
	Intake	383	26.7%

Consumer Satisfaction Survey (Based on 107 FY18 Surveys)



Client Demographics

Age	#	%	State Avg	Gender	#	%	State Avg
18-25	103	7%	11%	Male	850	60%	59%
26-34	463	33%	23%	Female	573	40%	41%
35-44	360	25%	21%	Transgender			0%
45-54	342	24%	21%				
55-64	145	10%	18%				
65+	10	1%	6%	Race	#	%	State Avg
				Unknown	840	59%	▲ 5%
Ethnicity	#	%	State Avg	White/Caucasian 📙 📗	426	30%	▼ 63%
Unknown	829	58%	▲ 9%	Black/African American	108	8%	16%
Non-Hispanic	526	37%	▼ 71%	Other	37	3%	13%
Hisp-Puerto Rican	44	3%	13%	Asian	9	1%	1%
Hispanic-Other	22	2%	7%	Am. Indian/Native Alaskan	1	0%	1%
				Multiple Races	1	0%	1%
Hispanic-Cuban	1	0%	0%	Hawaiian/Other Pacific Islander	1	0%	0%
Hispanic-Mexican	1	0%	1%	'			
	Unique C	lients	State Avg	▲ > 10% Over State Avg	> 10% l	Jnder S	tate Avg

Access Center

Advanced Behavioral Health Addiction - Intake - Central Intake

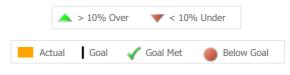
Connecticut Dept of Mental Health and Addiction Services Program Quality Dashboard

Reporting Period: July 2018 - December 2018 (Data as of Mar 19, 2019)

Program Activity

Measure	Actual	1 Yr Ago	Variance %	
Unique Clients	383	6	6283%	•
Admits	98	6	1533%	•
Discharges	98	_		





^{*} State Avg based on 0 Active Central Intake Programs

ERSC-SA CM780724

Advanced Behavioral Health

Addiction - Case Management - Standard Case Management

Connecticut Dept of Mental Health and Addiction Services Program Quality Dashboard

Reporting Period: July 2018 - December 2018 (Data as of Mar 19, 2019)

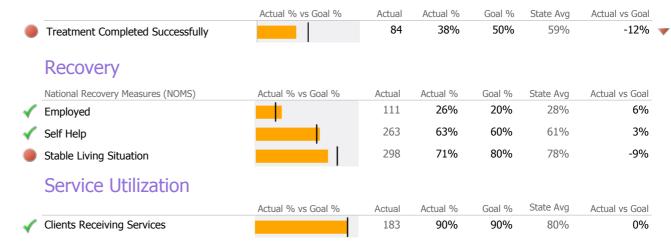
Program Activity

Measure	Actual	1 Yr Ago	Variance %	
Unique Clients	410	357	15%	•
Admits	217	198	10%	
Discharges	219	199	10%	
Service Hours	3,613	3,905	-7%	

Data Submission Quality

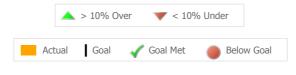
Data Entry	Actual	State Avg
Valid NOMS Data	80%	89%
On-Time Periodic	Actual	State Avg
6 Month Updates	58%	45%

Discharge Outcomes



Data Submitted to DMHAS by Month

	Jul	Aug	Sep	Oct	Nov	Dec	% Months Submitted
Admissions							100%
Discharges							100%
Services							83%
	1 or mo	re Recor	ds Subn	nitted to	DMHAS		



^{*} State Avg based on 14 Active Standard Case Management Programs

GAInten.Case Mgmt780725

Advanced Behavioral Health

Addiction - Case Management - Intensive Case Management

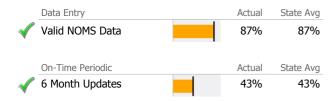
Connecticut Dept of Mental Health and Addiction Services Program Quality Dashboard

Reporting Period: July 2018 - December 2018 (Data as of Mar 19, 2019)

Program Activity

Measure	Actual	1 Yr Ago	Variance %	
Unique Clients	492	422	17%	•
Admits	238	228	4%	
Discharges	234	241	-3%	
Service Hours	5 925	6.045	-2%	

Data Submission Quality



Recovery

	National Recovery Measures (NOMS)	Actual % vs Goal %	Actual	Actual %	Goal %	State Avg	Actual vs Goal	
V	Abstinence/Reduced Drug Use		390	78%	50%	78%	28%	_
	Self Help		283	56%	60%	57%	-4%	
	Employed	<u> </u>	55	11%	20%	11%	-9%	
	Stable Living Situation		323	64%	80%	65%	-16%	V
	Service Utilization							
		Actual % vs Goal %	Actual	Actual %	Goal %	State Avg	Actual vs Goal	
	Clients Receiving Services		223	82%	90%	82%	-8%	

Data Submitted to DMHAS by Month

	Jul	Aug	Sep	Oct	Nov	Dec	% Months Submitted
Admissions							100%
Discharges							100%
Services							83%
	1 or n	nore Reco	rds Sub	mitted t	o DMHA	S	



^{*} State Avg based on 1 Active Intensive Case Management Programs

Womens Recovery Spec 780733

Advanced Behavioral Health

Addiction - Case Management - Standard Case Management

Connecticut Dept of Mental Health and Addiction Services Program Quality Dashboard

Reporting Period: July 2018 - December 2018 (Data as of Mar 19, 2019)

Program Activity

Measure	Actual	1 Yr Ago	Variance %	
Unique Clients	173	185	-6%	
Admits	65	78	-17%	•
Discharges	67	72	-7%	

Data Submission Quality

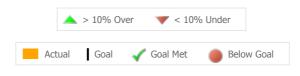
Data Entry	Actual	State Avg
Valid NOMS Data	72%	89%
On-Time Periodic	Actual	State Avg
6 Month Updates	89%	45%

Discharge Outcomes



Data Submitted to DMHAS by Month

Data	Jul	Aug	Sep	Oct	Nov	Dec	% Months Submitted
Admissions							100%
Discharges							100%
	1 or mo	ore Record	ds Subi	mitted to	DMHA	S	



^{*} State Avg based on 14 Active Standard Case Management Programs