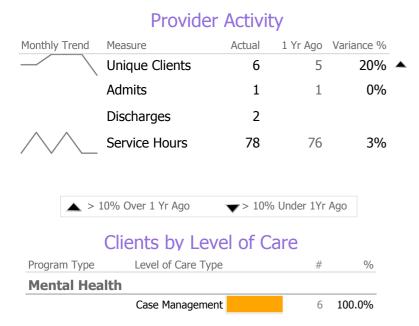
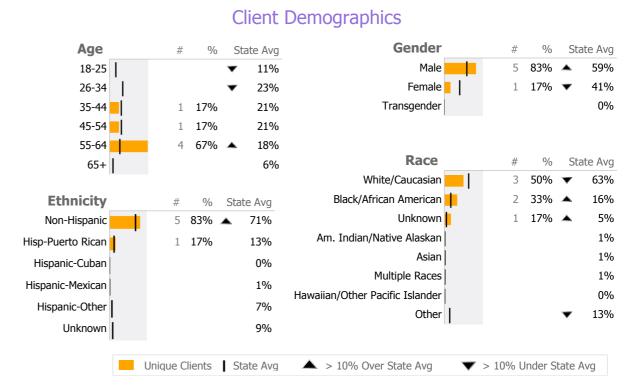
Reporting Period: July 2018 - December 2018 (Data as of Mar 19, 2019)





Survey Data Not Available

## **Next Steps SupportiveHsg414551**

**ACCESS Agency** 

Mental Health - Case Management - Supportive Housing - Scattered Site

Connecticut Dept of Mental Health and Addiction Services Program Quality Dashboard

Reporting Period: July 2018 - December 2018 (Data as of Mar 19, 2019)

## **Program Activity**

Measure	Actual	1 Yr Ago	Variance %	
Unique Clients	6	5	20%	•
Admits	1	1	0%	
Discharges	2	-		
Service Hours	78	76	3%	

## Recovery

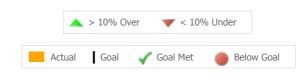
	National Recovery Measures (NOMS)	Actual % vs Goal %	Actual	Actual %	Goal %	State Avg	Actual vs Goal	
<b>√</b>	Stable Living Situation		6	100%	85%	85%	15%	_
	Service Utilization							
		Actual % vs Goal %	Actual	Actual %	Goal %	State Avg	Actual vs Goal	
	Clients Receiving Services		3	75%	90%	95%	-15%	_

## **Data Submission Quality**

	Data Entry	Actual	State Avg
<b>√</b>	Valid NOMS Data	100%	97%
	On-Time Periodic	Actual	State Avg
	6 Month Updates	0%	88%

Data Submitted to DMHAS by Month

	Jul	Aug	Sep	Oct	Nov	Dec	% Months Submitted
Admissions							17%
Discharges							17%
Services							17%
	1 or more Records Submitted to DMHAS						



<sup>\*</sup> State Avg based on 74 Active Supportive Housing – Scattered Site Programs