Reporting Period: July 2018 - September 2018 (Data as of Dec 13, 2018)

Provider Activity

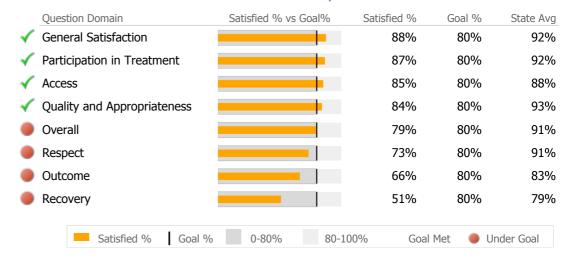




Clients by Level of Care

Program Type	Level of Care Type	#	%
Mental Health			
	Outpatient	171	77.7%
	Crisis Services	49	22.3%

Consumer Satisfaction Survey (Based on 97 FY18 Surveys)



Client Demographics

Age		#	%	State Avg	Gender		#	%	State Avg
18-25		6	3%	10%	Female	†	128	58%	41 %
26-34		29	13%	22%	Male		91	42%	▼ 58%
35-44		42	19%	20%	Transgender				0%
45-54	•	64	29%	21%					
55-64	•	63	29%	19%					
65+		15	7%	7%	Race		#	%	State Avg
					White/Caucasian		98	45%	▼ 63%
Ethnicity		#	%	State Avg	Black/African American		91	42%	1 6%
Non-Hispanic	13	72	79%	71%	Other		15	7%	13%
Hisp-Puerto Rican		21	10%	13%	Unknown		6	3%	5%
Unknown		13	6%	8%	Am. Indian/Native Alaskan		4	2%	1%
Hispanic-Other		12	5%	7%	Asian		3	1%	1%
					Multiple Races		1	0%	1%
Hispanic-Mexican		1	0%	1%	Hawaiian/Other Pacific Islander		1	0%	0%
Hispanic-Cuban				0%					
Unique Clients									

Respite Bed Program

Yale-New Haven Hospital

Mental Health - Crisis Services - Respite Bed

Connecticut Dept of Mental Health and Addiction Services Program Quality Dashboard

Reporting Period: July 2018 - September 2018 (Data as of Dec 13, 2018)

Program Activity

Measure	Actual	1 Yr Ago	Variance %
Unique Clients	49	50	-2%
Admits	42	43	-2%
Discharges	46	45	2%
Bed Days	544	599	-9%

Data Submitted to DMHAS by Month Submitted Month Submitted



Discharge Outcomes



Bed Utilization





^{*} State Avg based on 10 Active Respite Bed Programs

YNHH - Continuing Care Clinic - OP

Yale-New Haven Hospital

Mental Health - Outpatient - Standard Outpatient

Connecticut Dept of Mental Health and Addiction Services Program Quality Dashboard

Reporting Period: July 2018 - September 2018 (Data as of Dec 13, 2018)

Program Activity

Measure	Actual	1 Yr Ago	Variance %	
Unique Clients	171	159	8%	
Admits	9	7	29%	•
Discharges	1	8	-88%	•
Service Hours	319	230	39%	•

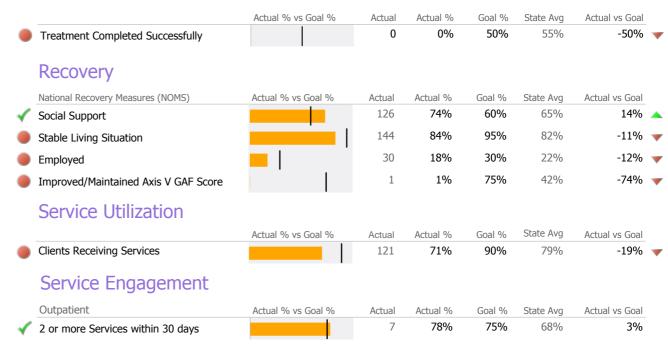
Data Submission Quality

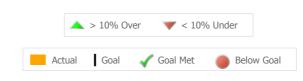
	_	•	
Data Entry		Actual	State Avg
Valid NOMS Data		94%	96%
On-Time Periodic		Actual	State Avg
6 Month Updates		37%	65%
Cooccurring		Actual	State Avg
✓ MH Screen Complete		100%	91%
SA Screen Complete		100%	91%
Diagnosis		Actual	State Avg
√ Valid Axis I Diagnosis		100%	96%
√ Valid Axis V GAF Score		97%	89%

Data Submitted to DMHAS by Month

Data	Jul	Aug	Sep	% Months Submitted	١
Admissions				100%	
Discharges				33%	
Services				67%	
	1 or mo	re Record	s Sub	mitted to DMHAS	

Discharge Outcomes





^{*} State Avg based on 93 Active Standard Outpatient Programs