### **Natchaug Hospital**

Mansfield Center, CT

Connecticut Dept of Mental Health and Addiction Services Provider Quality Dashboard

Reporting Period: July 2018 - September 2018 (Data as of Dec 13, 2018)

#### **Provider Activity** Monthly Trend Measure Actual 1 Yr Ago Variance % **Unique Clients** 3 3 0% Admits 1 **-100%** ▼ Discharges 1 Service Hours 233 24% 🔺 **Bed Days** 188 > 10% Under 1Yr Ago > 10% Over 1 Yr Ago Clients by Level of Care Program Type Level of Care Type % **Mental Health**

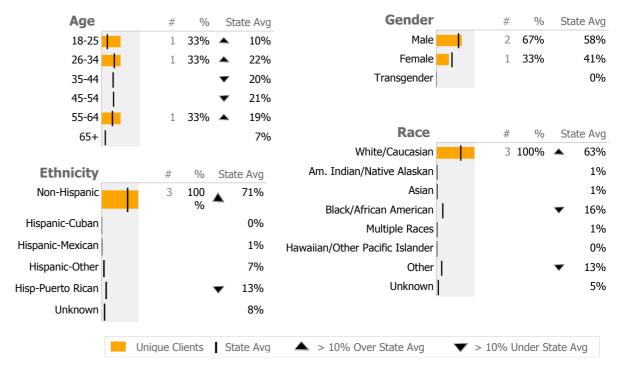
Inpatient Services

3

100.0%



## **Client Demographics**



#### 189 Storrs Rd. AIP 849-110

Natchaug Hospital

Mental Health - Inpatient Services - Acute Psychiatric

## Connecticut Dept of Mental Health and Addiction Services Program Quality Dashboard

Reporting Period: July 2018 - September 2018 (Data as of Dec 13, 2018)

## **Program Activity**

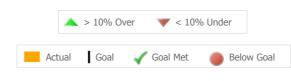
Measure	Actual	1 Yr Ago	Variance %	
Unique Clients	3	3	0%	
Admits	1	-		
Discharges	-	1	-100%	•
Bed Days	233	188	24%	•

**Discharge Outcomes** 

	Actual % vs Goal %	Actual	Actual %	Goal %	State Avg	Actual vs Goal
Treatment Completed Successfully		N/A	N/A	95%	51%	N/A
	Actual % vs Goal %	Actual	Actual %	Goal %	State Avg	Actual vs Goal
No Re-admit within 30 Days of Discharge		N/A	N/A	85%	84%	N/A
	Actual % vs Goal %	Actual	Actual %	Goal %	State Avg	Actual vs Goal
Follow-up within 30 Days of Discharge		N/A	N/A	90%	73%	N/A

## **Bed Utilization**





<sup>\*</sup> State Avg based on 29 Active Acute Psychiatric Programs

## Data Submitted to DMHAS by Month

Admissions 33%  Discharges 0%		Jui	Aug	Sep	% Months Submitted
	Admissions				33%
1 ay maya Dagayda Cubysithad to DMIJAC	Discharges				0%

#### 23 Hour Obs Flex Bed 704602

Natchaug Hospital

Addiction - Inpatient Services - Observation Bed

Connecticut Dept of Mental Health and Addiction Services
Program Quality Dashboard
Reporting Period: July 2018 - September 2018 (Data as of Dec 13, 2018)

## **Program Activity**

Measure	Actual	1 Yr Ago	Variance %
Unique Clients	0		
Admits	-	-	
Discharges	_	_	

## **Data Submission Quality**

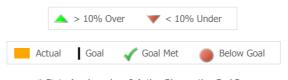
Data Entry	Actual	State Avg
Valid NOMS Data	N/A	NaN
Valid TEDS Data	N/A	NaN
On-Time Periodic	Actual	State Avg
6 Month Updates	N/A	N/A
Cooccurring	Actual	State Avg
MH Screen Complete	N/A	N/A
SA Screen Complete	N/A	N/A

# Data Submitted to DMHAS by Month Jul Aug Sep Month Months Submitted

Admissions 0%

Discharges 0%

1 or more Records Submitted to DMHAS



<sup>\*</sup> State Avg based on 0 Active Observation Bed Programs

#### **Intermediate Care Contract**

Natchaug Hospital

Mental Health - Inpatient Services - Acute Pyschiatric - Intermediate

Connecticut Dept of Mental Health and Addiction Services Program Quality Dashboard

Reporting Period: July 2018 - September 2018 (Data as of Dec 13, 2018)

## **Program Activity**

Measure	Actual	1 Yr Ago	Variance %
Unique Clients	0		
Admits	-	-	
Discharges	-	_	

## **Data Submission Quality**

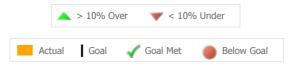
Data Entry	Actual	State Avg
Valid NOMS Data	N/A	NaN
On-Time Periodic	Actual	State Avg
6 Month Updates	N/A	N/A
Cooccurring	Actual	State Avg
MH Screen Complete	N/A	0%
SA Screen Complete	N/A	0%

## Data Submitted to DMHAS by Month

	Jul	Aug	Sep	% Months Submitted
Admissions				0%
Discharges				0%
	1 or mo	re Recor	ds Subr	mitted to DMHAS

## **Discharge Outcomes**

	Actual %	% vs Goal %	Actual	Actual %	Goal %	State Avg	Actual vs Goal	
Treatment Completed Successfully			N/A	N/A	95%	100%	N/A	
	Actual %	% vs Goal %	Actual	Actual %	Goal %	State Avg	Actual vs Goal	
No Re-admit within 30 Days of Discharge			N/A	N/A	85%	100%	N/A	
	Actual %	% vs Goal %	Actual	Actual %	Goal %	State Avg	Actual vs Goal	
Follow-up within 30 Days of Discharge			N/A	N/A	90%	93%	N/A	
Recovery								
National Recovery Measures (NOMS)	Actual %	vs Goal %	Actual	Actual %	Goal %	State Avg	Actual vs Goal	
Improved/Maintained Axis V GAF Score			N/A	N/A	95%	100%	-95%	_
Bed Utilization								
12 Months Trend	Beds	Avg LOS	Turnover	Actual %	Goal %	State Avg	Actual vs Goal	
Avg Utilization Rate	3	N/A	N/A	0%	90%	48%	-90%	



<sup>\*</sup> State Avg based on 1 Active Acute Pyschiatric - Intermediate Programs