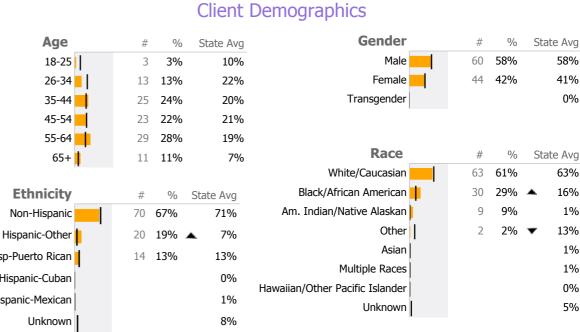
Friendship Service Center

New Britain, CT

Connecticut Dept of Mental Health and Addiction Services Provider Quality Dashboard

Reporting Period: July 2018 - September 2018 (Data as of Dec 13, 2018)

Provider Activity Actual 1 Yr Ago Variance % Monthly Trend Measure Age # **Unique Clients** 104 127 -18% ▼ 18-25 3 5 **-44%** ▼ Admits 9 26-34 13 Discharges 12 20% 🔺 10 35-44 45-54 23 Service Hours 55-64 29 300% **Bed Days** 9,200 2,300 65+ 11 **Ethnicity** > 10% Under 1Yr Ago ▲ > 10% Over 1 Yr Ago Non-Hispanic Hispanic-Other 20 Clients by Level of Care Hisp-Puerto Rican Program Type Level of Care Type % Hispanic-Cuban **Mental Health** Hispanic-Mexican 81 Case Management 76.4% Unknown **Addiction** Residential Services 25 23.6% Unique Clients | State Avg



Survey Data Not Available

▲ > 10% Over State Avg

▼ > 10% Under State Avg

Next Steps Housing

Friendship Service Center

Mental Health - Case Management - Supportive Housing - Development

Connecticut Dept of Mental Health and Addiction Services Program Quality Dashboard

Reporting Period: July 2018 - September 2018 (Data as of Dec 13, 2018)

Program Activity

Measure	Actual	1 Yr Ago	Variance %
Unique Clients	19	19	0%
Admits	-	-	
Discharges	-	-	
Service Hours	_	_	

Recovery

National Recovery Measures (NOMS)	Actual % vs Goal %	Actual	Actual %	G0al %	State Avg	Actual VS Goal	
Stable Living Situation		0	0%	85%	92%	-85%	_

Service Utilization

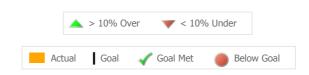
	Actual % vs Goal %	Actual	Actual %	Goal %	State Avg	Actual vs Goal
Clients Receiving Services		0	0%	90%	95%	N/A

Data Submission Quality

Data Entry	Actual	State Avg
Valid NOMS Data	N/A	99%
On-Time Periodic	Actual	State Avg
6 Month Updates	0%	81%

Data Submitted to DMHAS by Month

		Jul	Aug	Sep	% Months Submitted
Admission	S				0%
Discharges	5				0%
Services					0%
		1 or mo	re Recor	ds Subr	nitted to DMHAS



^{*} State Avg based on 52 Active Supportive Housing – Development Programs

PATH - Outreach and Eng

Friendship Service Center

Mental Health - Case Management - Outreach & Engagement

Connecticut Dept of Mental Health and Addiction Services Program Quality Dashboard

Reporting Period: July 2018 - September 2018 (Data as of Dec 13, 2018)

Program Activity

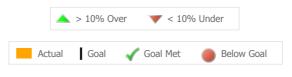
Measure	Actual	1 Yr Ago	Variance %	
Unique Clients	62	75	-17%	•
Admits	5	9	-44%	•
Discharges	12	10	20%	•

Service Engagement



Data Submitted to DMHAS by Month Jul Aug Sep Month Months Submitted





^{*} State Avg based on 39 Active Outreach & Engagement Programs

Shelter 603850

Friendship Service Center

Addiction - Residential Services - Shelter

Connecticut Dept of Mental Health and Addiction Services Program Quality Dashboard

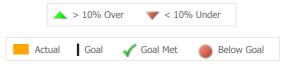
Reporting Period: July 2018 - September 2018 (Data as of Dec 13, 2018)

Program Activity

Measure	Actual	1 Yr Ago	Variance %	
Unique Clients	25	25	0%	
Admits	-	-		
Discharges	-	-		
Bed Days	9,200	2,300	300% 🔺	

Data Submitted to DMHAS by Month

	Jui	Aug	Sep	% Months Submitted
Admissions				0%
Discharges				0%
	1 or mo	re Recor	ds Subr	mitted to DMHAS



^{*} State Avg based on 4 Active Shelter Programs