Cornell Scott-Hill Health Corporation

New Haven, CT

Connecticut Dept of Mental Health and Addiction Services Provider Quality Dashboard

Reporting Period: July 2018 - September 2018 (Data as of Dec 13, 2018)

Provider Activity

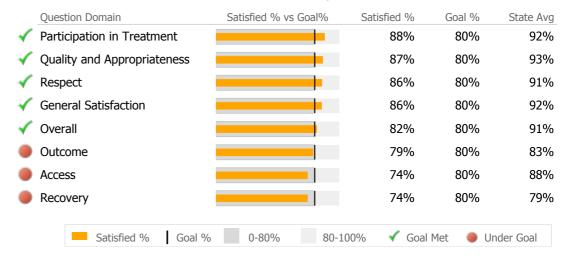




Clients by Level of Care

Program Type	Level of Care Type	#	%
Addiction			
	Residential Services	455	68.8%
	Recovery Support	100	15.1%
Medicat	ion Assisted Treatment	67	10.1%
Forensic SA			
	Case Management	20	3.0%
Mental Healt	h		
	Case Management	19	2.9%

Consumer Satisfaction Survey (Based on 416 FY18 Surveys)



Client Demographics

Age	#	%	State Avg	Gender	#	%	State Avg
18-25	42	6%	10%	Male	434	67%	58%
26-34	180	28%	22%	Female 📙	218	33%	41%
35-44	196	30%	20%	Transgender			0%
45-54	123	19%	21%				
55-64	100	15%	19%				
65+	11	2%	7%	Race	#	%	State Avg
				White/Caucasian	469	72%	63%
Ethnicity	#	%	State Avg	Other I	92	14%	13%
Non-Hispanic	531	81%	71%	Black/African American	76	12%	16%
Hisp-Puerto Rican	77	12%	13%	Multiple Races	5	1%	1%
Hispanic-Other	34	5%	7%	Unknown	4	1%	5%
Unknown	6	1%	8%	Am. Indian/Native Alaskan	3	0%	1%
•				Hawaiian/Other Pacific Islander	2	0%	0%
Hispanic-Cuban	3	0%	0%	Asian	1	0%	1%
Hispanic-Mexican	1	0%	1%	•			
	Unique C	Clients	State Avg	▲ > 10% Over State Avg	▼ > 10% U	Jnder St	cate Avg

Arrest Diversion - New Haven

Cornell Scott-Hill Health Corporation

Forensic SA - Case Management - Outreach & Engagement

Connecticut Dept of Mental Health and Addiction Services Program Quality Dashboard

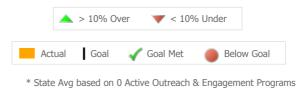
Reporting Period: July 2018 - September 2018 (Data as of Dec 13, 2018)

Program Activity

Measure	Actual	1 Yr Ago	Variance %
Unique Clients	20		
Admits	1	-	
Discharges	1	-	
Service Hours	10	-	

Data Submitted to DMHAS by Month Jul Aug Sep Month Months Submitted





MAT - Naltrexone - Ansonia

Cornell Scott-Hill Health Corporation

Addiction - Medication Assisted Treatment - Naltrexone

Connecticut Dept of Mental Health and Addiction Services
Program Quality Dashboard
Reporting Period: July 2018 - September 2018 (Data as of Dec 13, 2018)

Program Activity

Measure	Actual	1 Yr Ago	Variance %
Unique Clients	0		
Admits	-	-	
Discharges	_	_	

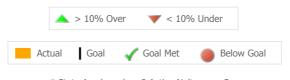
Data Submission Quality

Data Entry	Act	tual State Avg
Valid NOMS Data	N	N/A 100%
Valid TEDS Data	N	N/A 100%
On-Time Periodic	Act	tual State Avg
6 Month Updates	N	N/A N/A
Cooccurring	Act	tual State Avg
MH Screen Complete	N	N/A 100%
SA Screen Complete	N	N/A 100%

Data Submitted to DMHAS by Month Jul Aug Sep Month Months Submitted

Admissions 0%

Discharges 0 1 or more Records Submitted to DMHAS



^{*} State Avg based on 0 Active Naltrexone Programs

Outreach & Engage.Srvs 915-294

Cornell Scott-Hill Health Corporation

Mental Health - Case Management - Outreach & Engagement

Connecticut Dept of Mental Health and Addiction Services
Program Quality Dashboard

Reporting Period: July 2018 - September 2018 (Data as of Dec 13, 2018)

Program Activity

Measure	Actual	1 Yr Ago	Variance %	
Unique Clients	19	26	-27%	•
Admits	1	10	-90%	•
Discharges	4	5	-20%	•
Service Hours	39	129	-70%	•

Service Engagement



Data Submitted to DMHAS by Month

		Jul	Aug	Sep	% Months Submitted	
Admissions	5				33%	
Discharges					100%	
Services					100%	
	1	or mor	e Record	ls Sub	mitted to DMHAS	



^{*} State Avg based on 39 Active Outreach & Engagement Programs

Recovery Coach - Meth

Cornell Scott-Hill Health Corporation

Addiction - Recovery Support - Peer Based Mentoring

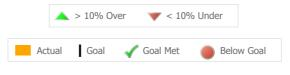
Connecticut Dept of Mental Health and Addiction Services
Program Quality Dashboard
Reporting Period: July 2018 - September 2018 (Data as of Dec 13, 2018)

Program Activity

Measure	Actual	1 Yr Ago	Variance %
Unique Clients	100		
Admits	-	-	
Discharges	5	-	
Service Hours		_	

Data Submitted to DMHAS by Month Submitted Month Submitted





^{*} State Avg based on 0 Active Peer Based Mentoring Programs

SCRC Residential Detox 986600

Cornell Scott-Hill Health Corporation

Addiction - Residential Services - Medically Monitored Detox 3.7D

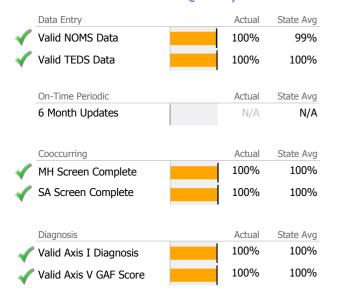
Connecticut Dept of Mental Health and Addiction Services Program Quality Dashboard

Reporting Period: July 2018 - September 2018 (Data as of Dec 13, 2018)

Program Activity

Measure	Actual	1 Yr Ago	Variance %
Unique Clients	455	429	6%
Admits	483	472	2%
Discharges	487	470	4%
Bed Days	1,882	1,964	-4%

Data Submission Quality



Data Submitted to DMHAS by Month

	Jul	Aug	Sep	% Months Submitted	
Admissions				100%	
Discharges				100%	
1 or more Records Submitted to DMHAS					

Discharge Outcomes



Bed Utilization





^{*} State Avg based on 8 Active Medically Monitored Detox 3.7D Programs

STR E MAT Employment

Cornell Scott-Hill Health Corporation

Addiction - Employment Services - Employment Services

Connecticut Dept of Mental Health and Addiction Services Program Quality Dashboard

Reporting Period: July 2018 - September 2018 (Data as of Dec 13, 2018)

Program Activity

Measure	Actual	1 Yr Ago	Variance %
Unique Clients	0		
Admits	-	-	
Discharges	-	-	
Service Hours	_	_	

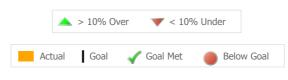
Data Submission Quality

Data Entry	Actual	State Avg
Valid NOMS Data	N/A	99%
On-Time Periodic	Actual	State Avg
6 Month Updates	N/A	56%

Data Submitted to DMHAS by Month

	Jul	Aug	Sep	% Months Submitted
Admissions				0%
Discharges				0%
	1 or mo	re Recor	rds Subr	mitted to DMHAS

Clients Receiving Services		N/A	N/A	90%	70%	N/A	
	Actual % vs Goal %	Actual	Actual %	Goal %	State Avg	Actual vs Goal	
Service Utilization							
Employed		N/A	N/A	35%	29%	-35%	_
National Recovery Measures (NOMS)	Actual % vs Goal %	Actual	Actual %	Goal %	State Avg	Actual vs Goal	
Recovery							



^{*} State Avg based on 7 Active Employment Services Programs

STR E MAT Recovery Coach

Cornell Scott-Hill Health Corporation

Addiction - Recovery Support - Peer Based Mentoring

Connecticut Dept of Mental Health and Addiction Services Program Quality Dashboard

Reporting Period: July 2018 - September 2018 (Data as of Dec 13, 2018)

Program Activity


Measure	Actual	1 Yr Ago	Variance %
Unique Clients	0		
Admits	-	-	
Discharges	-	-	

Data Submitted to DMHAS by Month Submitted Month Submitted

Admissions 0%

Discharges 0%

1 or more Records Submitted to DMHAS



^{*} State Avg based on 0 Active Peer Based Mentoring Programs

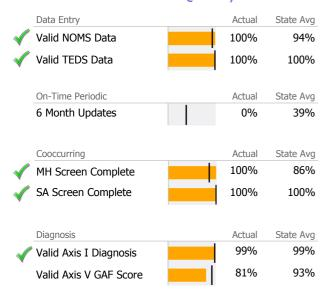
Reporting Period: July 2018 - September 2018 (Data as of Dec 13, 2018)

Program Activity

Cornell Scott-Hill Health Corporation

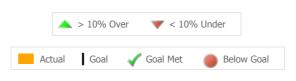
Measure	Actual	1 Yr Ago	Variance %	
Unique Clients	67	14	379%	•
Admits	6	2	200%	•
Discharges	-	-		
Service Hours	100	_		

Data Submission Quality



Data Submitted to DMHAS by Month Jul Aug Sep Month Months Submitted





^{*} State Avg based on 5 Active Buprenorphine Maintenance Programs