
Provider Activity

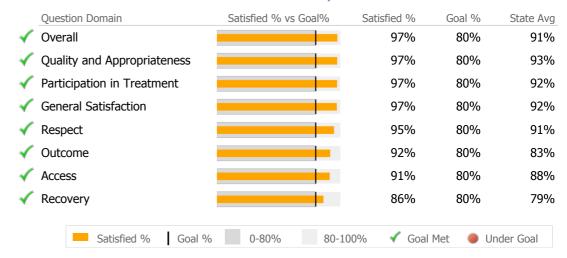




Clients by Level of Care

Program Type	Level of Care Type	#	%
Addiction			
	Outpatient	611	62.8%
	Residential Services	249	25.6%
	Employment Services	85	8.7%
Mental Heal	th		
	Employment Services	27	2.8%
	Case Management	1	0.1%

Consumer Satisfaction Survey (Based on 2,037 FY18 Surveys)



Client Demographics

					Condon			
Age		# %	s S	tate Avg	Gender	#	%	State Avg
18-25		B1 9%	Ď	10%	Male	538	58%	58%
26-34	2.	52 27 %	, D	22%	Female	391	42%	41%
35-44	2	74 29%	, D	20%	Transgender			0%
45-54	1	98 21%	Ď	21%				
55-64	1	7 12%	Ď	19%				
65+	•	17 2%	, D	7%	Race	#	%	State Avg
,1					White/Caucasian	558	60%	63%
Ethnicity		# %	Sta	ate Avg	Black/African American	208	22%	16%
Non-Hispanic	77	1 83%	_	71%	Other	151	16%	13%
Hisp-Puerto Rican	11	4 12%		13%	Asian	4	0%	1%
Hispanic-Other	3	7 4%		7%	Multiple Races	3	0%	1%
Unknown		5 1 %		8%	Am. Indian/Native Alaskan	2	0%	1%
1					Unknown	2	0%	5%
Hispanic-Mexican		2 0%		1%	Hawaiian/Other Pacific Islander	1	0%	0%
Hispanic-Cuban				0%	,			
I								
	Unique	e Clients	S	tate Avg	▲ > 10% Over State Avg	> 10%	Under S	tate Avg

1 Long Wharf-Voc Rehab 780270

APT Foundation Inc

Addiction - Employment Services - Employment Services

Connecticut Dept of Mental Health and Addiction Services Program Quality Dashboard

Reporting Period: July 2018 - September 2018 (Data as of Dec 13, 2018)

Program Activity

Measure	Actual	1 Yr Ago	Variance %	
Unique Clients	85	65	31%	•
Admits	42	21	100%	•
Discharges	34	8	325%	•
Service Hours	210	299	-30%	•

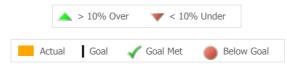
Recovery National Recovery

Clients Receiving Services	Actual % vs Goal %	Actual 50	Actual % 98%	Goal %	State Avg 70%	Actual vs Goa
Service Utilization				- 10	Chaha Aug	
Employed		25	29%	35%	29%	-6%
National Recovery Measures (NOMS)	Actual % vs Goal %	Actual	Actual %	Goal %	State Avg	Actual vs Goa

Data Submission Quality

Data Entry	Actual	State Avg
√ Valid NOMS Data	99%	99%
On-Time Periodic	Actual	State Avg
6 Month Updates	100%	56%

		Jul	Aug	Sep	% Months Submitted	
Admissions	5				100%	
Discharges	6				100%	
Services					100%	
		1 or mo	ore Record	ds Subr	mitted to DMHAS	

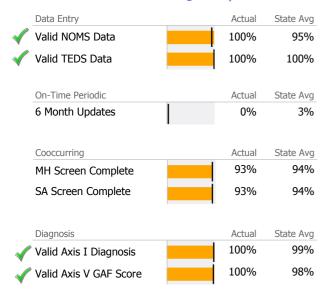


^{*} State Avg based on 7 Active Employment Services Programs

Program Activity

Measure	Actual	1 Yr Ago	Variance %	
Unique Clients	28	19	47%	•
Admits	14	12	17%	•
Discharges	15	5	200%	•
Bed Days	1,045	1,078	-3%	

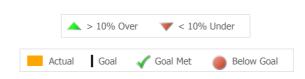
Data Submission Quality



Data Submitted to DMHAS by Month

	J	lul	Aug	Sep	% Months Submitted	
Admissions					100%	
Discharges					100%	
	1 0	r moi	re Record	ls Subr	nitted to DMHAS	



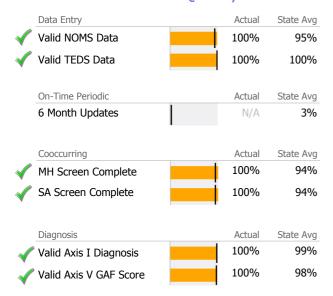


^{*} State Avg based on 40 Active Intermediate/Long Term Res.Tx 3.5 Programs

Program Activity

Measure	Actual	1 Yr Ago	Variance %	
Unique Clients	4	3	33%	•
Admits	3	1	200%	•
Discharges	-	1	-100%	•
Bed Days	275	179	54%	•

Data Submission Quality



Data Submitted to DMHAS by Month Jul Aug Sep Month Months Submitted



		Actual % vs Goal %	6 Actual	Actual %	Goal %	State Avg	Actual vs Goal	
	Treatment Completed Successfully		N/A	N/A	70%	70%	N/A	
		Actual % vs Goal %	6 Actual	Actual %	Goal %	State Avg	Actual vs Goal	
	No Re-admit within 30 Days of Discharge		N/A	N/A	85%	94%	N/A	
		Actual % vs Goal %	6 Actual	Actual %	Goal %	State Avg	Actual vs Goal	
	Follow-up within 30 Days of Discharge		N/A	N/A	90%	61%	N/A	
	Recovery							
	National Recovery Measures (NOMS)	Actual % vs Goal %	Actual	Actual %	Goal %	State Avg	Actual vs Goal	
\checkmark	Abstinence/Reduced Drug Use		4	100%	70%	68%	30%	_
	Improved/Maintained Axis V GAF Score	·	N/A	N/A	95%	68%	-95%	V
	Bed Utilization							
	12 Months Trend	Beds Avg LOS	Turnover	Actual %	Goal %	State Avg	Actual vs Goal	
√	Avg Utilization Rate	3 93 days	0.8	100%	90%	99%	10%	
	< 90% 90-110%	>110%						



^{*} State Avg based on 40 Active Intermediate/Long Term Res.Tx 3.5 Programs

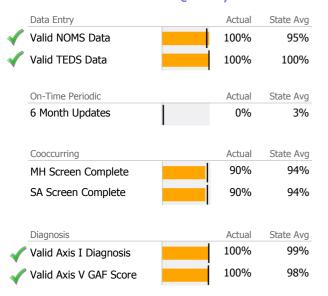
APT Foundation Inc

Program Activity

Measure	Actual	1 Yr Ago	Variance %	
Unique Clients	95	56	70%	•
Admits	48	43	12%	•
Discharges	42	22	91%	•
Bed Days	4,884	2,064	137%	•

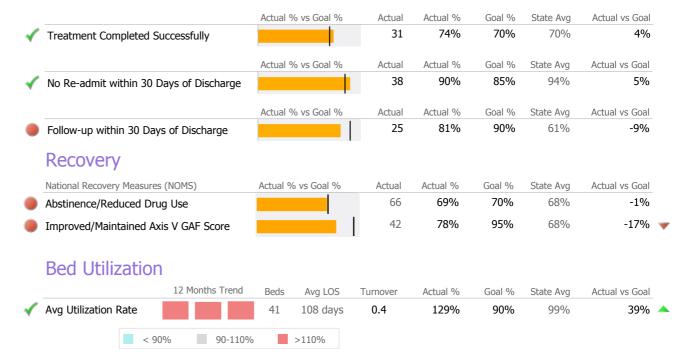
Addiction - Residential Services - Intermediate/Long Term Res.Tx 3.5

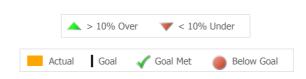
Data Submission Quality



Data Submitted to DMHAS by Month

	Jul	Aug	Sep	% Months Submitted
Admissions				100%
Discharges				100%
	1 or mo	re Recor	ds Sub	mitted to DMHAS





^{*} State Avg based on 40 Active Intermediate/Long Term Res.Tx 3.5 Programs

Addiction - Residential Services - Intermediate/Long Term Res.Tx 3.5

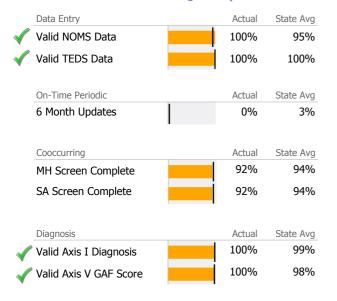
Connecticut Dept of Mental Health and Addiction Services Program Quality Dashboard

Reporting Period: July 2018 - September 2018 (Data as of Dec 13, 2018)

Program Activity

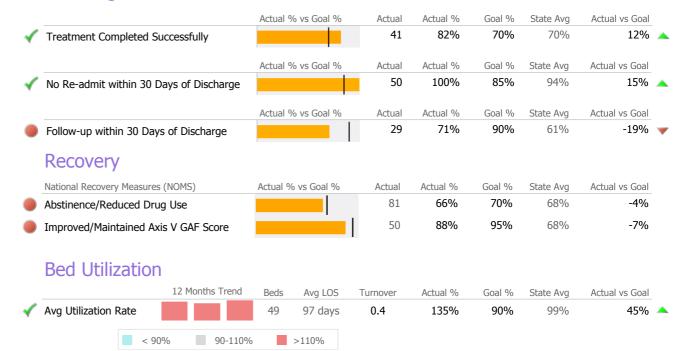
Measure	Actual	1 Yr Ago	Variance %	
Unique Clients	122	77	58%	•
Admits	64	60	7%	
Discharges	50	32	56%	•
Bed Days	6,077	2,510	142%	•

Data Submission Quality



Data Submitted to DMHAS by Month

	Jul	Aug	Sep	% Months Submitted	
Admissions				100%	
Discharges				100%	
1 or more Records Submitted to DMHAS					





^{*} State Avg based on 40 Active Intermediate/Long Term Res.Tx 3.5 Programs

Apt Urban Init 916294

APT Foundation Inc

Mental Health - Case Management - Outreach & Engagement

Connecticut Dept of Mental Health and Addiction Services Program Quality Dashboard

Reporting Period: July 2018 - September 2018 (Data as of Dec 13, 2018)

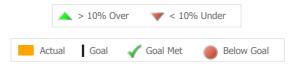
Program Activity

Measure	Actual	1 Yr Ago	Variance %
Unique Clients	1	1	0%
Admits	-	-	
Discharges	1	-	
Service Hours	-	-	

Service Engagement

Homeless Outreach	Actual % vs Goal %	Actual	Actual %	Goal %	State Avg	Actual vs Goal
at least 1 Service within 180 days		0	0%	50%	93%	-50%

Admissions Discharges		Jui Aug	3ep % MOHU	is Submitted
Discharges	dmissions			0%
	Discharges			33%
Services	ervices			0%
1 or more Records Submitted to DMHAS		1 or more Reco	ords Submitted to D	MHAS



^{*} State Avg based on 39 Active Outreach & Engagement Programs

APT Work Services Program 271

APT Foundation Inc

Mental Health - Employment Services - Employment Services

Connecticut Dept of Mental Health and Addiction Services Program Quality Dashboard

Reporting Period: July 2018 - September 2018 (Data as of Dec 13, 2018)

Program Activity

Measure	Actual	1 Yr Ago	Variance %	
Unique Clients	14	13	8%	
Admits	4	3	33%	•
Discharges	4	2	100%	•
Service Hours	51	65	-22%	•

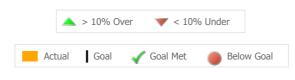
Recovery

1	Clients Receiving Services		10	100%	90%	93%	10%	
		Actual % vs Goal %	Actual	Actual %	Goal %	State Avg	Actual vs Goal	
	Service Utilization							
1	Employed		7	50%	35%	44%	15%	4
	National Recovery Measures (NOMS)	Actual % vs Goal %	Actual	Actual %	Goal %	State Avg	Actual vs Goal	

Data Submission Quality

Data Entry	Actual	State Avg
√ Valid NOMS Data	100%	96%
On-Time Periodic	Actual	State Avg
6 Month Updates	100%	91%

	Jul Aug	Sep % Months Submitted	J110			
Admissions		67%				
Discharges		100%				
Services		100%				
1 or more Records Submitted to DMHAS						



^{*} State Avg based on 41 Active Employment Services Programs

Central Medical Unit

APT Foundation Inc

Mental Health - Other - Integrated Primary Care

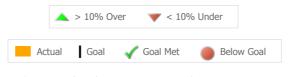
Connecticut Dept of Mental Health and Addiction Services Program Quality Dashboard

Reporting Period: July 2018 - September 2018 (Data as of Dec 13, 2018)

Program Activity

Measure	Actual	1 Yr Ago	Variance %
Unique Clients	0		
Admits	-	-	
Discharges	-	-	
Service Hours	-	-	

	Jul	Aug	Sep	% Months Submitted
Admissions				0%
Discharges				0%
	1 or	more Rec	ords Subi	mitted to DMHAS



^{*} State Avg based on 0 Active Integrated Primary Care Programs

APT Foundation Inc

Reporting Period: July 2018 - September 2018 (Data as of Dec 13, 2018)

Program Activity

Measure	Actual	1 Yr Ago	Variance %	
Unique Clients	611	662	-8%	
Admits	109	118	-8%	
Discharges	159	117	36%	•
Service Hours	1.323	1.348	-2%	

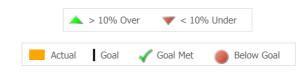
Data Submission Quality

Data Entry	Actual	State Avg
√ Valid NOMS Data	99%	94%
✓ Valid TEDS Data	94%	90%
On-Time Periodic	Actual	State Avg
6 Month Updates	64%	19%
Cooccurring	Actual	State Avg
MH Screen Complete	95%	96%
SA Screen Complete	95%	100%
Diagnosis	Actual	State Avg
✓ Valid Axis I Diagnosis	100%	99%
✓ Valid Axis V GAF Score	100%	96%

Data Submitted to DMHAS by Month

Data	- Cui	Jul	Aug	Sep	% Months Submitted	
Admissions					100%	
Discharges					100%	
Services					100%	
	1	or mo	re Record	s Sub	mitted to DMHAS	

		Actual % vs Goal %	Actual	Actual %	Goal %	State Avg	Actual vs Goal	
	Treatment Completed Successfully		63	40%	50%	53%	-10%	_
	Recovery							
	National Recovery Measures (NOMS)	Actual % vs Goal %	Actual	Actual %	Goal %	State Avg	Actual vs Goal	
\checkmark	Not Arrested		616	99%	75%	80%	24%	_
√	Abstinence/Reduced Drug Use		444	71%	55%	46%	16%	_
	Stable Living Situation		588	94%	95%	77%	-1%	
	Employed		286	46%	50%	39%	-4%	
	Self Help		237	38%	60%	28%	-22%	_
	Improved/Maintained Axis V GAF Score		160	31%	75%	37%	-44%	•
	Service Utilization							
		Actual % vs Goal %	Actual	Actual %	Goal %	State Avg	Actual vs Goal	
	Clients Receiving Services		390	84%	90%	48%	-6%	
	Service Engagement							
	Outpatient	Actual % vs Goal %	Actual	Actual %	Goal %	State Avg	Actual vs Goal	
	2 or more Services within 30 days		38	35%	75%	64%	-40%	V



^{*} State Avg based on 113 Active Standard Outpatient Programs

SHP Work Svs New Haven

APT Foundation Inc

Mental Health - Employment Services - Employment Services

Connecticut Dept of Mental Health and Addiction Services Program Quality Dashboard

Reporting Period: July 2018 - September 2018 (Data as of Dec 13, 2018)

Program Activity

Measure	Actual	1 Yr Ago	Variance %	
Unique Clients	13	9	44%	•
Admits	4	2	100%	•
Discharges	7	2	250%	•
Service Hours	77	50	55%	•

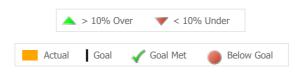
Recovery

	National Recovery Measures (NOMS)	Actual % vs Goal %	Actual	Actual %	Goal %	State Avg	Actual vs Goal	
√	Employed		8	62%	35%	44%	27%	^
	Service Utilization							
		Actual % vs Goal %	Actual	Actual %	Goal %	State Avg	Actual vs Goal	
√	Clients Receiving Services		6	100%	90%	93%	10%	

Data Submission Quality

Data Entry	Actual	State Avg
Valid NOMS Data	100%	96%
On-Time Periodic	Actual	State Avg
6 Month Updates	100%	91%

	Jul	Aug	Sep	% Months Submitted
Admissions				100%
Discharges				100%
Services				100%
	1 or mo	re Recor	ds Subr	nitted to DMHAS



^{*} State Avg based on 41 Active Employment Services Programs