#### **Yale-New Haven Hospital**

New Haven, CT

Connecticut Dept of Mental Health and Addiction Services Provider Quality Dashboard

Reporting Period: July 2017 - March 2018 (Data as of Jun 13, 2018)

# **Provider Activity**





### Clients by Level of Care

Program Type	Level of Care Type	Level of Care Type				
Mental Health	l					
	Outpatient		181	59.2%		
	Crisis Services		125	40.8%		

### Consumer Satisfaction Survey (Based on 128 FY17 Surveys)



### Client Demographics

Age		#	%	State Avg	Gender		#	%	Stat	e Avg
18-25		22	7%	13%	Female	<b> </b>	165	54%	_	40%
26-34		45	15%	24%	Male		139	46%	•	60%
35-44		59	19%	20%	Transgender					0%
45-54	•	91	30%	21%						
55-64	ļ.	74	24%	17%						
65+		14	5%	5%	Race		#	%	Stat	e Avg
					White/Caucasian		156	51%	•	64%
<b>Ethnicity</b>		#	%	State Avg	Black/African American		117	38%	•	16%
Non-Hispanic		254	83%	73%	Other		12	4%		13%
Hisp-Puerto Rican		35	11%	12%	Unknown		10	3%		4%
Unknown		10	3%	7%	Am. Indian/Native Alaskan		3	1%		1%
Hispanic-Other		6	2%	7%	Asian		3	1%		1%
		0	2.70		Multiple Races		3	1%		1%
Hispanic-Cuban				0%	Hawaiian/Other Pacific Islander		1	0%		0%
Hispanic-Mexican				1%						
,										
		Unique C	lients	State Avg	> 10% Over State Avg	<b>V</b> :	> 10% U	nder St	tate A	/g

#### **Respite Bed Program**

Yale-New Haven Hospital

Mental Health - Crisis Services - Respite Bed

Connecticut Dept of Mental Health and Addiction Services Program Quality Dashboard

Reporting Period: July 2017 - March 2018 (Data as of Jun 13, 2018)

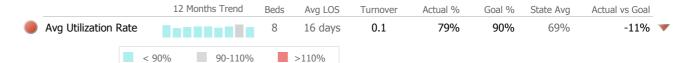
## **Program Activity**

Measure	Actual	1 Yr Ago	Variance %	
Unique Clients	125	159	-21%	•
Admits	136	164	-17%	•
Discharges	138	164	-16%	•
Bed Days	1,727	1,840	-6%	

## **Discharge Outcomes**

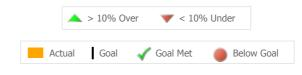


#### **Bed Utilization**



Data Submitted to DMHAS by Month

	Jul	Aug	Sep	Oct	Nov	Dec	Jan	Feb	Mar	% Months Submitted
Admissions										100%
Discharges										100%
	1 or mo	ore Recor	ds Subn	nitted to	DMHAS					



<sup>\*</sup> State Avg based on 10 Active Respite Bed Programs

#### **YNHH - Continuing Care Clinic - OP**

Yale-New Haven Hospital

Mental Health - Outpatient - Standard Outpatient

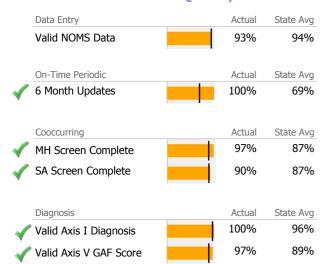
### Connecticut Dept of Mental Health and Addiction Services Program Quality Dashboard

Reporting Period: July 2017 - March 2018 (Data as of Jun 13, 2018)

## **Program Activity**

Measure	Actual	1 Yr Ago	Variance %	
Unique Clients	181	189	-4%	
Admits	29	62	-53%	•
Discharges	33	37	-11%	•
Service Hours	753	1,223	-38%	•

## **Data Submission Quality**

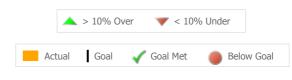


#### **Discharge Outcomes**



Data Submitted to DMHAS by Month





<sup>\*</sup> State Avg based on 93 Active Standard Outpatient Programs