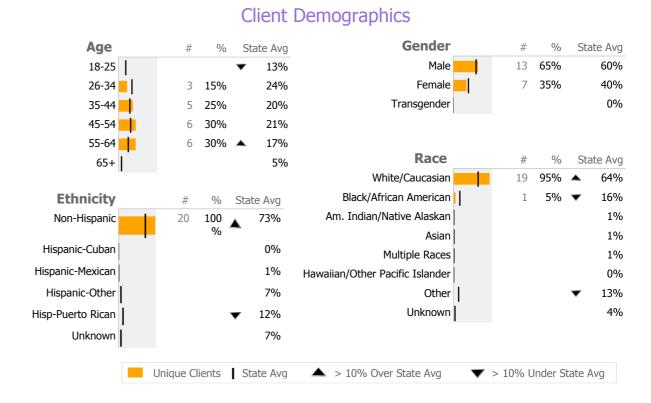
### **Windham Regional Community Council**

Willimantic, CT

Connecticut Dept of Mental Health and Addiction Services Provider Quality Dashboard

Reporting Period: July 2017 - March 2018 (Data as of Jun 13, 2018)

#### **Provider Activity** Actual 1 Yr Ago Variance % Monthly Trend Measure **Unique Clients** 20 20 0% -60% ▼ 2 Admits 5 Discharges 2 0% 2 Service Hours 288 40% 🔺 205 > 10% Over 1 Yr Ago > 10% Under 1Yr Ago Clients by Level of Care Program Type Level of Care Type % **Mental Health** Case Management 20 100.0%



Survey Data Not Available

### **BOS 193 Units Willimantic**

Windham Regional Community Council

Mental Health - Case Management - Supportive Housing - Scattered Site

Connecticut Dept of Mental Health and Addiction Services
Program Quality Dashboard

Goal %

State Avg

Actual vs Goal

Reporting Period: July 2017 - March 2018 (Data as of Jun 13, 2018)

Actual %

# **Program Activity**

Measure	Actual	1 Yr Ago	Variance %	
Unique Clients	20	20	0%	
Admits	2	5	-60%	•
Discharges	2	2	0%	
Service Hours	288	205	40%	•

## Recovery

National Recovery Measures (NOMS)

Stable Living Situation		11	55%	85%	86%	-30%
Service Utilization						
	Actual % vs Goal %	Actual	Actual %	Goal %	State Avg	Actual vs Goal
✓ Clients Receiving Services		17	94%	90%	96%	4%

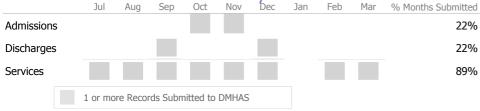
Actual

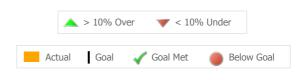
Actual % vs Goal %

## **Data Submission Quality**

Data Entry	Actu	ual State Avg
✓ Valid NOMS Data	100	% 98%
On-Time Periodic	Actu	ıal State Avg
6 Month Updates	75	% 85%

Data Submitted to DMHAS by Month





<sup>\*</sup> State Avg based on 74 Active Supportive Housing – Scattered Site Programs