Supportive Environmental Living Facility Inc-SELF

Waterbury, CT

Connecticut Dept of Mental Health and Addiction Services Provider Quality Dashboard

Reporting Period: July 2017 - March 2018 (Data as of Jun 13, 2018)

Provider Activity





Clients by Level of Care

Program Type	Level of Care Type		#	%
Mental Health				
	Residential Services		54	100.0%

Consumer Satisfaction Survey (Based on 41 FY17 Surveys)



Client Demographics

Age	#	%	St	tate Avg	Gender	#	%	State Avg
18-25			•	13%	Male	35	65%	60%
26-34	4	7%	\blacksquare	24%	Female	19	35%	40%
35-44	13	24%		20%	Transgender			0%
45-54	13	24%		21%				
55-64	19	35%	_	17%				
65+	5	9%		5%	Race	#	%	State Avg
					White/Caucasian	34	63%	64%
Ethnicity	#	%	Sta	te Avg	Black/African American	18	33%	1 6%
Non-Hispanic	50	93%	_	73%	Other	2	4%	13%
Hispanic-Other	2	4%		7%	Am. Indian/Native Alaskan			1%
Hisp-Puerto Rican	1	2%		12%	Asian			1%
Unknown	1	2%		7%	Multiple Races			1%
•	1	2 /0			Hawaiian/Other Pacific Islander			0%
Hispanic-Cuban				0%	Unknown			4%
Hispanic-Mexican				1%				
,								
Unique Clients								

19 Fourth St.ResSup 518-260

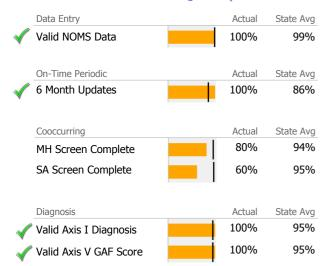
Supportive Environmental Living Facility Inc-SELF Mental Health - Residential Services - Residential Support Connecticut Dept of Mental Health and Addiction Services Program Quality Dashboard

Reporting Period: July 2017 - March 2018 (Data as of Jun 13, 2018)

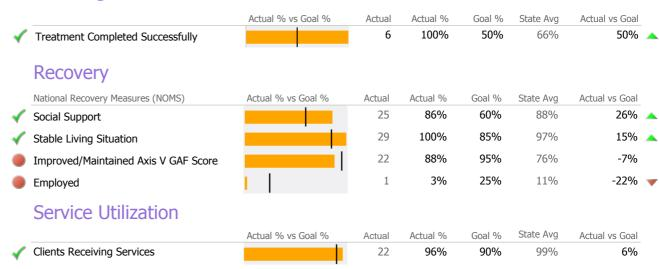
Program Activity

Measure	Actual	1 Yr Ago	Variance %	
Unique Clients	28	25	12%	•
Admits	5	1	400%	•
Discharges	6	1	500%	•
Service Hours	1,010	1,886	-46%	•

Data Submission Quality

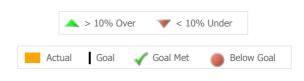


Discharge Outcomes



Data Submitted to DMHAS by Month





^{*} State Avg based on 39 Active Residential Support Programs

19 Fourth St.SupRes 518-251

Supportive Environmental Living Facility Inc-SELF

Mental Health - Residential Services - Supervised Apartments

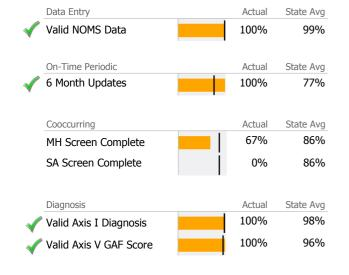
Connecticut Dept of Mental Health and Addiction Services Program Quality Dashboard

Reporting Period: July 2017 - March 2018 (Data as of Jun 13, 2018)

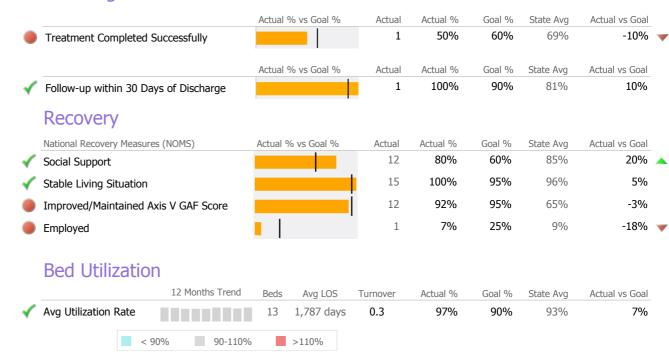
Program Activity

Measure	Actual	1 Yr Ago	Variance %	
Unique Clients	15	16	-6%	
Admits	3	3	0%	
Discharges	2	3	-33%	•
Bed Days	3,445	3,309	4%	

Data Submission Quality



Discharge Outcomes



Data Submitted to DMHAS by Month





^{*} State Avg based on 62 Active Supervised Apartments Programs

47 PierpontStGeriSupRes518-252

Supportive Environmental Living Facility Inc-SELF

Mental Health - Residential Services - Supervised Apartments

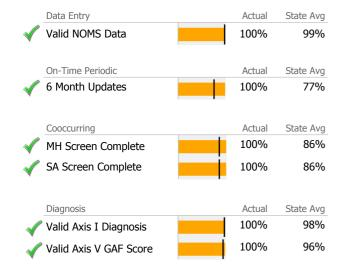
Connecticut Dept of Mental Health and Addiction Services Program Quality Dashboard

Reporting Period: July 2017 - March 2018 (Data as of Jun 13, 2018)

Program Activity

Measure	Actual	1 Yr Ago	Variance %
Unique Clients	13	13	0%
Admits	1	1	0%
Discharges	1	1	0%
Bed Days	3,267	3,288	-1%

Data Submission Quality

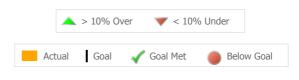


Discharge Outcomes



Data Submitted to DMHAS by Month





^{*} State Avg based on 62 Active Supervised Apartments Programs