### **Positive DirectionsThe Center for Prev and Recov**

Westport, CT

Connecticut Dept of Mental Health and Addiction Services Provider Quality Dashboard

Reporting Period: July 2017 - March 2018 (Data as of Jun 13, 2018)

#### **Provider Activity** Client Demographics 1 Yr Ago Variance % Monthly Trend Measure Actual Gender Age # State Avg State Avg **Unique Clients** 10 5 100% 18-25 7 70% 60% 1 10% 13% Male 7 75% 🔺 Admits 4 Female 3 30% 40% 26-34 10% ▼ 24% Discharges 2 1 100% Transgender 0% 35-44 10% 20% 45-54 3 30% 21% Service Hours 41 9 55-64 40% 17% Race % State Avg 65+ 5% White/Caucasian 9 90% 64% > 10% Over 1 Yr Ago > 10% Under 1Yr Ago **Ethnicity** Other | 1 10% 13% State Avg Am. Indian/Native Alaskan 1% Non-Hispanic 9 90% 73% Clients by Level of Care Asian 1% Hisp-Puerto Rican 1 10% 12% Program Type Level of Care Type % Black/African American 16% Hispanic-Cuban 0% Addiction Multiple Races 1% Hispanic-Mexican 1% Outpatient 10 100.0% Hawaiian/Other Pacific Islander 0% 7% Hispanic-Other Unknown 4% Unknown 7%

Unique Clients State Avg

Survey Data Not Available

▲ > 10% Over State Avg

▼ > 10% Under State Avg

#### 420 Post Road SA OP 790200

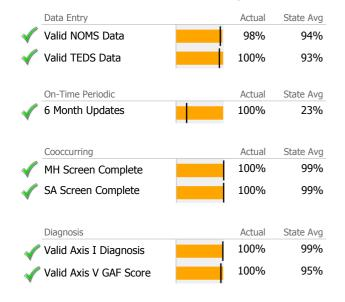
Positive DirectionsThe Center for Prev and Recov Addiction - Outpatient - Standard Outpatient Connecticut Dept of Mental Health and Addiction Services Program Quality Dashboard

Reporting Period: July 2017 - March 2018 (Data as of Jun 13, 2018)

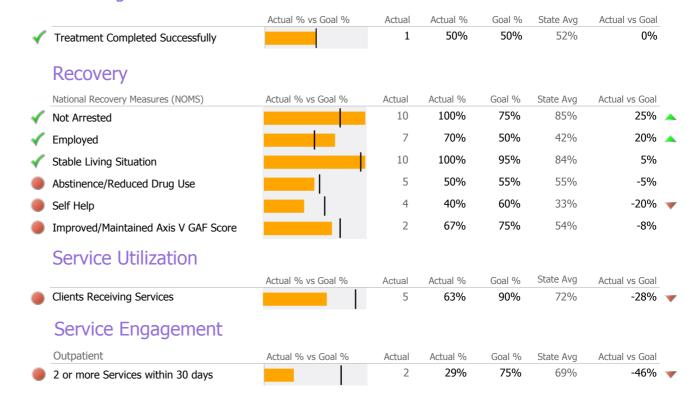
# **Program Activity**

Measure	Actual	1 Yr Ago	Variance %	
Unique Clients	10	5	100%	•
Admits	7	4	75%	•
Discharges	2	1	100%	•
Service Hours	41	9		

# **Data Submission Quality**

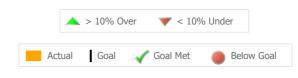


## **Discharge Outcomes**



## Data Submitted to DMHAS by Month





<sup>\*</sup> State Avg based on 113 Active Standard Outpatient Programs