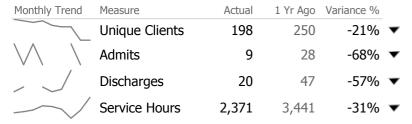
Reporting Period: July 2017 - March 2018 (Data as of Jun 13, 2018)

Provider Activity





Clients by Level of Care

Program Type Level of Care Type			#	%
Mental Health				
	Other		76	37.8%
	Housing Services		74	36.8%
	Case Management		32	15.9%
	Residential Services		19	9.5%

Consumer Satisfaction Survey (Based on 40 FY17 Surveys)



Client Demographics

Age	#	9/0	State A	Gender Gender		# (% State Avg
18-25	70	35%	13	% Male	10	0 51	% 60%
26-34	20	10%	▼ 24	% Female	9	7 49	% 40%
35-44	26	13%	20	% Transgender			0%
45-54	38	19%	21	%			
55-64	31	16%	17'	%			
65+	13	7%	5	% Race		# (% State Avg
				Black/African American	į	5 489	% ▲ 16%
Ethnicity	#	%	State Avg	White/Caucasian	į	9 30	% ▼ 64%
Non-Hispanic	133	67%	73%	Other	1 3	35 18 9	% 13%
Hisp-Puerto Rican	50	25%	12 %	Unknown		6 3	% 4%
Hispanic-Other	9	5%	7%	Asian		2 19	% 1%
Unknown	6	3%	7%	Am. Indian/Native Alaskan		1 19	% 1%
•		370		Multiple Races			1%
Hispanic-Cuban			0%	Hawaiian/Other Pacific Islander			0%
Hispanic-Mexican			1%	· ·			
	Unique	Clients	State Av	g 🔺 > 10% Over State Avg	> 10%	6 Unde	r State Avg

Housing Coordination 616266

My Sisters' Place

Mental Health - Housing Services - Housing Coordination

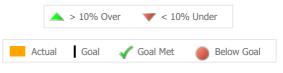
Connecticut Dept of Mental Health and Addiction Services Program Quality Dashboard

Reporting Period: July 2017 - March 2018 (Data as of Jun 13, 2018)

Program Activity

Measure	Actual	1 Yr Ago	Variance %
Unique Clients	74	74	0%
Admits	-	-	
Discharges	-	-	

	Jul	Aug	Sep	Oct	Nov	Dec	Jan	Feb	Mar	% Months Submitted
Admissions										0%
Discharges										0%
	1 or mo	ore Record	ds Subr	nitted to	DMHAS					



^{*} State Avg based on 6 Active Housing Coordination Programs

Mary Seymour Place 616290

My Sisters' Place

Mental Health - Case Management - Supportive Housing - Development

Connecticut Dept of Mental Health and Addiction Services
Program Quality Dashboard

Reporting Period: July 2017 - March 2018 (Data as of Jun 13, 2018)

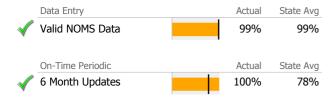
Program Activity

Measure	Actual	1 Yr Ago	Variance %	
Unique Clients	18	18	0%	
Admits	2	1	100% 🔺	
Discharges	1	3	-67% ▼	
Service Hours	919	1,239	-26% 🔻	

Recovery



Data Submission Quality







^{*} State Avg based on 52 Active Supportive Housing – Development Programs

Residential Support 616260

My Sisters' Place

Mental Health - Residential Services - Residential Support

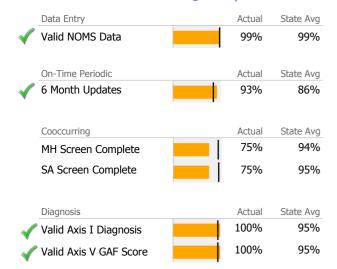
Connecticut Dept of Mental Health and Addiction Services Program Quality Dashboard

Reporting Period: July 2017 - March 2018 (Data as of Jun 13, 2018)

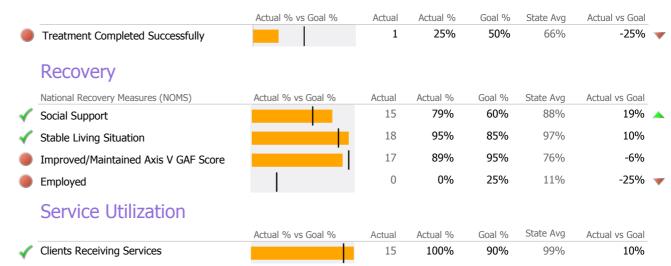
Program Activity

Measure	Actual	1 Yr Ago	Variance %
Unique Clients	19	19	0%
Admits	4	-	
Discharges	4	4	0%
Service Hours	1.141	1,620	-30% 🔻

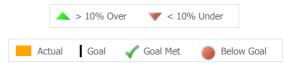
Data Submission Quality



Discharge Outcomes







^{*} State Avg based on 39 Active Residential Support Programs

Shelter Project Outreach616294

My Sisters' Place

Mental Health - Case Management - Outreach & Engagement

Connecticut Dept of Mental Health and Addiction Services Program Quality Dashboard

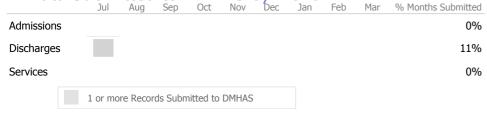
Reporting Period: July 2017 - March 2018 (Data as of Jun 13, 2018)

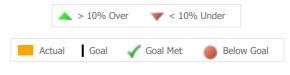
Program Activity

Measure	Actual	1 Yr Ago	Variance %	
Unique Clients	1	46	-98%	\blacksquare
Admits	-	18	-100%	•
Discharges	1	39	-97%	•
Service Hours	-	246	-100%	•

Service Engagement

Homeless Outreach	Actual % vs Goal %	Actual	Actual %	Goal %	State Avg	Actual vs Goal
at least 1 Service within 180 days		0	0%	50%	94%	-50%





^{*} State Avg based on 39 Active Outreach & Engagement Programs

Sue Ann Shay Place

My Sisters' Place

Mental Health - Case Management - Supportive Housing - Development

Connecticut Dept of Mental Health and Addiction Services Program Quality Dashboard

Goal %

State Avg

Actual vs Goal

Reporting Period: July 2017 - March 2018 (Data as of Jun 13, 2018)

Actual %

Actual

Program Activity

Measure	Actual	1 Yr Ago	Variance %	
Unique Clients	13	12	8%	
Admits	3	-		
Discharges	4	1	300% 🔺	
Service Hours	311	335	-7%	

Recovery

National Recovery Measures (NOMS)

\checkmark	Stable Living Situation		11	85%	85%	91%	0%
	Service Utilization						
		Actual % vs Goal %	Actual	Actual %	Goal %	State Avg	Actual vs Goal
1	Clients Receiving Services		9	100%	90%	93%	10%

Actual % vs Goal %

Data Submission Quality

Data Entry	А	Actual	State Avg
Valid NOMS Data		96%	99%
On-Time Periodic	Д	Actual	State Avg
√ 6 Month Updates	10	00%	78%







^{*} State Avg based on 52 Active Supportive Housing - Development Programs

YAS Fiduciary

My Sisters' Place

Mental Health - Other - Fiduciary

Connecticut Dept of Mental Health and Addiction Services Program Quality Dashboard

Reporting Period: July 2017 - March 2018 (Data as of Jun 13, 2018)

Program Activity

Measure	Actual	1 Yr Ago	Variance %	
Unique Clients	76	83	-8%	
Admits	-	9	-100%	•
Discharges	10	-		
Service Hours	-	-		

