#### **Kuhn Employment Opportunities Inc.**

Meriden, CT

Connecticut Dept of Mental Health and Addiction Services Provider Quality Dashboard

Reporting Period: July 2017 - March 2018 (Data as of Jun 13, 2018)

# **Provider Activity**





### Clients by Level of Care

Program Type	Level of Care Type	#			
<b>Mental Health</b>					
	Employment Services		133	100.0%	

#### Consumer Satisfaction Survey (Based on 33 FY17 Surveys)



### Client Demographics

Age		#	%	S	tate Avg	Gender		#	%	State Avg
18-25		4	3%		13%	Male		68	51%	60%
26-34		24	18%	)	24%	Female	•	65	49%	40%
35-44		33	25%	)	20%	Transgender				0%
45-54		33	25%	)	21%					
55-64	•	33	25%	)	17%					
65+		5	4%	)	5%	Race		#	%	State Avg
						White/Caucasian		104	78%	<b>64</b> %
<b>Ethnicity</b>		#	%	Sta	ite Avg	Black/African American 📘		22	17%	16%
Non-Hispanic		123	92%	_	73%	Other		4	3%	13%
Unknown		4	3%		7%	Asian		2	2%	1%
Hispanic-Other		3	2%		7%	Unknown		1	1%	4%
Hisp-Puerto Rican	l	3	2%		12%	Am. Indian/Native Alaskan				1%
	l		270			Multiple Races				1%
Hispanic-Cuban					0%	Hawaiian/Other Pacific Islander				0%
Hispanic-Mexican					1%					
		Unique C	lients	St	tate Avg	▲ > 10% Over State Avg	•	> 10% U	nder S	tate Avg

#### **Supported Employment 370270**

Kuhn Employment Opportunities Inc.

Mental Health - Employment Services - Employment Services

Connecticut Dept of Mental Health and Addiction Services Program Quality Dashboard

Reporting Period: July 2017 - March 2018 (Data as of Jun 13, 2018)

# **Program Activity**

Measure	Actual	1 Yr Ago	Variance %	
Unique Clients	121	157	<b>-23%</b> ▼	
Admits	32	52	-38% 🔻	
Discharges	30	73	-59% 🔻	
Service Hours	1,431	1,862	<b>-23%</b> ▼	

### Recovery

	National Recovery Measures (NOMS)	Actual % vs Goal %	Actual	Actual %	Goal %	State Avg	Actual vs Goal
1	Employed		43	36%	35%	43%	1%
	Service Utilization						
		Actual % vs Goal %	Actual	Actual %	Goal %	State Avg	Actual vs Goal
	Clients Receiving Services		84	92%	90%	96%	2%

## **Data Submission Quality**

Data Entry	Actual	State Avg
√ Valid NOMS Data	100%	97%
On-Time Periodic	Actual	State Avg
6 Month Updates	100%	91%

Data Submitted to DMHAS by Month

		Jul	Aug	Sep	Oct	Nov	Dec	Jan	Feb	Mar	% Months Submitted
Admissions											100%
Discharges											100%
Services											100%
	1 or more Records Submitted to DMHAS										



<sup>\*</sup> State Avg based on 41 Active Employment Services Programs

#### **Voc Mentor Program 307-272**

Kuhn Employment Opportunities Inc.

Mental Health - Employment Services - Employment Services

Connecticut Dept of Mental Health and Addiction Services Program Quality Dashboard

90%

96%

10%

Reporting Period: July 2017 - March 2018 (Data as of Jun 13, 2018)

# **Program Activity**

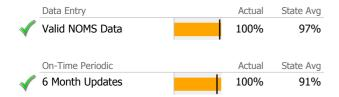
Measure	Actual	1 Yr Ago	Variance %	
Unique Clients	13	12	8%	
Admits	2	3	-33%	•
Discharges	1	-		
Service Hours	155	169	-9%	

## Recovery


Clients Receiving Services

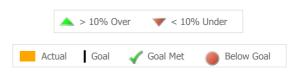


#### **Data Submission Quality**



Data Submitted to DMHAS by Month





<sup>\*</sup> State Avg based on 41 Active Employment Services Programs

12

100%