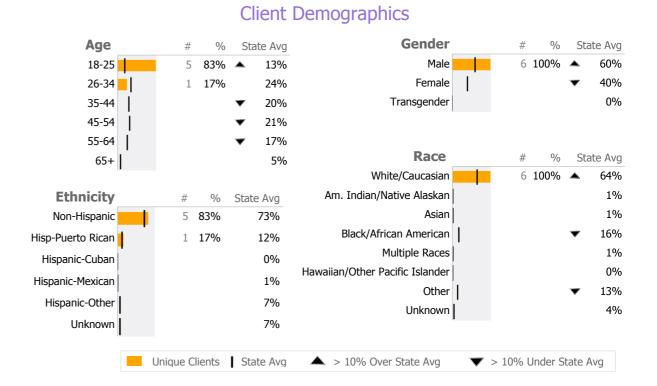
FOCUS Center for Autism Inc

Unknown, NA

Connecticut Dept of Mental Health and Addiction Services Provider Quality Dashboard

Reporting Period: July 2017 - March 2018 (Data as of Jun 13, 2018)

Provider Activity Monthly Trend 1 Yr Ago Variance % Measure Actual **Unique Clients** 6 **-14%** ▼ **-100%** ▼ Admits Discharges -100% ▼ Service Hours Bed Days 5% 1,644 1,560 > 10% Under 1Yr Ago > 10% Over 1 Yr Ago Clients by Level of Care Program Type Level of Care Type % **Mental Health** 6 **Residential Services** 100.0%



Survey Data Not Available

YAS Group Residence 712241

FOCUS Center for Autism Inc

Mental Health - Residential Services - Supervised Apartments

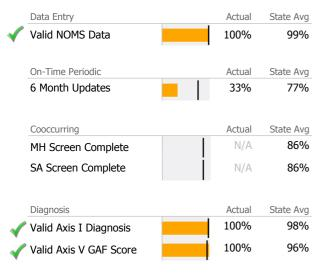
Connecticut Dept of Mental Health and Addiction Services Program Quality Dashboard

Reporting Period: July 2017 - March 2018 (Data as of Jun 13, 2018)

Program Activity

Measure	Actual	1 Yr Ago	Variance %	
Unique Clients	6	7	-14%	•
Admits	-	1	-100%	•
Discharges	-	1	-100%	•
Bed Days	1,644	1,560	5%	

Data Submission Quality



Discharge Outcomes

		Actual % vs Goal %	Actual	Actual %	Goal %	State Avg	Actual vs Goal
	Treatment Completed Successfully		N/A	N/A	60%	69%	N/A
		Actual % vs Goal %	Actual	Actual %	Goal %	State Avg	Actual vs Goal
	Follow-up within 30 Days of Discharge		N/A	N/A	90%	81%	N/A
	Recovery						
	National Recovery Measures (NOMS)	Actual % vs Goal %	Actual	Actual %	Goal %	State Avg	Actual vs Goal
	Social Support		5	83%	60%	85%	23%
√	Stable Living Situation		6	100%	95%	96%	5%
	Improved/Maintained Axis V GAF Score		5	83%	95%	65%	-12%
	Employed		0	0%	25%	9%	-25%
	Bed Utilization						
	12 Months Trend	Beds Avg LOS	Turnover	Actual %	Goal %	State Avg	Actual vs Goal
√	Avg Utilization Rate	6 1,441 days	0.3	100%	90%	93%	10%
	< 90% 90-110%	>110%					

Data Submitted to DMHAS by Month

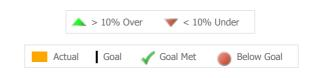
Admissions

Jul Aug Sep Oct Nov Dec Jan Feb Mar % Months Submitted

O%

Oischarges

1 or more Records Submitted to DMHAS



^{*} State Avg based on 62 Active Supervised Apartments Programs