#### **Day Kimball Hospital**

Putnam, CT

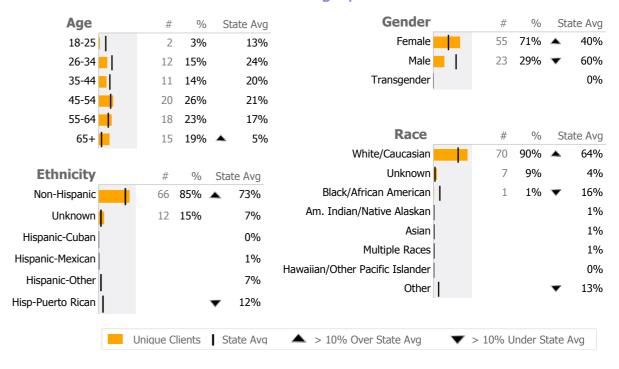
Connecticut Dept of Mental Health and Addiction Services
Provider Quality Dashboard

Reporting Period: July 2017 - March 2018 (Data as of Jun 13, 2018)

#### **Provider Activity** Monthly Trend Measure Actual 1 Yr Ago Variance % **Unique Clients** 78 78 0% **-100%** ▼ Admits 2 Discharges 78 Service Hours 51 302 -83% ▼ > 10% Over 1 Yr Ago > 10% Under 1Yr Ago Clients by Level of Care Program Type Level of Care Type % **Mental Health** Case Management 78 100.0%



## **Client Demographics**



#### **Clinical Case Management**

Day Kimball Hospital

Mental Health - Case Management - Standard Case Management

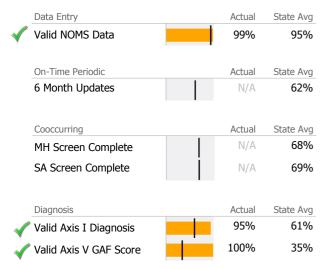
Connecticut Dept of Mental Health and Addiction Services Program Quality Dashboard

Reporting Period: July 2017 - March 2018 (Data as of Jun 13, 2018)

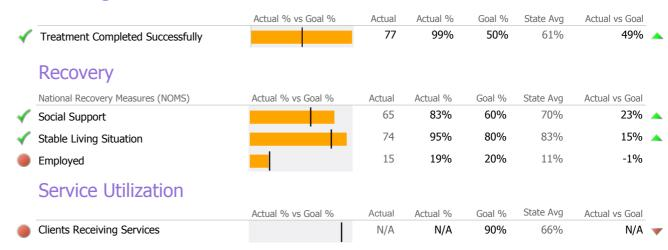
# **Program Activity**

Measure	Actual	1 Yr Ago	Variance %	
Unique Clients	78	78	0%	
Admits	-	2	-100%	•
Discharges	78	-		
Service Hours	51	302	-83%	•

# **Data Submission Quality**



## **Discharge Outcomes**



### Data Submitted to DMHAS by Month

	Jul	Aug	Sep	Oct	Nov	Dec	Jan	Feb	Mar	% Months Submitted
Admissions										0%
Discharges										22%
Services										22%
	1 or mo	ore Recoi	ds Subn	nitted to	DMHAS					



<sup>\*</sup> State Avg based on 30 Active Standard Case Management Programs