Common Ground Community

Unknown, NA

Mental Health

Connecticut Dept of Mental Health and Addiction Services Provider Quality Dashboard

Reporting Period: July 2017 - March 2018 (Data as of Jun 13, 2018)

Provider Activity Monthly Trend Measure Actual 1 Yr Ago Variance % **Unique Clients** 12 9 33% 🔺 Admits 2 Discharges 12 Service Hours 121 189 -36% ▼ > 10% Over 1 Yr Ago > 10% Under 1Yr Ago Clients by Level of Care Program Type Level of Care Type %

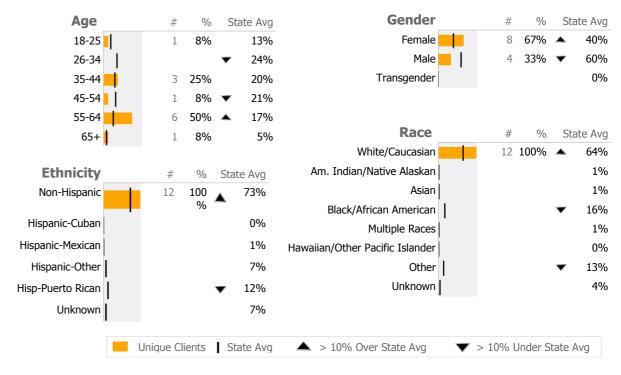
Case Management

12

100.0%



Client Demographics



Cedarwoods 424-260

Common Ground Community

Mental Health - Case Management - Supportive Housing - Development

Connecticut Dept of Mental Health and Addiction Services Program Quality Dashboard

Reporting Period: July 2017 - March 2018 (Data as of Jun 13, 2018)

Program Activity

Measure	Actual	1 Yr Ago	Variance %	
Unique Clients	12	9	33% 🔺	
Admits	2	-		
Discharges	12	-		
Service Hours	121	189	-36% ▼	

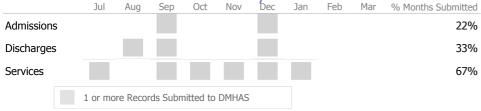
Recovery

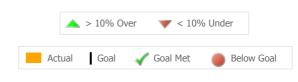
	Clients Receiving Services		N/A	N/A	90%	93%	N/A	
		Actual % vs Goal %	Actual	Actual %	Goal %	State Avg	Actual vs Goal	
	Service Utilization							
√	Stable Living Situation		12	100%	85%	91%	15%	_
	National Recovery Measures (NOMS)	Actual % vs Goal %	Actual	Actual %	Goal %	State Avg	Actual vs Goal	

Data Submission Quality

Data Entry	Actual	State Avg
Valid NOMS Data	95%	99%
On-Time Periodic	Actual	State Avg
6 Month Updates	N/A	78%

Data Submitted to DMHAS by Month





^{*} State Avg based on 52 Active Supportive Housing – Development Programs