Alliance For Living

New London, CT

Connecticut Dept of Mental Health and Addiction Services Provider Quality Dashboard

Reporting Period: July 2017 - March 2018 (Data as of Jun 13, 2018)

Provider Activity

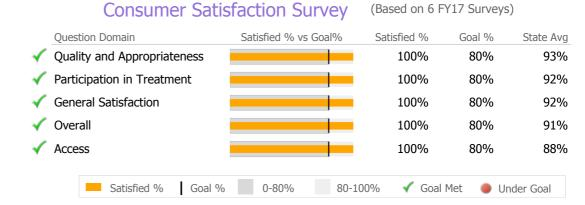
Monthly Trend	Measure	Actual	1 Yr Ago	Variance %	
	Unique Clients	10	8	25%	•
	Admits	2	1	100%	•
	Discharges		1	-100%	•
1	Service Hours	249	86	191%	•



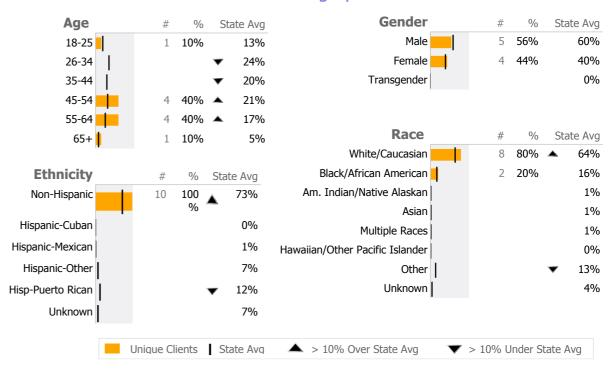
10

100.0%

Case Management



Client Demographics



BOS 193 Units New London

Alliance For Living

Mental Health - Case Management - Supportive Housing - Scattered Site

Connecticut Dept of Mental Health and Addiction Services Program Quality Dashboard

Reporting Period: July 2017 - March 2018 (Data as of Jun 13, 2018)

Program Activity

Measure	Actual	1 Yr Ago	Variance %	
Unique Clients	10	8	25%	•
Admits	2	1	100%	•
Discharges	-	1	-100%	•
Service Hours	249	86	191%	•

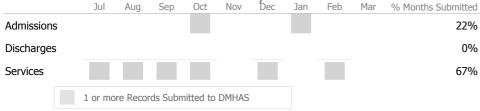
Recovery

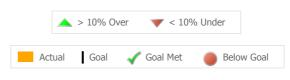
	National Recovery Measures (NOMS)	Actual % vs Goal %	Actual	Actual %	Goal %	State Avg	Actual vs Goal
√	Stable Living Situation		9	90%	85%	86%	5%
	Service Utilization						
		Actual % vs Goal %	Actual	Actual %	Goal %	State Avg	Actual vs Goal
	Clients Receiving Services		10	100%	90%	96%	10%

Data Submission Quality

Data Entry	Actual	State Avg
Valid NOMS Data	96%	98%
On-Time Periodic	Actual	State Avg
6 Month Updates	38%	85%

Data Submitted to DMHAS by Month





^{*} State Avg based on 74 Active Supportive Housing – Scattered Site Programs