Willimantic, CT

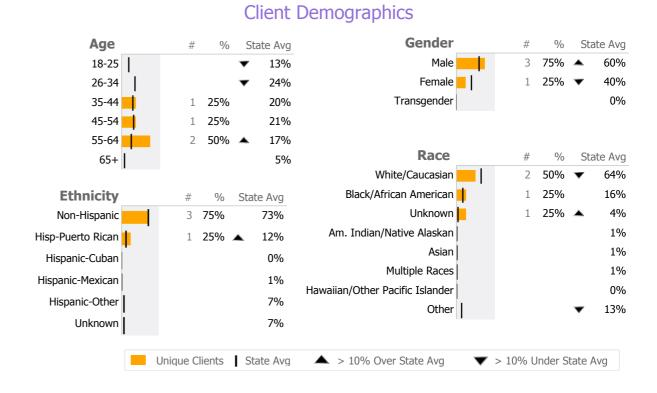
Reporting Period: July 2017 - March 2018 (Data as of Jun 13, 2018)

Provider Activity Monthly Trend 1 Yr Ago Variance % Measure Actual **Unique Clients** 4 4 0% Admits Discharges Service Hours 122 149 -18% ▼ > 10% Over 1 Yr Ago > 10% Under 1Yr Ago Clients by Level of Care Program Type Level of Care Type % **Mental Health**

4

100.0%

Case Management



Survey Data Not Available

Next Steps SupportiveHsg414551

ACCESS Agency

Mental Health - Case Management - Supportive Housing - Scattered Site

Connecticut Dept of Mental Health and Addiction Services Program Quality Dashboard

Reporting Period: July 2017 - March 2018 (Data as of Jun 13, 2018)

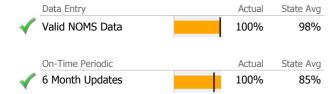
Program Activity

Measure	Actual	1 Yr Ago	Variance %
Unique Clients	4	4	0%
Admits	-	-	
Discharges	-	-	
Service Hours	122	149	-18% 🔻

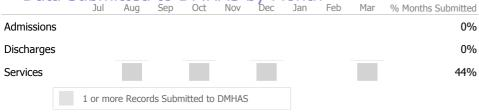
Recovery

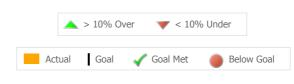
	National Recovery Measures (NOMS)	Actual % vs Goal %	Actual	Actual %	Goal %	State Avg	Actual vs Goal
1	Stable Living Situation		4	100%	85%	86%	15%
	Service Utilization						
		Actual % vs Goal %	Actual	Actual %	Goal %	State Avg	Actual vs Goal
1	Clients Receiving Services		4	100%	90%	96%	10%

Data Submission Quality



Data Submitted to DMHAS by Month





^{*} State Avg based on 74 Active Supportive Housing – Scattered Site Programs