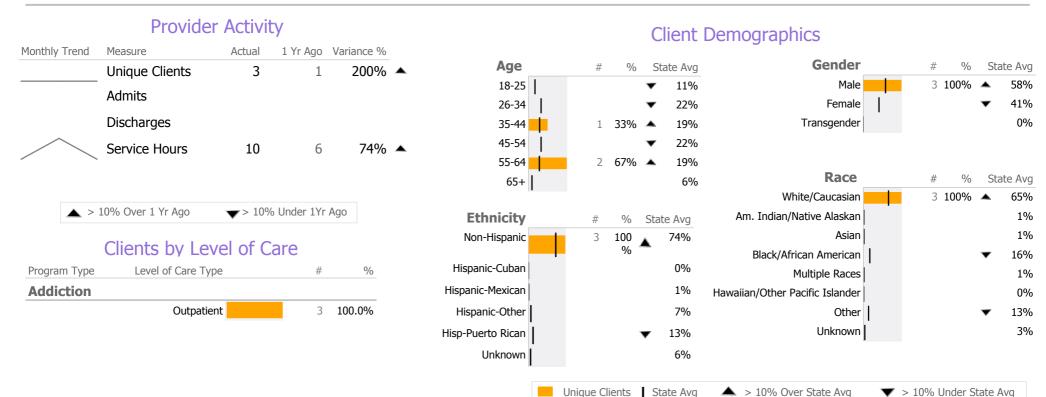
Positive DirectionsThe Center for Prev and Recov

Westport, CT

Connecticut Dept of Mental Health and Addiction Services Provider Quality Dashboard

Reporting Period: July 2017 - September 2017 (Data as of Dec 13, 2017)



Survey Data Not Available

420 Post Road SA OP 790200

Positive DirectionsThe Center for Prev and Recov Addiction - Outpatient - Standard Outpatient

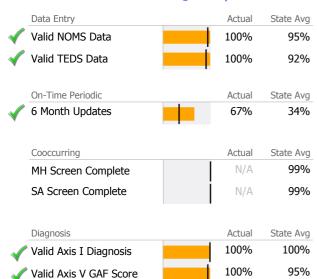
Connecticut Dept of Mental Health and Addiction Services Program Quality Dashboard

Reporting Period: July 2017 - September 2017 (Data as of Dec 13, 2017)

Program Activity

Measure	Actual	1 Yr Ago	Variance %	
Unique Clients	3	1	200%	•
Admits	-	-		
Discharges	-	-		
Service Hours	10	6	74%	•

Data Submission Quality

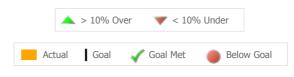


Data Submitted to DMHAS by Month

	Jui	Aug	Sep	% Months Submitted
Admissions				0%
Discharges				0%
Services				67%
	1 or mo	ore Reco	rds Subi	mitted to DMHAS

Discharge Outcomes

		Actual % vs Goal %	Actual	Actual %	Goal %	State Avg	Actual vs Goal	
	Treatment Completed Successfully		N/A	N/A	50%	55%	N/A	
	Recovery							
	National Recovery Measures (NOMS)	Actual % vs Goal %	Actual	Actual %	Goal %	State Avg	Actual vs Goal	
1	Not Arrested		3	100%	75%	82%	25%	_
√	Employed		2	67%	50%	39%	17%	_
√	Self Help		2	67%	60%	33%	7%	
√	Stable Living Situation		3	100%	95%	82%	5%	
	Abstinence/Reduced Drug Use		1	33%	55%	52%	-22%	_
	Improved/Maintained Axis V GAF Score	1	0	0%	75%	49%	-75%	_
	Service Utilization							
		Actual % vs Goal %	Actual	Actual %	Goal %	State Avg	Actual vs Goal	
\checkmark	Clients Receiving Services		3	100%	90%	60%	10%	
	Service Engagement							
	Outpatient	Actual % vs Goal %	Actual	Actual %	Goal %	State Avg	Actual vs Goal	
	2 or more Services within 30 days		0	0%	75%	74%	-75%	_



^{*} State Avg based on 113 Active Standard Outpatient Programs