Reporting Period: July 2017 - September 2017 (Data as of Dec 13, 2017)

Provider Activity

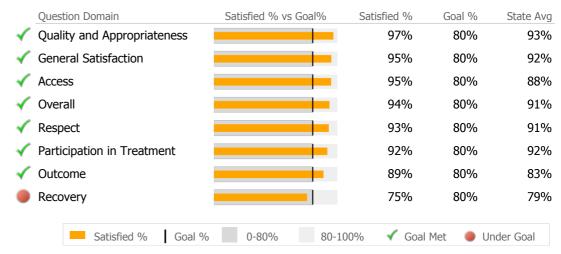




Clients by Level of Care

Program Type	Level of Care Type	#	%
Mental Healt	h		
	Social Rehabilitation	51	45.9%
	Community Support	34	30.6%
	Residential Services	16	14.4%
	Case Management	10	9.0%

Consumer Satisfaction Survey (Based on 62 FY17 Surveys)



Client Demographics

Age		#	%		State Avg	Gender	#	%	Sta	ite Avg
18-25				•	11%	Male	52	69%	•	58%
26-34		7	9%	•	22%	Female 📙 📗	23	31%		41%
35-44		10	13%		19%	Transgender				0%
45-54		15	20%		22%					
55-64		31	41%	4	19%					
65+	Ĺ	12	16%		6%	Race	#	%	Sta	ite Avg
'						White/Caucasian	65	87%	_	65%
Ethnicity		#	%	S	tate Avg	Black/African American	5	7%		16%
Non-Hispanic		71	95%	_	74%	Other	2	3%		13%
Hispanic-Other	1	2	3%		7%	Asian	1	1%		1%
Unknown	! 	2	3%		6%	Multiple Races	1	1%		1%
Hispanic-Cuban	l	_	270		0%	Unknown	1	1%		3%
·						Am. Indian/Native Alaskan				1%
Hispanic-Mexican					1%	Hawaiian/Other Pacific Islander				0%
Hisp-Puerto Rican				•	13%					
		Unique C	lients	ı	State Avg	▲ > 10% Over State Avg	> 10% L	Jnder S	tate A	vg

175 Milbank Ave.GrpRes 116-240

Pathways Inc.

Mental Health - Residential Services - Group Home

Connecticut Dept of Mental Health and Addiction Services Program Quality Dashboard

Reporting Period: July 2017 - September 2017 (Data as of Dec 13, 2017)

Program Activity

Measure	Actual	1 Yr Ago	Variance %
Unique Clients	8	8	0%
Admits	-	-	
Discharges	-	-	
Bed Days	736	736	0%

Data Submission Quality

Data Entry	Actua	al State Avg
Valid NOMS Data	N//	99%
On-Time Periodic	Actua	al State Avg
6 Month Updates	09	6 82%
,		
Cooccurring	Actua	al State Avg
MH Screen Complete	N/A	90%
SA Screen Complete	N/A	90%
	•	
Diagnosis	Actua	al State Avg
Valid Axis I Diagnosis	100%	6 100%
✓ Valid Axis V GAF Score	100%	6 99%

Data Submitted to DMHAS by Month

	Jul	Aug	Sep	% Months Submitted			
Admissions				0%			
Discharges				0%			
1 or more Records Submitted to DMHAS							

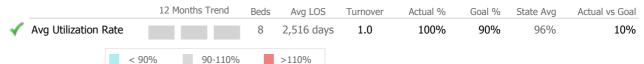
Discharge Outcomes

	Actual % vs Goal %	Actual	Actual %	Goal %	State Avg	Actual vs Goal
Treatment Completed Successfully		N/A	N/A	80%	90%	N/A
	Actual % vs Goal %	Actual	Actual %	Goal %	State Avg	Actual vs Goal
No Re-admit within 30 Days of Discharge		N/A	N/A	85%	100%	N/A
	Actual % vs Goal %	Actual	Actual %	Goal %	State Avg	Actual vs Goal
Follow-up within 30 Days of Discharge		N/A	N/A	90%	84%	N/A

Recovery



Bed Utilization





^{*} State Avg based on 24 Active Group Home Programs

258 Davis Ave.SupRes 116-250

Pathways Inc.

Mental Health - Residential Services - Supervised Apartments

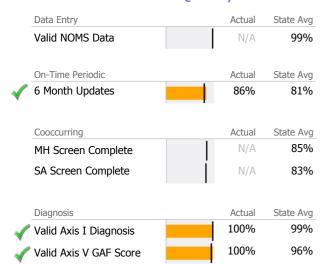
Connecticut Dept of Mental Health and Addiction Services Program Quality Dashboard

Reporting Period: July 2017 - September 2017 (Data as of Dec 13, 2017)

Program Activity

Measure	Actual	1 Yr Ago	Variance %	
Unique Clients	8	9	-11%	•
Admits	-	1	-100%	•
Discharges	-	1	-100%	•
Bed Days	736	728	1%	

Data Submission Quality



Data Submitted to DMHAS by Month

		Jul	Aug	Sep	% Months Submitted			
Admissions	;				0%			
Discharges					0%			
		1 or mo	1 or more Records Submitted to DMHAS					

Discharge Outcomes

		Actual % vs Goal %	Actual	Actual %	Goal %	State Avg	Actual vs Goal	
	Treatment Completed Successfully		N/A	N/A	60%	77%	N/A	
		Actual % vs Goal %	Actual	Actual %	Goal %	State Avg	Actual vs Goal	
	Follow-up within 30 Days of Discharge		N/A	N/A	90%	80%	N/A	
	Recovery							
	National Recovery Measures (NOMS)	Actual % vs Goal %	Actual	Actual %	Goal %	State Avg	Actual vs Goal	
\checkmark	Social Support		8	100%	60%	85%	40%	_
√	Stable Living Situation		8	100%	95%	98%	5%	
	Employed		0	0%	25%	6%	-25%	_
	Improved/Maintained Axis V GAF Score		4	57%	95%	66%	-38%	V
	Bed Utilization							
	12 Months Trend	Beds Avg LOS	Turnover	Actual %	Goal %	State Avg	Actual vs Goal	
√	Avg Utilization Rate	8 763 days	1.0	100%	90%	95%	10%	
	< 90% 90-110%	>110%						



^{*} State Avg based on 70 Active Supervised Apartments Programs

8 Sinawoy Road SR Clbhse 116-280

Pathways Inc.

Mental Health - Social Rehabilitation - Social Rehabilitation

Connecticut Dept of Mental Health and Addiction Services Program Quality Dashboard

Reporting Period: July 2017 - September 2017 (Data as of Dec 13, 2017)

Program Activity

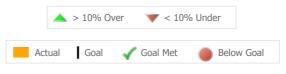
Measure	Actual	1 Yr Ago	Variance %	
Unique Clients	51	46	11%	•
Admits	-	2	-100%	•
Discharges	-	-		
Service Hours	-	-		
Social Rehab/PHP/IOP Days	1,955	1,948	0%	

Service Utilization



Data Submitted to DMHAS by Month

	Ju	l Aug	Sep	% Months Submitted				
Admissions	3			0%				
Discharges				0%				
Services				100%				
	1 or more Records Submitted to DMHAS							



^{*} State Avg based on 36 Active Social Rehabilitation Programs

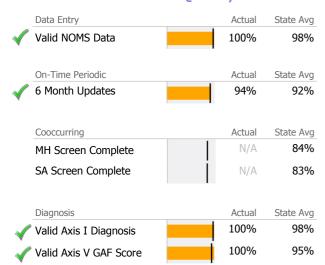
Pathways Inc.

Mental Health - Community Support - CSP

Program Activity

Measure	Actual	1 Yr Ago	Variance %	
Unique Clients	34	33	3%	
Admits	-	4	-100% 🔻	
Discharges	2	1	100% 🔺	
Service Hours	619	841	-26% ▼	

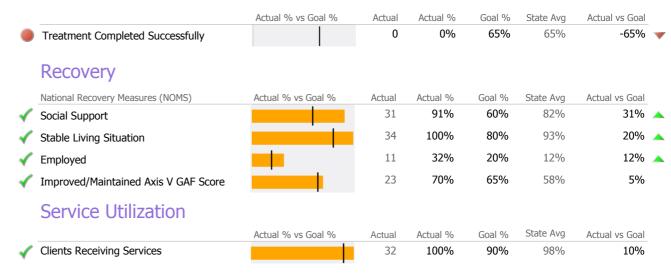
Data Submission Quality

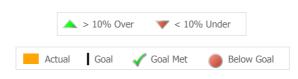


Data Submitted to DMHAS by Month

		Jul	Aug	Sep	% Months Submitted
Admissions					0%
Discharges					67%
Services					100%
	1	or mor	e Recor	ds Subn	nitted to DMHAS

Discharge Outcomes





^{*} State Avg based on 48 Active CSP Programs

Suppv Housing PILOTS 116-551

Pathways Inc.

Mental Health - Case Management - Supportive Housing - Scattered Site

Connecticut Dept of Mental Health and Addiction Services
Program Quality Dashboard

Reporting Period: July 2017 - September 2017 (Data as of Dec 13, 2017)

Program Activity

Measure	Actual	1 Yr Ago	Variance %	
Unique Clients	10	10	0%	
Admits	-	-		
Discharges	-	-		
Service Hours	384	431	-11%	

Recovery

National Recovery Measures (NOMS)	Actual % vs Goal %	Actual	Actual %	Goal %	State Avg	Actual vs Goal
Stable Living Situation		10	100%	85%	87%	15%
Service Utilization						
	Actual % vs Goal %	Actual	Actual %	Goal %	State Avg	Actual vs Goal
Clients Receiving Services		10	100%	90%	92%	10%

Data Submission Quality

Data Entry	Actual	State Avg
√ Valid NOMS Data	100%	99%
On-Time Periodic	Actual	State Avg
6 Month Updates	100%	86%

Data Submitted to DMHAS by Month

		Jul	Aug	Sep	% Months Submitted
Admissions					0%
Discharges					0%
Services					100%
1 or more Records Submitted to DMHAS					



^{*} State Avg based on 69 Active Supportive Housing – Scattered Site Programs