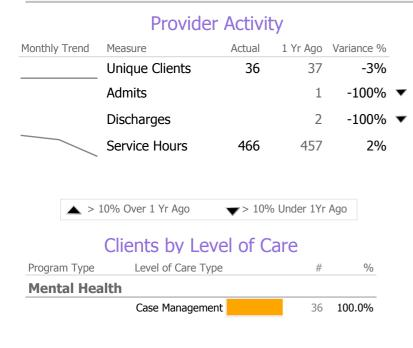
New London Homeless Hospitality Center New London, CT

Reporting Period: July 2017 - September 2017 (Data as of Dec 13, 2017)





Client Demographics

Age

18-25 26-34

35-44

55-64

65+

Ethnicity

Non-Hispanic

Unknown

Hisp-Puerto Rican

Hispanic-Cuban Hispanic-Mexican Hispanic-Other

45-54

	#	%	St	tate Avg	Gender		#	%	Sta	ate Avg
1			\mathbf{v}	11%	Male		25	69%	۸	58%
i I	5	14%		22%	Female		11	31%		41%
L.	3	8%	\mathbf{v}	19%	Transgender					0%
i.	18	50%		22%						
É.	10	28%		19%						
Ĺ				6%	Race		#	%	Sta	ate Avg
•					White/Caucasian		30	83%		65%
	#	%	Sta	te Avg	Black/African American		3	8%		16%
	31	86%		74%	Other		2	6%		13%
<u>ا</u>	4	11%		13%	Multiple Races		1	3%		1%
1	1	3%		6%	Am. Indian/Native Alaskan					1%
	1	570		0%	Asian					1%
					Hawaiian/Other Pacific Islander					0%
				1%	Unknown	Í				3%
				7%						
	Unique C	lients	St	ate Avg	▲ > 10% Over State Avg	$\mathbf{\nabla}$	> 10% U	Inder S	tate A	Avg

BOS 193 Units New London

New London Homeless Hospitality Center Mental Health - Case Management - Supportive Housing – Scattered Site Connecticut Dept of Mental Health and Addiction Services

Reporting Period: July 2017 - September 2017 (Data as of Dec 13, 2017)

Program Quality Dashboard

Program Activity

Measure	Actual	1 Yr Ago	Variance %
Unique Clients	10	10	0%
Admits	-	-	
Discharges	-	1	-100% 🔻
Service Hours	174	132	32% 🔺

Data Submission Quality

	Data Entry		Actual	State Avg
\checkmark	Valid NOMS Data		100%	99%
	On-Time Periodic		Actual	State Avg
\checkmark	6 Month Updates		100%	86%
*				

Data Submitted to DMHAS by Month

		Jui	Aug	Sep	% Months Submitted				
Admission	5				0%				
Discharges	;				0%				
Services					100%				
	1 or more Records Submitted to DMHAS								

Recovery

	National Recovery Measures (NOMS)	Actual % vs Goal %	Actual	Actual %	Goal %	State Avg	Actual vs Goal	
\checkmark	Stable Living Situation		10	100%	85%	87%	15%	
	Service Utilization							
		Actual % vs Goal %	Actual	Actual %	Goal %	State Avg	Actual vs Goal	
\checkmark	Clients Receiving Services		10	100%	90%	92%	10%	

▲ > 10% Over ▼ < 10% Under</td> Actual Goal ✓ Goal Met ● Below Goal

* State Avg based on 69 Active Supportive Housing – Scattered Site Programs

FUSE - 19 Jay St

New London Homeless Hospitality Center

Mental Health - Case Management - Supportive Housing – Scattered Site

Connecticut Dept of Mental Health and Addiction Services

Program Quality Dashboard

Reporting Period: July 2017 - September 2017 (Data as of Dec 13, 2017)

Program Activity

Measure	Actual	1 Yr Ago	Variance %	
Unique Clients	11	13	-15%	▼
Admits	-	1	-100%	•
Discharges	-	-		
Service Hours	70	136	-49%	•

Recovery

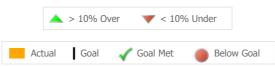
	/							
	National Recovery Measures (NOMS)	Actual % vs Goal %	Actual	Actual %	Goal %	State Avg	Actual vs Goal	
\checkmark	Stable Living Situation		11	100%	85%	87%	15%	
	Service Utilization							
		Actual % vs Goal %	Actual	Actual %	Goal %	State Avg	Actual vs Goal	
	Clients Receiving Services		9	82%	90%	92%	-8%	

Data Submission Quality



Data Submitted to DMHAS by Month

	0%
	0%
	100%
	or more Records Subm



* State Avg based on 69 Active Supportive Housing – Scattered Site Programs

Social Innovation Fund

New London Homeless Hospitality Center

Mental Health - Case Management - Supportive Housing – Scattered Site

Connecticut Dept of Mental Health and Addiction Services

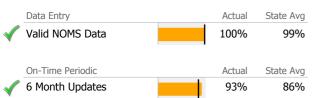
Program Quality Dashboard

Reporting Period: July 2017 - September 2017 (Data as of Dec 13, 2017)

Program Activity

Measure	Actual	1 Yr Ago	Variance %
Unique Clients	15	14	7%
Admits	-	-	
Discharges	-	1	-100% 🔻
Service Hours	222	190	17% 🔺

Data Submission Quality

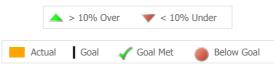


Data Submitted to DMHAS by Month

	00/
	0%
	0%
	100%

Recovery

	· · · · · · · · · · · · · · · · · · ·						
	National Recovery Measures (NOMS)	Actual % vs Goal %	Actual	Actual %	Goal %	State Avg	Actual vs Goal
\checkmark	Stable Living Situation		14	93%	85%	87%	8%
	Service Utilization						
		Actual % vs Goal %	Actual	Actual %	Goal %	State Avg	Actual vs Goal
	Clients Receiving Services		13	87%	90%	92%	-3%



* State Avg based on 69 Active Supportive Housing – Scattered Site Programs