Reporting Period: July 2017 - September 2017 (Data as of Dec 13, 2017)

Provider Activity





Clients by Level of Care

Program Type Level of Care Type			#	%
Mental Health				
	Other		83	40.7%
	Housing Services		74	36.3%
	Case Management		28	13.7%
	Residential Services		19	9.3%

Consumer Satisfaction Survey (Based on 40 FY17 Surveys)



Client Demographics

Age	#	%	State Avg	Gender	#	%	State Avg	
18-25	76	38%	11%	Female	100	50%	41%	
26-34	20	10%	▼ 22%	Male	100	50%	58%	
35-44	26	13%	19%	Transgender			0%	
45-54	36	18%	22%					
55-64	30	15%	19%					
65+	13	6%	6%	Race	#	%	State Avg	
				Black/African American	96	48%	1 6%	
Ethnicity	#	%	State Avg	White/Caucasian 📙 📗	59	29%	▼ 65%	
Non-Hispanic	138	69%	74%	Other 📙	38	19%	13%	
Hisp-Puerto Rican	47	23%	13%	Unknown	5	2%	3%	
Hispanic-Other	10	5%	7%	Asian	2	1%	1%	
Unknown	6	3%	6%	Am. Indian/Native Alaskan	1	0%	1%	
•	· ·	370		Multiple Races			1%	
Hispanic-Cuban			0%	Hawaiian/Other Pacific Islander			0%	
Hispanic-Mexican			1%	,				
Unique Clients								

Housing Coordination 616266

My Sisters' Place

Mental Health - Housing Services - Housing Coordination

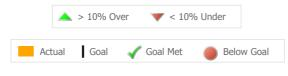
Connecticut Dept of Mental Health and Addiction Services Program Quality Dashboard

Reporting Period: July 2017 - September 2017 (Data as of Dec 13, 2017)

Program Activity

Measure	Actual	1 Yr Ago	Variance %
Unique Clients	74	74	0%
Admits	-	-	
Discharges	-	-	

	Jul	Aug	Sep	% Months Submitted	
Admissions				0%	
Discharges				0%	
1 or more Records Submitted to DMHAS					



^{*} State Avg based on 6 Active Housing Coordination Programs

Mary Seymour Place 616290

My Sisters' Place

Mental Health - Case Management - Supportive Housing - Development

Connecticut Dept of Mental Health and Addiction Services Program Quality Dashboard

Reporting Period: July 2017 - September 2017 (Data as of Dec 13, 2017)

Program Activity

Measure	Actual	1 Yr Ago	Variance %
Unique Clients	17	17	0%
Admits	1	-	
Discharges	-	-	
Service Hours	248	316	-21% ▼

Recovery

\checkmark	Clients Receiving Services		16	94%	90%	89%	4%
		Actual % vs Goal %	Actual	Actual %	Goal %	State Avg	Actual vs Goal
	Service Utilization						
1	Stable Living Situation		16	94%	85%	89%	9%
	National Recovery Measures (NOMS)	Actual % vs Goal %	Actual	Actual %	Goal %	State Avg	Actual vs Goal

Data Submission Quality

Data Entry	Actual	State Avg
Valid NOMS Data	N/A	99%
On-Time Periodic	Actual	State Avg
√ 6 Month Updates	100%	79%

	Jul	Aug	Sep	% Months Submitted
Admissions				33%
Discharges				0%
Services				100%
	1 or mo	ore Recor	ds Subr	mitted to DMHAS



^{*} State Avg based on 53 Active Supportive Housing – Development Programs

Mental Health - Residential Services - Residential Support

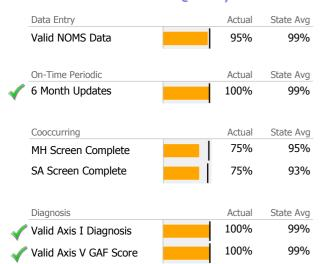
Connecticut Dept of Mental Health and Addiction Services Program Quality Dashboard

Reporting Period: July 2017 - September 2017 (Data as of Dec 13, 2017)

Program Activity

Measure	Actual	1 Yr Ago	Variance %
Unique Clients	19	19	0%
Admits	4	-	
Discharges	-	1	-100% 🔻
Service Hours	403	468	-14% 🔻

Data Submission Quality



Data Submitted to DMHAS by Month

	Jul	Aug	Sep	% Months Submitted		
Admissions				100%		
Discharges				0%		
Services				100%		
1 or more Records Submitted to DMHAS						

Discharge Outcomes

		Actual % vs Goal %	Actual	Actual %	Goal %	State Avg	Actual vs Goal	
	Treatment Completed Successfully		N/A	N/A	50%	84%	N/A	
	Recovery							
	National Recovery Measures (NOMS)	Actual % vs Goal %	Actual	Actual %	Goal %	State Avg	Actual vs Goal	
√	Social Support		15	79%	60%	91%	19%	_
«	Stable Living Situation		18	95%	85%	96%	10%	
«	Improved/Maintained Axis V GAF Score	·	15	100%	95%	82%	5%	
	Employed	<u> </u>	0	0%	25%	11%	-25%	_
	Service Utilization							
		Actual % vs Goal %	Actual	Actual %	Goal %	State Avg	Actual vs Goal	
	Clients Receiving Services		17	89%	90%	98%	-1%	



^{*} State Avg based on 38 Active Residential Support Programs

Shelter Project Outreach616294

My Sisters' Place

Mental Health - Case Management - Outreach & Engagement

Connecticut Dept of Mental Health and Addiction Services
Program Quality Dashboard

Reporting Period: July 2017 - September 2017 (Data as of Dec 13, 2017)

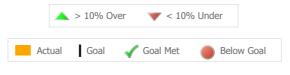
Program Activity

Measure	Actual	1 Yr Ago	Variance %	
Unique Clients	1	43	-98%	\blacksquare
Admits	-	15	-100%	•
Discharges	1	20	-95%	•
Service Hours	-	214	-100%	\blacksquare

Service Engagement

Homeless Outreach	Actual % vs Goal %	Actual	Actual %	Goal %	State Avg	Actual vs Goal	
at least 1 Service within 180 days		0	0%	50%	92%	-50%	V

		Jul	Aug	Sep	% Months Submitted
Admission	S				0%
Discharge				33%	
Services					0%
		1 or mo	re Recor	ds Subr	nitted to DMHAS



^{*} State Avg based on 39 Active Outreach & Engagement Programs

Sue Ann Shay Place

My Sisters' Place

Mental Health - Case Management - Supportive Housing - Development

Connecticut Dept of Mental Health and Addiction Services Program Quality Dashboard

Reporting Period: July 2017 - September 2017 (Data as of Dec 13, 2017)

Program Activity

Measure	Actual	1 Yr Ago	Variance %
Unique Clients	10	12	-17% 🔻
Admits	-	-	
Discharges	-	-	
Service Hours	84	123	-32% ▼

Recovery

	National Recovery Measures (NOMS)	Actual % vs Goal %	Actual	Actual %	Goal %	State Avg	Actual vs Goal
\checkmark	Stable Living Situation		10	100%	85%	89%	15% 🔺
	Service Utilization						
		Actual % vs Goal %	Actual	Actual %	Goal %	State Avg	Actual vs Goal
1	Clients Receiving Services		10	100%	90%	89%	10%

Data Submission Quality

Data Entry	Actual	State Avg
Valid NOMS Data	N/A	99%
On-Time Periodic	Actual	State Avg
6 Month Updates	100%	79%

	Jui	Aug	Sep	% Months Submitted
Admissions				0%
Discharges				0%
Services				100%
	1 or mo	re Recor	rds Subr	mitted to DMHAS



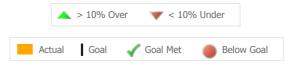
^{*} State Avg based on 53 Active Supportive Housing – Development Programs

Reporting Period: July 2017 - September 2017 (Data as of Dec 13, 2017)

Program Activity

Measure	Actual	1 Yr Ago	Variance %	
Unique Clients	83	79	5%	
Admits	-	5	-100%	•
Discharges	-	-		
Service Hours	_	_		

		Jul	Aug	Sep	% Months Submitted
Admission	S				0%
Discharge				0%	
Services					0%
		1 or mo	re Recor	ds Subr	nitted to DMHAS



^{*} State Avg based on 3 Active Fiduciary Programs