Connecticut Dept of Mental Health and Addiction Services Provider Quality Dashboard

Reporting Period: July 2017 - September 2017 (Data as of Dec 13, 2017)

Provider Activity





Clients by Level of Care

Program Type	Level of Care Type	#	%
Mental Heal	th		
	Case Management	117	53.7%
	Residential Services	13	6.0%
	Crisis Services	12	5.5%
Addiction			
	Case Management	50	22.9%
	Residential Services	26	11.9%

Consumer Satisfaction Survey (Based on 142 FY17 Surveys)



Client Demographics

Age	#	%	State Avg	Gender	#	%	State Avg
18-25	10	5%	11%	Male	123	57%	58%
26-34	27	12%	22%	Female	94	43%	41%
35-44	48	22%	19%	Transgender			0%
45-54	61	28%	22%				
55-64	60	28%	19%				
65+	11	5%	6%	Race	#	%	State Avg
				Black/African American	119	55%	16%
Ethnicity	#	%	State Avg	White/Caucasian 📙 📗	68	31%	▼ 65%
Non-Hispanic	168	77%	74%	Other I	26	12%	13%
Hisp-Puerto Rican	35	16%	13%	Unknown	2	1%	3%
Hispanic-Other	14	6%	7%	Asian	1	0%	1%
Hispanic-Cuban			0%	Hawaiian/Other Pacific Islander	1	0%	0%
·				Am. Indian/Native Alaskan			1%
Hispanic-Mexican			1%	Multiple Races			1%
Unknown			6%				
	Unique C	Clients	State Avg	▲ > 10% Over State Avg	▼ > 10% U	Jnder S	tate Avg

BOS 193 Units Middletown

Mercy Housing and Shelter Corporation

Mental Health - Case Management - Supportive Housing - Scattered Site

Connecticut Dept of Mental Health and Addiction Services Program Quality Dashboard

Reporting Period: July 2017 - September 2017 (Data as of Dec 13, 2017)

Program Activity

Measure	Actual	1 Yr Ago	Variance %	
Unique Clients	14	15	-7%	
Admits	-	-		
Discharges	-	1	-100%	•
Service Hours	104	187	-44%	_

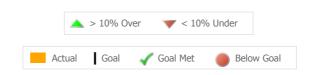
Recovery

	Clients Receiving Services		14	100%	90%	92%	10%
		Actual % vs Goal %	Actual	Actual %	Goal %	State Avg	Actual vs Goal
	Service Utilization						
\	Stable Living Situation		14	100%	85%	87%	15%
	National Recovery Measures (NOMS)	Actual % vs Goal %	Actual	Actual %	Goal %	State Avg	Actual vs Goal

Data Submission Quality

Data Entry	Actual	State Avg
√ Valid NOMS Data	100%	99%
On-Time Periodic	Actual	State Avg
6 Month Updates	93%	86%

		Jul	Aug	Sep	% Months Submitted			
Admissions					0%			
Discharges					0%			
Services					100%			
	1 or more Records Submitted to DMHAS							



^{*} State Avg based on 69 Active Supportive Housing – Scattered Site Programs

Community Respite 615201

Mercy Housing and Shelter Corporation

Mental Health - Crisis Services - Respite Bed

Connecticut Dept of Mental Health and Addiction Services Program Quality Dashboard

Reporting Period: July 2017 - September 2017 (Data as of Dec 13, 2017)

Program Activity

Measure	Actual	1 Yr Ago	Variance %	
Unique Clients	12	10	20%	•
Admits	8	5	60%	•
Discharges	8	7	14%	•
Bed Days	430	330	30%	•

Data Submitted to DMHAS by Month

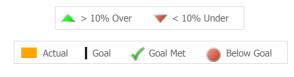


Discharge Outcomes



Bed Utilization





^{*} State Avg based on 10 Active Respite Bed Programs

Hartford Supportive Housing 9 203

Mercy Housing and Shelter Corporation

Mental Health - Case Management - Supportive Housing - Scattered Site

Connecticut Dept of Mental Health and Addiction Services Program Quality Dashboard

Reporting Period: July 2017 - September 2017 (Data as of Dec 13, 2017)

Program Activity

Measure	Actual	1 Yr Ago	Variance %
Unique Clients	10	10	0%
Admits	-	-	
Discharges	-	-	
Service Hours	74	135	-45% ▼

Recovery

Clients Receiving Services		10	100%	90%	92%	10%
	Actual % vs Goal %	Actual	Actual %	Goal %	State Avg	Actual vs Goal
Service Utilization						
Stable Living Situation		10	100%	85%	87%	15%
National Recovery Measures (NOMS)	Actual % vs Goal %	Actual	Actual %	Goal %	State Avg	Actual vs Goal

Data Submission Quality

Data Entry	Actual	State Avg
√ Valid NOMS Data	100%	99%
On-Time Periodic	Actual	State Avg
6 Month Updates	100%	86%

		Jul	Aug	Sep	% Months Submitted			
Admission	5				0%			
Discharges	6				0%			
Services					100%			
		1 or more Records Submitted to DMHAS						



^{*} State Avg based on 69 Active Supportive Housing – Scattered Site Programs

Homeless Outreach 615294

Mercy Housing and Shelter Corporation

Mental Health - Case Management - Outreach & Engagement

Connecticut Dept of Mental Health and Addiction Services Program Quality Dashboard

Reporting Period: July 2017 - September 2017 (Data as of Dec 13, 2017)

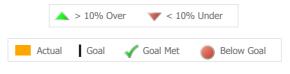
Program Activity

Measure	Actual	1 Yr Ago	Variance %	
Unique Clients	34	38	-11%	•
Admits	9	15	-40%	•
Discharges	9	14	-36%	•
Service Hours	99	110	-10%	

Service Engagement

	Homeless Outreach	Actual % vs Goal	%	Actual	Actual %	Goal %	State Avg	Actual vs Goal	
\checkmark	at least 1 Service within 180 days			8	89%	50%	92%	39%	_

		Jul	Aug	Sep	% Months Submitted			
Admissions	6				100%			
Discharges	;				100%			
Services					67%			
	1 or more Records Submitted to DMHAS							



^{*} State Avg based on 39 Active Outreach & Engagement Programs

Mercy House 903832

Mercy Housing and Shelter Corporation

Addiction - Residential Services - AIDS Residential

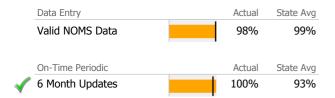
Connecticut Dept of Mental Health and Addiction Services Program Quality Dashboard

Reporting Period: July 2017 - September 2017 (Data as of Dec 13, 2017)

Program Activity

Measure	Actual	1 Yr Ago	Variance %
Unique Clients	12	11	9%
Admits	3	3	0%
Discharges	4	2	100% 🔺
Bed Davs	708	773	-8%

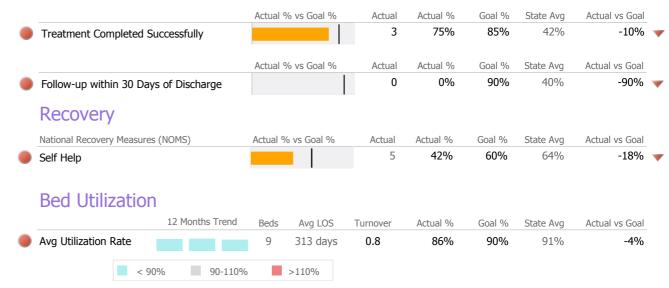
Data Submission Quality

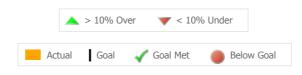


Data Submitted to DMHAS by Month



Discharge Outcomes





^{*} State Avg based on 3 Active AIDS Residential Programs

Middletown Supportive Housing DOH 10

Mercy Housing and Shelter Corporation

Mental Health - Case Management - Supportive Housing - Scattered Site

Connecticut Dept of Mental Health and Addiction Services Program Quality Dashboard

Reporting Period: July 2017 - September 2017 (Data as of Dec 13, 2017)

Program Activity

Measure	Actual	1 Yr Ago	Variance %	
Unique Clients	8	10	-20%	\blacksquare
Admits	-	1	-100%	•
Discharges	-	-		
Service Hours	79	102	-22%	•

Recovery

Clients Receiving Services		0	100%	90%	92%	10%
	Actual % vs Goal %	Actual	Actual %	Goal %	State Avg	Actual vs Goal
Service Utilization						
Stable Living Situation		8	100%	85%	87%	15%
National Recovery Measures (NOMS)	Actual % vs Goal %	Actual	Actual %	Goal %	State Avg	Actual vs Goal

Data Submission Quality

Data Entry	Actual	State Avg
√ Valid NOMS Data	100%	99%
On-Time Periodic	Actual	State Avg
6 Month Updates	88%	86%

	Jul	Aug	Sep	% Months Submitted					
Admissions				0%					
Discharges				0%					
Services				100%					
	1 or mo	1 or more Records Submitted to DMHAS							



^{*} State Avg based on 69 Active Supportive Housing – Scattered Site Programs

Middletown Supportive Housing HUD 22

Mercy Housing and Shelter Corporation

Mental Health - Case Management - Supportive Housing - Scattered Site

Connecticut Dept of Mental Health and Addiction Services Program Quality Dashboard

Reporting Period: July 2017 - September 2017 (Data as of Dec 13, 2017)

Program Activity

Measure	Actual	1 Yr Ago	Variance %	
Unique Clients	23	22	5%	
Admits	-	1	-100%	•
Discharges	-	-		
Service Hours	273	277	-1%	

Recovery

	National Recovery Measures (NOMS)	Actual % vs Goal %	Actual	Actual %	Goal %	State Avg	Actual vs Goal	
1	Stable Living Situation		23	100%	85%	87%	15%	4
	Service Utilization							
		Actual % vs Goal %	Actual	Actual %	Goal %	State Avg	Actual vs Goal	
	Clients Receiving Services		23	100%	90%	92%	10%	

Data Submission Quality

Data Entry	Act	tual State Avg
√ Valid NOMS Data	100)% 99%
On-Time Periodic	Act	tual State Avg
√ 6 Month Updates	91	1% 86%

		Jul	Aug	Sep	% Months Submitted				
Admissions					0%				
Discharges					0%				
Services					100%				
	1	1 or more Records Submitted to DMHAS							



^{*} State Avg based on 69 Active Supportive Housing – Scattered Site Programs

Next Step Supportive Hsg615551

Mercy Housing and Shelter Corporation

Mental Health - Case Management - Supportive Housing - Scattered Site

Connecticut Dept of Mental Health and Addiction Services Program Quality Dashboard

Reporting Period: July 2017 - September 2017 (Data as of Dec 13, 2017)

Program Activity

Measure	Actual	1 Yr Ago	Variance %	
Unique Clients	19	20	-5%	
Admits	-	-		
Discharges	2	-		
Service Hours	137	250	-45%	,

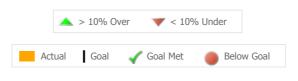
Recovery

5		Actual % vs Goal %	Actual	Actual %	Goal %	State Avg	Actual vs Goal
S							
	Service Utilization						
∕ S	Stable Living Situation		19	100%	85%	87%	15%
N	National Recovery Measures (NOMS)	Actual % vs Goal %	Actual	Actual %	Goal %	State Avg	Actual vs Goal

Data Submission Quality

	Data Entry	Actual	State Avg
1	Valid NOMS Data	100%	99%
	On-Time Periodic	Actual	State Avg
	6 Month Updates	71%	86%

	Jul	Aug	Sep	% Months Submitted
Admissions				0%
Discharges				33%
Services				100%
	1 or mo	re Recor	ds Subr	nitted to DMHAS



^{*} State Avg based on 69 Active Supportive Housing – Scattered Site Programs

Next Step Supportive Hsg615553

Mercy Housing and Shelter Corporation

Mental Health - Case Management - Supportive Housing - Scattered Site

Connecticut Dept of Mental Health and Addiction Services Program Quality Dashboard

Reporting Period: July 2017 - September 2017 (Data as of Dec 13, 2017)

Program Activity

Measure	Actual	1 Yr Ago	Variance %
Unique Clients	9	9	0%
Admits	-	-	
Discharges	-	-	
Service Hours	84	91	-8%

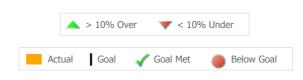
Recovery

Clients Receiving Services		9	100%	90%	92%	10%
	Actual % vs Goal %	Actual	Actual %	Goal %	State Avg	Actual vs Goal
Service Utilization						
Stable Living Situation		9	100%	85%	87%	15%
National Recovery Measures (NOMS)	Actual % vs Goal %	Actual	Actual %	Goal %	State Avg	Actual vs Goal

Data Submission Quality

Data Entry	Actual	State Avg
Valid NOMS Data	100%	99%
On-Time Periodic	Actual	State Avg
6 Month Updates	89%	86%

		Jul	Aug	Sep	% Months Submitted	
Admission	5				0%	
Discharges	6				0%	
Services					100%	
		1 or more Records Submitted to DMHAS				



^{*} State Avg based on 69 Active Supportive Housing – Scattered Site Programs

Recovery House 903737

Mercy Housing and Shelter Corporation Addiction - Residential Services - Recovery House Connecticut Dept of Mental Health and Addiction Services Program Quality Dashboard

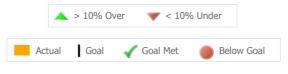
Reporting Period: July 2017 - September 2017 (Data as of Dec 13, 2017)

Program Activity

Measure	Actual	1 Yr Ago	Variance %	
Unique Clients	14	12	17%	•
Admits	6	6	0%	
Discharges	6	5	20%	•
Bed Days	673	463	45%	•

Data Submitted to DMHAS by Month Submitted Sep Month Months Submitted





^{*} State Avg based on 13 Active Recovery House Programs

Shelter 903450

Mercy Housing and Shelter Corporation Addiction - Residential Services - Shelter Connecticut Dept of Mental Health and Addiction Services Program Quality Dashboard

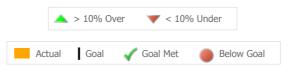
Reporting Period: July 2017 - September 2017 (Data as of Dec 13, 2017)

Program Activity

Measure	Actual	1 Yr Ago	Variance %
Unique Clients	0		
Admits	-	-	
Discharges	-	-	

Data Submitted to DMHAS by Month Submitted Month Submitted





^{*} State Avg based on 7 Active Shelter Programs

Supportive Housing CM 903200

Mercy Housing and Shelter Corporation

Addiction - Case Management - Supportive Housing - Scattered Site

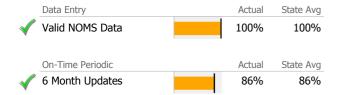
Connecticut Dept of Mental Health and Addiction Services Program Quality Dashboard

Reporting Period: July 2017 - September 2017 (Data as of Dec 13, 2017)

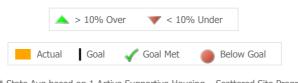
Program Activity

Measure	Actual	1 Yr Ago	Variance %	
Unique Clients	50	53	-6%	
Admits	-	2	-100%	•
Discharges	1	1	0%	
Service Hours	415	477	-13%	•

Data Submission Quality







^{*} State Avg based on 1 Active Supportive Housing – Scattered Site Programs

The Residence 615250

Mercy Housing and Shelter Corporation

Mental Health - Residential Services - Supervised Apartments

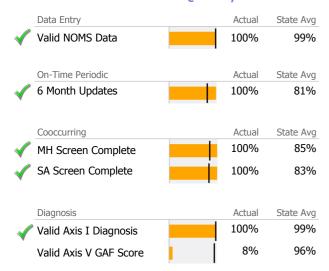
Connecticut Dept of Mental Health and Addiction Services Program Quality Dashboard

Reporting Period: July 2017 - September 2017 (Data as of Dec 13, 2017)

Program Activity

Measure	Actual	1 Yr Ago	Variance %	
Unique Clients	13	14	-7%	
Admits	3	1	200%	•
Discharges	1	2	-50%	•
Bed Days	1,087	1,109	-2%	

Data Submission Quality



Data Submitted to DMHAS by Month



Discharge Outcomes





^{*} State Avg based on 70 Active Supervised Apartments Programs